

LJMU Research Online

Eftekhari, E, La Barbera, F, Vazdekis, A, Allende Prieto, C and Knowles, AT Strong CO absorption features in massive ETGs http://researchonline.ljmu.ac.uk/id/eprint/22914/

Article

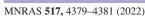
Citation (please note it is advisable to refer to the publisher's version if you intend to cite from this work)

Eftekhari, E, La Barbera, F, Vazdekis, A, Allende Prieto, C and Knowles, AT (2022) Strong CO absorption features in massive ETGs. Monthly Notices of the Royal Astronomical Society, 512 (1). pp. 378-400. ISSN 0035-8711

LJMU has developed LJMU Research Online for users to access the research output of the University more effectively. Copyright © and Moral Rights for the papers on this site are retained by the individual authors and/or other copyright owners. Users may download and/or print one copy of any article(s) in LJMU Research Online to facilitate their private study or for non-commercial research. You may not engage in further distribution of the material or use it for any profit-making activities or any commercial gain.

The version presented here may differ from the published version or from the version of the record. Please see the repository URL above for details on accessing the published version and note that access may require a subscription.

For more information please contact researchonline@ljmu.ac.uk



Correction to: Strong CO absorption features in massive ETGs

Elham Eftekhari ¹⁰, ^{1,2}★ Francesco La Barbera ¹⁰, ³ Alexandre Vazdekis ¹⁰, ^{1,2} Carlos Allende Prieto ^{10,2} and Adam Thomas Knowles ^{10,4}

Key words: errata, addenda – galaxies: stellar content – infrared: galaxies.

This is a correction to the paper 'Strong CO absorption features in massive ETGs' that was published in Monthly Notices of the Royal Astronomical Society, Volume 512, Issue 1, May 2022, Pages 378–400, https://doi.org/10.1093/mnras/stac471.

In the originally published version of this manuscript, the Conroy et al. (2018) model files used to generate the behaviour of CO indices with age in figs 2 and 3 were obtained with synthetic spectra from theoretical stellar atmosphere models while we meant to use simple stellar populations made from empirical stellar spectra. To this effect, we need to update figs 2 and 3, and some sentences in sections 4.2.1, 4.2.2, 4.2.5, and 4.3, respectively. The updated figures are included at the end of this article.

4.2.1 D_{CO} versus age

On journal page 384, the last sentence of section 4.2.1, 'C18 models predict the lowest values for D_{CO} and cannot match any data points.', should be removed.

4.2.2 D_{CO} versus metallicity

On journal page 384, in section 4.2.2, the second sentence from the last should be changed from 'Also, notice that although C18 models are based on a stellar library with better coverage in metallicity, they predict the lowest values for D_{CO} , hampering the discrepancy to the observed data points.' to 'Also, notice that although C18 models are based on a stellar library with better coverage in metallicity, they are not able to match the data too.'

4.2.5 Other K-band CO indices

On journal page 385, in the first paragraph of section 4.2.5, the sentence 'Also, C18 models with solar metallicity (solid purple line) have smaller difference with M05 models than E-MILES ones for ages older than 3 Gyr and their trend is very similar to E-MILES and M05 models, in contrast to CvD12.' should be changed to 'Also, the trend of C18 models with solar metallicity (solid purple line) is

very similar to E-MILES models, in contrast to CvD12'. In the same paragraph, the sentence 'Moreover, although increasing the overall metallicity of C18 by 0.2 dex leads to an increase of \sim 1 Å, the C18 models predict the lowest values for CO2.30 and cannot match the data.' should be changed to 'Moreover, although increasing the overall metallicity of C18 by 0.2 dex leads to an increase of \sim 1 Å, still the C18 models cannot match the data.'.

4.3 H-band CO indices

On journal page 387, the following sentences in the third paragraph should be changed:

- The last part of the first sentence, i.e. 'and in case of CO1.58 it even matches with the E-MILES (dotted pink and violet line).' should be removed.
- The following statement should be added to the sentence 'For CO1.56 and CO1.64, C18 models with [Z/H] = 0.2 dex predict the highest values among all models but still they cannot match the median values of galaxies.': '(except in the case of F19 galaxies for CO1.64)'.
- The sentence 'The mean value of CO1.66 index in the B18 sample is well fitted by a solar metallicity C18 SSP and interestingly, a C18 SSP with supersolar metallicity matches the CO1.66 index value of stacked XSGs well.' should be changed to 'The mean value of CO1.66 index in the B18 sample is well fitted by a solar metallicity C18 SSP and interestingly, a C18 SSP with supersolar metallicity matches the median value of CO1.66 in F19 galaxies as well as the CO1.66 value of some XSGs'.
- The sentence 'In the CO1.68 panel, surprisingly, C18 models overpredict the line-strengths of the XSGs.' should be changed to 'In the CO1.68 panel, C18 models match the line-strengths of the XSGs.'

On the same page, in the fourth paragraph, the content of the parenthesis should be changed from 'except for CO1.66 in which the supersolar metallicity C18 model matches the stacked spectrum and for CO1.68 in which C18 models overpredict the line-strengths of the XSGs' to 'except for CO1.66 and CO1.68 where C18 models match the observed line-strengths.'

These changes do not affect any conclusions of the paper and all other results in the published paper remain unchanged.

¹Instituto de Astrofísica de Canarias, E-38200 La Laguna, Tenerife, Spain

²Departamento de Astrofísica, Universidad de La Laguna, E-38205 La Laguna, Tenerife, Spain

³INAF-Osservatorio Astronomico di Capodimonte, sal. Moiariello 16, I-80131 Napoli, Italy

⁴Jeremiah Horrocks Institute, School of Physical Sciences and Computing, University of Central Lancashire, Preston, PR1 2HE, UK

^{*} E-mail: elhamea@iac.es

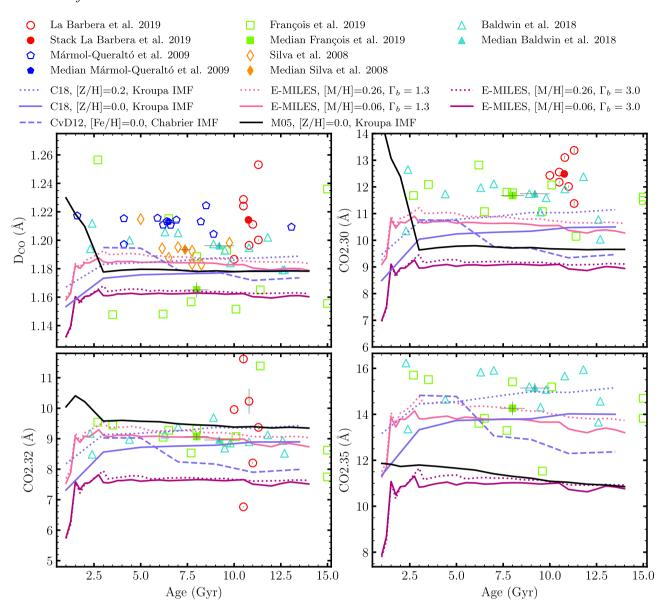


Figure 1. Updated version of fig. 2.

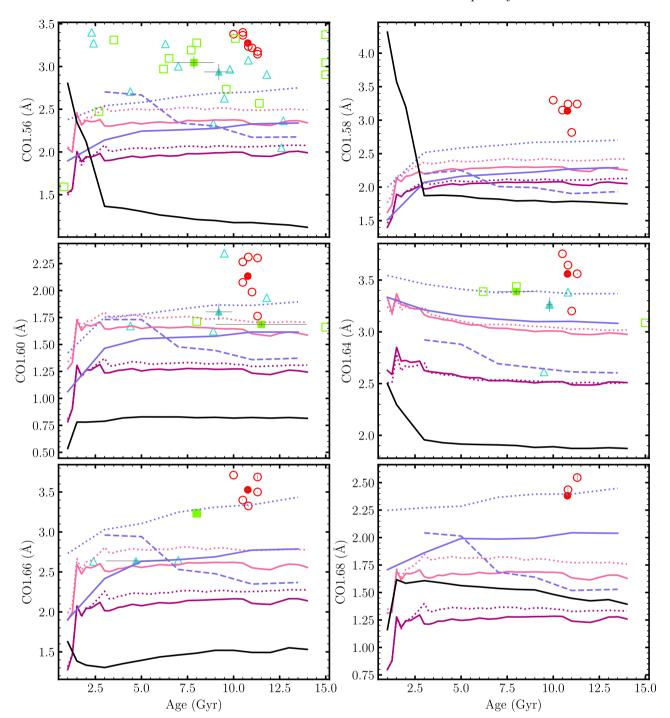


Figure 2. Updated version of fig. 3.

REFERENCES

Baldwin C., McDermid R. M., Kuntschner H., Maraston C., Conroy C., 2018, MNRAS, 473, 4698 (B18)

Conroy C., van Dokkum P., 2012, ApJ, 747, 69 (CvD12)

Conroy C., Villaume A., van Dokkum P. G., Lind K., 2018, ApJ, 854, 139 (C18)

François P., Morelli L., Pizzella A., Ivanov V. D., Coccato L., Cesetti M., Corsini E. M., Dalla Bontà E., 2019, A&A, 621, A60 (F19) Maraston C., 2005, MNRAS, 362, 799 (M05)

This paper has been typeset from a $T_EX/I = T_EX$ file prepared by the author.