

LJMU Research Online

Sathiyalingam, S and Roesner, S

Synthesis of α - and β -Carbolines by a Metalation/Negishi Cross-Coupling/SNAr Reaction Sequence

http://researchonline.ljmu.ac.uk/id/eprint/23113/

Article

Citation (please note it is advisable to refer to the publisher's version if you intend to cite from this work)

Sathiyalingam, S and Roesner, S (2022) Synthesis of α - and β -Carbolines by a Metalation/Negishi Cross- Coupling/SNAr Reaction Sequence. Advanced Synthesis & Catalysis, 364 (10). pp. 1769-1774. ISSN 1615-4150

LJMU has developed LJMU Research Online for users to access the research output of the University more effectively. Copyright © and Moral Rights for the papers on this site are retained by the individual authors and/or other copyright owners. Users may download and/or print one copy of any article(s) in LJMU Research Online to facilitate their private study or for non-commercial research. You may not engage in further distribution of the material or use it for any profit-making activities or any commercial gain.

The version presented here may differ from the published version or from the version of the record. Please see the repository URL above for details on accessing the published version and note that access may require a subscription.

For more information please contact researchonline@ljmu.ac.uk

http://researchonline.ljmu.ac.uk/

Synthesis of α - and β -Carbolines by a Metalation/Negishi Cross-Coupling/S_NAr Reaction Sequence

Shainthavaan Sathiyalingam^a and Stefan Roesner^{a,*}

^a Department of Chemistry, University of Warwick, Gibbet Hill Road, Coventry, CV4 7AL, UK E-mail: s.roesner@warwick.ac.uk

Manuscript received: February 4, 2022; Revised manuscript received: April 4, 2022; Version of record online:

Supporting information for this article is available on the WWW under https://doi.org/10.1002/adsc.202200127

© 2022 The Authors. Advanced Synthesis & Catalysis published by Wiley-VCH GmbH. This is an open access article under the terms of the Creative Commons Attribution Non-Commercial License, which permits use, distribution and reproduction in any medium, provided the original work is properly cited and is not used for commercial purposes.

Abstract: A methodology for the synthesis of α and β -carbolines from fluoropyridines and 2-haloanilines is reported. This procedure consists of a four-step directed *ortho*-lithiation, zincation, Negishi cross-coupling, and intramolecular nucleophilic aromatic substitution, providing access to a diverse set of functionalized carbolines. While the procedure is applicable to batch conditions, the generation of arylzinc intermediates in continuous flow has been demonstrated.

Keywords: palladium; cross-coupling; carbolines; directed metalation; flow chemistry

While β -carbolines (pyrido[3,4-*b*]indoles) are found in numerous natural products, which are widely distributed among plants, marine organisms, insects, mammalians, and human tissues,^[1] α -carbolines (pyrido[2,3b]indoles) are considerably less well explored.^[2] However, the significance of both classes of molecules is exemplified by their bioactivity in various diseaserelated pathways, thus meriting them as anticancer, neuropharmacological, anti-inflammatory, antibacterial and antiviral agents. Specific examples include the neuro-protective alkaloid mescengricin,^[3] the cytotoxic marine natural products grossularine-1 and -2,^[4] and the naturally occurring anticancer agent harmine (Scheme 1a).^[5] In addition to their diverse biological activity, carbolines have found interesting applications in material science.^[6] Thus, the efficient preparation of this class of alkaloids from readily available starting materials is of considerable interest.

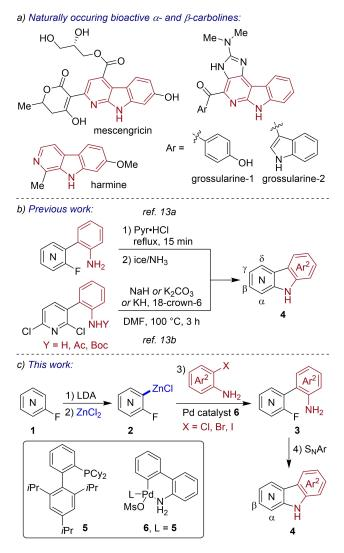
Among common synthetic approaches towards the preparation of carbolines,^[7] several cross-coupling procedures have been developed, including methods that utilize sequential palladium-catalyzed aryl amination followed by intramolecular arylation.^[8] Alternative procedures have been reported that generate first the followed C-C bond by Buchwald-Hartwig amination,^[9] condensation,^[10] thermal^[11] or metalcatalyzed^[12] nitrene insertion, or nucleophilic aromatic substitution.^[13] Typically, these reactions employ harsh reaction conditions and high catalyst loadings (3-10 mol%) while often relying on elaborated, not readily available reagents.

In light of these challenges, a complementary approach towards the synthesis of α - and β -carbolines was envisaged. We have previously demonstrated a valuable methodology for the synthesis of 2-fluorobiaryls under continuous flow conditions.^[14] Building up on this experience and inspired by Queguiner's and Achab's approaches towards the synthesis of carbolines (Scheme 1b),^[13] a reaction sequence comprising four synthetic operations was envisioned (Scheme 1c): 1) Directed *ortho*-lithiation of fluoropyridine 1; 2) zincation of the organolithium species; 3) Negishi cross-coupling of arylzinc 2 with 2-haloanilines to generate 2-aminobiaryl 3; 4) intramolecular nucleophilic aromatic substitution (S_NAr) of **3** to provide carboline 4. We anticipated that XPhos-based palladium precatalyst 6, which has previously been shown to facilitate efficient $C(sp^2)$ - $C(sp^2)$ Negishi crosscoupling reactions, would allow for rapid activation and high reactivity even at low catalyst loading.^[15] Furthermore, we were confident that the first two steps for the generation of arylzinc intermediate 2 would be suitable to be conducted under continuous flow conditions, enabling rapid generation and safe handling

Adv. Synth. Catal. 2022, 364, 1769-1774

Wiley Online Library





Scheme 1. a) Naturally occurring bioactive α - and β -carbolines and b/c) synthetic approaches towards carbolines.

of thermally unstable organolithium intermediates.^[16] A comparable procedure for the formation of (hetero)aryl zincates in flow followed by Negishi cross-coupling under batch conditions has been reported by Knochel and co-workers.^[17] The synthesis of *ortho-ortho* substituted biaryl compounds **3** is interesting in its own right, as it has been reported that these structurally diverse species are currently underrepresented in medicinal chemistry.^[18] Finally, the intramolecular S_NAr would provide access to different classes of carbolines. Herein, we describe the protection group-free preparation of α - and β -carbolines via a telescoped metalation/cross-coupling/ S_NAr reaction sequence.

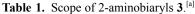
We initiated our studies by generating a diverse set of 2-aminobiaryls 3 as precursors for 4. The directed lithiation of various fluoropyridines (1) with lithium diisopropylamide (LDA) has previously been reported

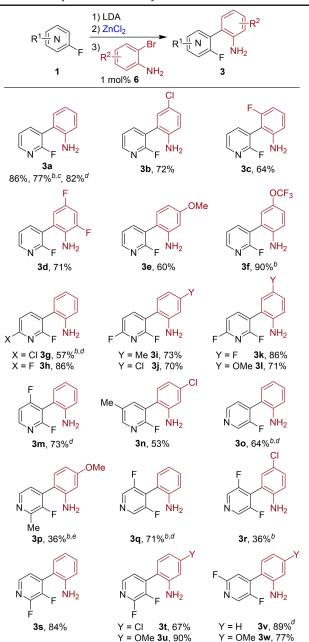
to occur with high regioselectivity in *ortho*-position to the fluorine directing group at the most acidic proton.^[19] For the directed lithiation of **1** under batch conditions with LDA, we found that 5 min at -25 °C was an excellent compromise between reaction time and temperature. Increasing the lithiation temperature above -25 °C led to a dark brown discoloration of the reaction mixture, which indicated the decomposition of the aryllithium species. Instead of commercially available LDA solution, the amide base could also be generated *in situ* by addition of *n*-butyllithium to a mixture of **1** and diisopropylamine in THF to provide comparable results.^[20]

Transmetalation of the organolithium intermediates with $ZnCl_2$ generated arylzinc species **2**, which were cross-coupled with a variety of 2-haloanilines. Biaryl **3a** was obtained from 2-bromo- or 2-iodoaniline in excellent yield after 20 min at 60 °C applying only 1.0 mol% of precatalyst **6** (Table 1). Though, using 2chloroaniline as coupling partner necessitated a higher catalyst loading of **6** (2.0 mol%) to give **3a** in 77% yield. Protection of the free aniline was not required since no competing dimerisation of 2-haloanilines could be detected. As a range of functionalized 2bromoanilines is commercially available, these substrates were our preferred coupling partners for the following studies.

The substrate scope for a variety of fluoropyridine and 2-bromoaniline combinations was explored applying the optimized reaction conditions (Table 1). 2-Fluoropyridine could efficiently be coupled with a diverse set of substituted 2-bromoanilines carrying either electron withdrawing or donating substituents (3b-f). Substitution in all positions of the coupling partner was tolerated. 2-Chloro-6-fluoropyridine was selectively metalated in the 5-position ortho to the fluorine substituent to afford 3g in 57% yield after cross-coupling. Applying the reaction conditions to 2,6-difluoropyridine with differentially substituted 2bromoanilines provided 3h-l in 70-86% yield. 2,4-Difluoropyridine and 2-fluoro-5-methylpyridine were selectively functionalized in the 3-position to give 3 m and 3n, respectively. 3-Fluoropyridine, 3-fluoro-2methylpyridine, and 3,5-difluoropyridine required a higher catalyst loading of 6 (2.0 mol%) to give 2aminobiaryls **3**o-r. Here, lower yields were attributed to thermal decomposition of the corresponding arylzinc species 2 during the cross-coupling step at elevated temperatures. Furthermore, for 3-fluoro-2-methylpyridine the lithiation procedure had to be adapted (30 min at -78 °C) as under standard conditions metalation predominately occurred in the benzylic position. Finally, metalation of 2,3- and 2,5-difluoropyridine occurred selectively in the 4-position providing regioisomerically pure 2-aminobiaryls 3s-w after crosscoupling in 67-90% yield.







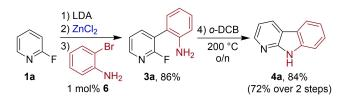
^[a] 1.0 mmol scale; reaction conditions: 1) fluoropyridine (1.1–1.2 equiv.), LDA (1.3 equiv.), THF (0.5 M), -25 °C, 5 min;
2) ZnCl₂ (1.3 equiv.), then -25 °C to rt; 3) 2-bromoaniline (1.0 equiv.) and 6 (1.0 mol%) in THF (1.0 M), 60 °C, 20 min.
^[b] 2.0 mol% of 6.

- ^[c] 2-Chloroaniline applied as coupling partner.
- ^[d] 2-Iodoaniline applied.
- ^[e] Lithiation at -78 °C for 30 min.

Next, we focused our efforts on the intramolecular S_NAr of **3a**. While Queguiner and co-workers reported acidic conditions using refluxing anhydrous pyridinium hydrochloride (bp 222–224 °C) to access all classes of

carbolines,^[13a] Achab and co-workers applied a variety of bases (NaH, K₂CO₃ or KH, catalytic 18-crown-6) at 100 °C in DMF to synthesize α -carbolines from 2aminobiaryl substrates (Scheme 1b).^[13b] Building upon these unlike procedures, we were curious if the intramolecular S_NAr could also be conducted under neutral conditions. For biaryl **3a**, we found that simple heating to 200 °C in a solution of 1,2-dichlorobenzene (*o*-DCB) in a sealed tube was sufficient to facilitate the ring-closure. Here, the fluorine substituent in α position is sufficiently activated for intramolecular S_NAr that neither acidic nor basic additives are needed, affording α -carboline **4a** in 84% yield (Scheme 2).

With these optimized reaction conditions for the S_NAr step, we were interested in streamlining the twostep process to access carbolines directly from commercially available fluoropyridines and 2-haloanilines without isolation and purification of 2-aminobiaryls 3. We found that all four synthetic operations could be conducted as a one-pot procedure, changing the reaction solvent from THF to 1,2-dichlorobenzene after the Negishi cross-coupling to give α -carboline 4a in 60% yield. However, higher yields were obtained by applying an aqueous work-up after biaryl formation, followed by intramolecular S_NAr. Under these conditions. 4a was obtained in 85% isolated vield from readily available reagents requiring just a single purification step (Table 2). Next, the telescoped procedure was applied to a range of 2-fluoropyridines 1 in combination with a variety of 2-bromoanilines or 2iodoaniline to provide α -carbolines **4b**-m. Most of these substrates were obtained in similar yields compared to their 2-aminobiaryl precursors 3 (cf. Table 1), indicating that the intramolecular S_NAr occurred in nearly quantitative yields. However, the formation of undesired side products led to reduced yields for carbolines 4i, 4j and 4l. When we applied the reaction sequence to 2,4-difluoropyridine, an inseparable 5:1 mixture α -carboline 4m along its regioisomeric γ -carboline was obtained.^[20] Carrying an electron donating methyl group at the pyridine ring, thermal S_NAr under neutral conditions for the generation of 4n was unsuccessful. In this case, basemediated activation (NaHMDS) was employed to afford 4n in 77% yield.



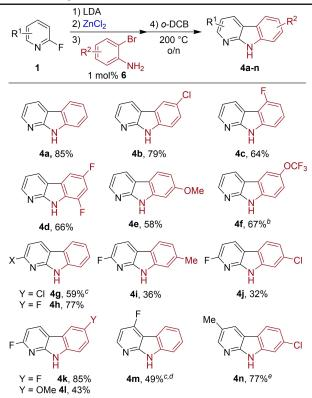
Scheme 2. Two-step process for the synthesis of α -carboline 4 a.

Adv	Synth	Catal	2022	364	1769-1774
лич.	Synin.	Cuiui.	2022,	507,	1/0/-1//4

Wiley Online Library 1771

© 2022 The Authors. Advanced Synthesis & Catalysis published by Wiley-VCH GmbH

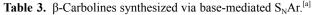
Table 2. Scope of α -carbolines.^[a]

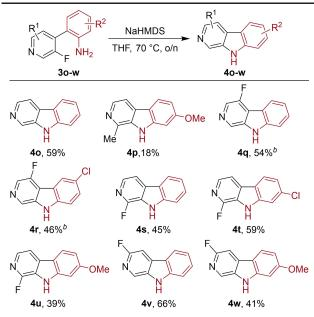


^[a] 1.0 mmol scale; reaction conditions: 1) fluoropyridine (1.2 equiv.), LDA (1.3 equiv.), THF (0.5 M), -25 °C, 5 min; 2) ZnCl₂ (1.3 equiv.), then -25 °C to rt; 3) 2-bromoaniline (1.0 equiv.) and **6** (1.0 mol%) in THF (1.0 M), 60 °C, 20 min, then aq. work-up; 4) *o*-DCB (0.3 M), 200 °C, 18 h, sealed tube.

- ^[c] 2-Iodoaniline applied.
- ^[d] Inseparable 5:1 mixture of α and γ -carboline determined by ¹⁹F NMR.
- ^[e] NaHMDS (3.0 equiv.), THF (0.1 M), rt, 18 h.

Next, the synthesis of β -carbolines was examined. Applying neutral reaction conditions to 2-aminobiaryls 30-w (o-DCB, 200°C, 18 h), no conversion to the corresponding β-carbolines was observed. To promote the intramolecular nucleophilic aromatic substitution, we applied basic conditions as previously shown for α carboline 4n. In these cases, deprotonation of the aniline was required to generate a more nucleophilic species to allow for efficient intramolecular displacement of the less activated fluorine substituent in β position. Best results were obtained from purified 2aminobiaryls in the presence of an excess of NaHMDS to provide β -carbolines **4**o-w in 18–66% yield (Table 3). This two-step reaction sequence starting from commercially available 3-fluoropyridines and 2haloanilines represents to the best of our knowledge



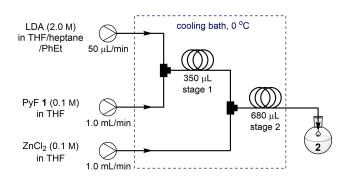


^[a] Reaction conditions: 1) 2-aminobiaryl 3 (1.0 equiv.), NaHMDS (1.9–3.0 equiv.), THF (0.1 M), 70°C, 15 min -18 h, sealed tube.
^[b] Reaction can be detected.

^[b] Reaction conducted at rt.

the shortest synthesis of the naturally occurring β -carbolines norharmane (4 o) and harmine (4 p).

Finally, we envisioned to apply continuous flow conditions for the generation of arylzinc intermediates **2**. Based on our previous experience, high dilution and rapid flow rates were essential to avoid fouling and clogging of the reactor during the generation of these organometallic species.^[14] The optimized flow process for the generation of **2** is depicted in Scheme 3.^[20] Precise temperature and time control, enabled by continuous flow technology, allowed us to conduct the *ortho*-lithiation of 2-fluoropyrine and 2,5-difluoropyridine with LDA at 0°C in just 20 s.^[21] This is significantly faster than our optimized batch procedure



Scheme 3. Continuous flow setup for the synthesis of arylzinc species 2.

Wiley Online Library

1772

© 2022 The Authors. Advanced Synthesis & Catalysis published by Wiley-VCH GmbH

^[b] 2.0 mol% of 6.



 $(-25 \,^{\circ}\text{C}, 5 \text{ min})$ and in strong contrast to previously reported conditions in the literature $(-78 \,^{\circ}\text{C}$ for several hours).^[19] After transmetalation of the organolithium intermediate with ZnCl₂, arylzinc species **2** was collected in a flask under an inert atmosphere and subjected in batch to Negishi cross-coupling and intramolecular S_NAr as previously described (see Table 2 and 3).

Neither fouling nor clogging of the flow reactor was observed under the optimized conditions. Thus, a representative set of carbolines (α -carbolines 4a, 4c, and 4e and β -carboline 4v) was prepared in similar yields compared to the ones obtained under batch conditions (Table 4). Here, the clear advantage of the continuous flow procedure is the potential to be reproducibly scaled up.^[22]

In summary, we have developed a highly efficient route towards the synthesis of α - and β -carbolines. Fluoropyridines were subjected to a directed *ortho*lithiation followed by zincation and Negishi crosscoupling with 2-haloanilines to afford 2-aminobiaryls. α -Carbolines were obtained after intramolecular S_NAr under neutral conditions, while the formation of β carbolines required base. This reaction sequence was extended to a semi-batch process, employing continuous flow technology for the preparation of arylzinc intermediates. Our methodology takes advantage of readily available starting materials, mild reaction conditions, very low catalyst loading and excellent atom economy to provide a diverse range of carbolines.^[23]

Experimental Section

Typical Procedure for the Synthesis of 2-Aminobiaryls 3

To a solution of fluoro-substituted pyridine **1** (1.2 mmol, 1.2 equiv.) in anhydrous THF (2.0 mL), was added a solution of

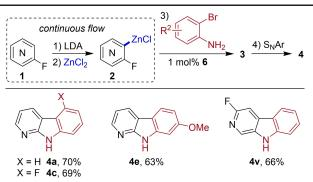


Table 4. Scope of carbolines prepared in a semi-batch process. $\ensuremath{^{[a]}}$

^[a] Reactions conducted on 1.0 mmol scale; see the Supporting Information for details.

LDA (1.3 mmol, 1.3 equiv.) dropwise at -25 °C. The reaction mixture was stirred at -25 °C for 5 min, followed by the addition of ZnCl₂ solution in THF (1.3 mmol, 1.3 equiv.). The cooling bath was removed, and the reaction mixture was allowed to warm to room temperature (ca. 3 min), after which a solution of 2-haloaniline (1.0 mmol, 1.0 equiv.) and precatalyst Pd XPhos G3 (6) (8.5 mg, 1.0 mol%) in THF (1.0 mL) was added. The reaction mixture was stirred at 60 °C for 20 min. Saturated NH₄Cl solution (20 mL) was added, and the mixture was extracted with EtOAc (3×20 mL). The combined organic layers were dried over anhydrous MgSO₄, filtered, and concentrated *in vacuo*. The crude product was purified by column chromatography on silica gel to afford 2-aminobiaryls **3**.

Typical Procedure for the Telescoped Synthesis of α-Carbolines 4 a-m

Following the typical procedure for the synthesis of 2-aminobiaryls, the crude product after aqueous work-up was dissolved in 1,2-dichlorobenzene (3.0 mL) and transferred into a sealed tube, followed by heating the reaction mixture to 200 °C for 18 h behind a blast shield. After cooling to room temperature, the mixture was transferred to a round-bottom flask and the solvent was removed *in vacuo* using a rotary evaporator. The residue was dissolved in a mixture of hot toluene/EtOAc and filtered through a short plug of Celite. The filtrate was concentrated *in vacuo* and the residue was recrystallized from hot toluene. The filtrate was decanted, the solid was washed with cold petroleum ether and dried under reduced pressure to give the pure α -carbolines 4. The mother liquor was concentrated *in vacuo* and recrystallized from hot toluene until no further product could be isolated.

Typical Procedure for the Base-Mediated Synthesis of Carbolines 4 n–w

To a solution of biaryl product **3** (1.0 mmol, 1.0 equiv.) in anhydrous THF (10 mL) was added NaHMDS solution in THF (2.0 mmol, 2.0 equiv.). The reaction mixture was heated to 70 °C for 16 h. After cooling to room temperature, the mixture was quenched with saturated NH₄Cl solution (20 mL). The reaction mixture was extracted with EtOAc (3×20 mL), and the combined organic layers were dried over anhydrous MgSO₄, filtered, and concentrated *in vacuo*. The crude product was purified by column chromatography on silica gel to afford carbolines **4**.

Acknowledgements

We thank the University of Warwick's Institutional Research Support Fund for financial support and Prof. Mike Shipman for helpful discussion. Proof of concept studies were carried out in Prof. S. L. Buchwald's lab at the Massachusetts Institute of Technology as part of the Novartis-MIT Center for Continuous Manufacturing.



References

- [1] a) R. Cao, W. Peng, Z. Wang, A. Xu, *Curr. Med. Chem.* 2007, *14*, 479–500; b) A. Peduto, V. More, P. de Caprariis, M. Festa, A. Capasso, S. Piacente, L. De Martino, V. De Feo, R. Filosa, *Mini-Rev. Med. Chem.* 2011, *11*, 486– 491.
- [2] A. D. Wadsworth, B. J. Naysmith, M. A. Brimble, *Eur. J. Med. Chem.* 2015, 97, 816–829.
- [3] J.-S. Kim, K. Shin-ya, K. Furihata, Y. Hayakawa, H. Seto, *Tetrahedron Lett.* **1997**, *38*, 3431–3434.
- [4] C. Moquin-Pattey, M. Guyot, *Tetrahedron* 1989, 45, 3445–3450.
- [5] K. Patel, M. Gadewar, R. Tripathi, S. Prasad, D. K. Patel, *Asian Pac. J. Trop. Med.* 2012, 2, 660–664.
- [6] a) C. W. Lee, J. Y. Lee, *Adv. Mater.* 2013, *25*, 5450–5454; b) Y. H. Son, Y. J. Kim, M. J. Park, H.-Y. Oh, J. S. Park, J. H. Yang, M. C. Suh, J. H. Kwon, *J. Mater. Chem. C* 2013, *1*, 5008–5014.
- [7] H. Zhang, R.-H. Zhang, L.-X. Wang, Y.-J. Li, S.-G. Liao, M. Zhou, Asian J. Org. Chem. 2021, 10, 429–452.
- [8] a) T. Iwaki, A. Yasuhara, T. Sakamoto, J. Chem. Soc., Perkin Trans. 1 1999, 1505–1510; b) S. Hostyn, G. Van Baelen, G. L. F. Lemière, B. U. W. Maes, Adv. Synth. Catal. 2008, 350, 2653–2660; c) J. K. Laha, P. Petrou, G. D. Cuny, J. Org. Chem. 2009, 74, 3152–3155; d) O. A. Namjoshi, A. Gryboski, G. O. Fonseca, M. L. Van Linn, Z. Wang, J. R. Deschamps, J. M. Cook, J. Org. Chem. 2011, 76, 4721–4727; e) S. Dhara, R. Singha, A. Ahmed, H. Mandal, M. Ghosh, Y. Nuree, J. K. Ray, RSC Adv. 2014, 4, 45163–45167; f) M. Mineno, M. Sera, T. Ueda, H. Mizufune, A. Zanka, C. O'Bryan, J. Brown, N. Scorah, J. Org. Chem. 2015, 80, 1564–1568.
- [9] a) T. Q. Hung, D. T. Hieu, D. Van Tinh, H. N. Do, T. A. Nguyen Tien, D. Van Do, L. T. Son, N. H. Tran, N. Van Tuyen, V. M. Tan, P. Ehlers, T. T. Dang, P. Langer, *Tetrahedron* 2019, 75, 130569; b) T. Q. Hung, T. T. Dang, J. Janke, A. Villinger, P. Langer, *Org. Biomol. Chem.* 2015, 13, 1375–1386.
- [10] Q. Yan, E. Gin, M. G. Banwell, A. C. Willis, P. D. Carr, J. Org. Chem. 2017, 82, 4328–4335.
- [11] a) S. K. Das, S. Roy, H. Khatua, B. Chattopadhyay, J. Am. Chem. Soc. 2018, 140, 8429–8433; b) A. L. Pumphrey, H. Dong, T. G. Driver, Angew. Chem. 2012, 124, 6022–6025; Angew. Chem. Int. Ed. 2012, 51, 5920–5923.

- [12] a) P. A. S. Smith, J. H. Boyer, J. Am. Chem. Soc. 1951, 73, 2626–2629; b) M. Pudlo, D. Csányi, F. Moreau, G. Hajós, Z. Riedl, J. Sapi, *Tetrahedron* 2007, 63, 10320– 10329.
- [13] a) P. Rocca, F. Marsais, A. Godard, G. Queguiner, *Tetrahedron* 1993, 49, 49–64; b) S. Achab, M. Guyot, P. Potier, *Tetrahedron Lett.* 1993, 34, 2127–2130.
- [14] S. Roesner, S. L. Buchwald, Angew. Chem. 2016, 128, 10619–10623; Angew. Chem. Int. Ed. 2016, 55, 10463– 10467.
- [15] a) Y. Yang, N. J. Oldenhuis, S. L. Buchwald, Angew. Chem. 2013, 125, 643–647; Angew. Chem. Int. Ed. 2013, 52, 615–619; b) J. R. Colombe, S. Bernhardt, C. Stathakis, S. L. Buchwald, P. Knochel, Org. Lett. 2013, 15, 5754–5757.
- [16] a) M. Colella, A. Nagaki, R. Luisi, *Chem. Eur. J.* 2020, 26, 19–32; b) M. Movsisyan, E. I. P. Delbeke, J. K. E. T. Berton, C. Battilocchio, S. V. Ley, C. V. Stevens, *Chem. Soc. Rev.* 2016, 45, 4892–4928.
- [17] a) M. R. Becker, P. Knochel, Angew. Chem. 2015, 127, 12681–12685; Angew. Chem. Int. Ed. 2015, 54, 12501–12505; b) M. R. Becker, M. A. Ganiek, P. Knochel, Chem. Sci. 2015, 6, 6649–6653; c) M. R. Becker, P. Knochel, Org. Lett. 2016, 18, 1462–1465.
- [18] D. G. Brown, J. Boström, J. Med. Chem. 2016, 59, 4443–4458.
- [19] a) L. Gupta, A. C. Hoepker, Y. Ma, M. S. Viciu, M. F. Faggin, D. B. Collum, J. Org. Chem. 2013, 78, 4214–4230; b) C. Bobbio, M. Schlosser, J. Org. Chem. 2005, 70, 3039–3045; c) M. Schlosser, T. Rausis, Eur. J. Org. Chem. 2004, 2004, 1018–1024; d) G. W. Gribble, M. G. Saulnier, Tetrahedron Lett. 1980, 21, 4137–4140.
- [20] See the Supporting Information for a detailed description.
- [21] M. Colella, P. Musci, D. Cannillo, M. Spennacchio, A. Aramini, L. Degennaro, R. Luisi, J. Org. Chem. 2021, 86, 13943–13954.
- [22] G. Menges-Flanagan, E. Deitmann, L. Gössl, C. Hofmann, P. Löb, Org. Process Res. Dev. 2021, 25, 427–433.
- [23] A version of this manuscript was deposited on the preprint server ChemRxiv. S. Sathiyalingam, S. Roesner, *ChemRxiv.* 2021, DOI: 10.26434/chemrxiv-2021-p8wcvv2.

1774