

# LJMU Research Online

Irish, JD and Kabaciński, J

Do cultural and biological variation correspond in the Middle Nile Valley Neolithic? Some insights from dental morphology

http://researchonline.ljmu.ac.uk/id/eprint/25073/

Article

**Citation** (please note it is advisable to refer to the publisher's version if you intend to cite from this work)

Irish, JD and Kabaciński, J (2024) Do cultural and biological variation correspond in the Middle Nile Valley Neolithic? Some insights from dental morphology. Antiquity. pp. 1-16. ISSN 0003-598X

LJMU has developed LJMU Research Online for users to access the research output of the University more effectively. Copyright © and Moral Rights for the papers on this site are retained by the individual authors and/or other copyright owners. Users may download and/or print one copy of any article(s) in LJMU Research Online to facilitate their private study or for non-commercial research. You may not engage in further distribution of the material or use it for any profit-making activities or any commercial gain.

The version presented here may differ from the published version or from the version of the record. Please see the repository URL above for details on accessing the published version and note that access may require a subscription.

For more information please contact <a href="mailto:researchonline@ljmu.ac.uk">researchonline@ljmu.ac.uk</a>

http://researchonline.ljmu.ac.uk/

# **Research Article**



# Do cultural and biological variation correspond in the Middle Nile Valley Neolithic? Some insights from dental morphology

Joel D. Irish<sup>1,\*</sup> 🗈 & Jacek Kabaciński<sup>2</sup> 🗈

<sup>2</sup> Institute of Archaeology and Ethnology, Polish Academy of Sciences, Poznań, Poland

\* Author for correspondence 🗷 J.D.Irish@ljmu.ac.uk



Broad cultural similarities are apparent between Neolithic sites across the Middle Nile Valley, yet local variation may also be witnessed. The dearth of wellpreserved skeletal assemblages in this region means that biological connections between populations, and thus potential modes for the transmission of material culture, are not well understood. Here, the authors compare dental morphological traits in five Neolithic cemeteries (*c*. 5600–3800 BC) and 14 time-successive sites to explore biological relatedness along the Middle Nile Valley. Their findings parallel the artefactual evidence, suggesting that the spread of the Nubian Neolithic may have been as nuanced as the populations who practised it.

Keywords: north-east Africa, Pastoral Neolithic, ASUDAS, mean measure of divergence, dental anthropology, biological affinities

# Introduction

During the Neolithic, the land along the Nile River and the adjacent deserts from the First Cataract at Aswan to the confluence of the Blue and White Nile Rivers near Khartoum—collectively termed the Middle Nile Valley—was inhabited by pastoral societies. Their varied economies relied on the husbanding of domesticated cattle and caprines, hunting, fishing and the intensive foraging of wild plants. Archaeological research in this region is limited but suggests that, alongside hunting, the intensive collection/processing of wild plants was already practised by foragers near Nabta Playa in Egypt's Western Desert by the seventh

<sup>&</sup>lt;sup>1</sup> Research Centre in Evolutionary Anthropology and Palaeoecology, School of Biological and Environmental Sciences, Liverpool John Moores University, UK

Received: 27 October 2023; Revised: 20 May 2024; Accepted: 24 June 2024

<sup>©</sup> The Author(s), 2024. Published by Cambridge University Press on behalf of Antiquity Publications Ltd. This is an Open Access article, distributed under the terms of the Creative Commons Attribution licence (https://creativecommons.org/licenses/by/4.0/), which permits unrestricted re-use, distribution, and reproduction in any medium, provided the original work is properly cited.

millennium BC (Wendorf & Schild 2001). The practice of cattle keeping, which likely predates sheep/goat pastoralism in north-east Africa, is thought to have arisen in this same area *c*. 6300–6200 cal BC (Barich 2021; Linseele 2021; Kabaciński *et al.* 2023), before expanding into Upper Nubia and Central Sudan (Barich 2016). Over the subsequent 2500 years, different Neolithic pastoral groups lived across Lower and Upper Nubia and Central Sudan (Figure 1). Sites that have been excavated contain the remains of rich and diverse material cultures, but wind erosion and changing burial customs have contributed to the poor preservation and under-representation of human skeletal assemblages in the Middle Nile Valley (Kabaciński *et al.* 2019). Thus, until the early twenty-first century little was known about the people who had lived in this area and the biological relationships between groups across time and space.

Over the past two decades, skeletal remains have been recovered from five Neolithic cemeteries in the Middle Nile Valley dated to the late sixth through to the first half of the fourth millennia BC: Gebel Ramlah in the Western Desert; Lower Nubia (Kobusiewicz *et al.* 2004, 2010; Kabaciński *et al.* 2019); R12 in Upper Nubia (Salvatori & Usai 2008); and, in Central Sudan, Kadero (Chłodnicki *et al.* 2011), El Ghaba (Salvatori *et al.* 2016) and Al Khiday (Salvatori *et al.* 2018). Ancient DNA does not preserve well in this part of the world, due to heat degradation (e.g. Sawchuck 2021), but consideration of dental morphological data allows an insight into the biological affinities of populations (see below). Combining new

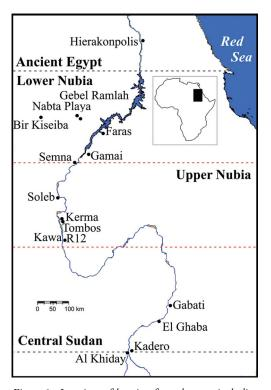


Figure 1. Locations of key sites from the text, including those from which dental samples derive (see Table 1) (figure by authors).

dental data from Kadero with published material from the other four Neolithic cemeteries, we address the following question: does archaeological evidence for generalised cultural similarities in the Neolithic equate to comparable biological affinities? In other words, did Neolithic practices spread as a result of population migrations into Upper Nubia and Central Sudan? Our investigation builds on existing bioarchaeological research directly testing such a link in varied world populations (e.g. Sofaer 2006; Knudson & Stojanowski 2008; Buikstra & Scott 2009), and in Nubia in particular (e.g. Buzon 2006, 2011).

The early dates for cattle at Nabta Playa, and nearby Bir Kiseiba and Gebel Ramlah (c. 6300–6200 BC, Site E-09-02; Kabaciński et al. 2023), support a geographic origin of the Nubian 'pastoral' Neolithic tradition in the Western Desert. By the early fifth millennium BC, sites such as El Ghaba and, later, Kadero in Central Sudan had artefacts and practices like Nubia, "suggesting a shift southward of

population" (Gatto 2019: 268; Salvatori & Usai 2019). Prospective cultural commonalities throughout Nubia and Central Sudan are then evident during the later Neolithic in pottery manufacture and form, lithic and ground stone technologies, personal adornments, funerary traditions and, as previously noted, practices of animal domestication and intensive plant collecting (Wendorf *et al.* 1984; Wetterstrom 1997; Wendorf & Schild 2001; Kobusiewicz *et al.* 2010; Gatto 2011, 2019, 2021; Barich 2016; Salvatori *et al.* 2016).

The most striking commonality may be the exquisite caliciform beakers found across Egypt, Nubia and Central Sudan (Gatto 2011, 2019; Salvatori et al. 2016; Sanada 2023). While not identical, beakers from Gebel Ramlah (Figure 2) share similarities in manufacture, shape, decoration and exclusive presence in burials to those further south-especially narrow-fluted variants at R12, Kadruka, El Ghaba and Kadero (Salvatori & Usai 2008; Kobusiewicz et al. 2010; Kobusiewicz 2011; Salvatori et al. 2016). Burials are also largely uniform in this region during the Neolithic; the deceased were interred near habitations in round/oval pits shortly after death (as indicated by the flexed position and full articulation of joints) and placed on their side in a contracted position (Figure 3). Accompanying artefacts were plentiful in some burials, but in others they were few or absent, perhaps implying social stratification (Kobusiewicz 2011). Where present, goods include beakers, other pottery, ground stone, lithic and bone weapons and tools, personal adornments (torques, bracelets, ostrich eggshell and carnelian beads, nose plugs), marine- and freshwater shells, palettes, mica sheets (some carved (Figure 4)), polished pebbles, pigments and animal horns (Chłodnicki 1984; Salvatori & Usai 2002; Irish et al. 2003; Kobusiewicz et al. 2004, 2010; Kobusiewicz 2011; Krzyżaniak 2011; Salvatori et al. 2016). Though these cultural commonalities are apparent, the lack of consistency in regional terminology impacts the



Figure 2. Caliciform beaker from burial at Gebel Ramlah (figure by authors).

gies (Gatto 2011, 2019).

Local cultural variations are also apparent in pottery and lithic production across Nubia, and particularly in comparison with Central Sudan (Salvatori & Usai 2008; Gatto 2011, 2019; Usai 2020). Beyond the general similarities in burial arrangement, regional and temporal differences are patent (Salvatori & Usai 2002, 2008). These and other variations reflect a cultural dynamic in the later Neolithic of the Middle Nile Valley that is currently receiving the attention it deserves, as evidenced by the preceding references.

interpretation of relative regional chronolo-

Against this backdrop, this article has two objectives. First, to investigate the extent to which Neolithic material culture and practices parallel biological/population affinities in the Middle Nile Valley. Second, to explore (see Irish 2008) whether the

<sup>©</sup> The Author(s), 2024. Published by Cambridge University Press on behalf of Antiquity Publications Ltd



Figure 3. Burial from Gebel Ramlah denoting typical body position and grave contents, as mentioned in the text (figure by authors).

proposed spread of the Pastoral Neolithic from Lower Nubia and its eventual crossregional manifestation resulted from 1) the migration of pastoral populations, 2) cultural diffusion of the toolkit and practices, or 3) both. Both objectives may be addressed statistically through hypothesis testing, specifically testing the null hypothesis that there are no significant differences in dental morphology between Neolithic populations against the alternative hypothesis that there are significant differences between one or more Neolithic samples. While further research across different fields is needed to conclusively address both objectives, the present approach should yield some useful insight for future studies to build upon.

## Materials and methods

The five Neolithic sites included in this study are described briefly from north to

south (Figure 1, Table 1); for more information on individual sites, the relevant references should be consulted. The settlements associated with cemeteries at Gebel Ramlah (4600–4400 BC) reflect a highly mobile lifestyle. Material culture from this period indicates an association with the Nubian Neolithic tradition, though with influences from the Egyptian oases and Upper Egypt. Subsistence involved wild plants, pastoralism and hunting, and ceremonial behaviour, including megalithic architecture and cattle burials, also suggests connections to nearby Late and Final Neolithic Nabta Playa (Kobusiewicz et al. 2010; Czekaj-Zastawny et al. 2018). Located near Kawa in Upper Nubia, R12 (5300–4300 BC) displays similar settlement patterns and material cultural links to the Nubian Neolithic. A temporal shift in the broad-spectrum economy is observable at R12, moving from hunting to a greater reliance on gathering/agriculture (sorghum, barley) with stable animal husbandry. A characteristic feature is local pottery production, which changed through time (Salvatori & Usai 2008). El Ghaba (5600-4300 BC), Kadero (5000-4300 BC) and Al Khiday (4600-3800 BC), in Central Sudan, are affiliated with the Khartoum Neolithic. All share cultural features, though with regional differences that are perhaps related to temporal trends. Shared material culture includes stone and lithic technologies and pottery production; vessels are thin-walled and often burnished, with zigzag and dentate impressions. Caliciform beakers are present at El Ghaba and Kadero but not at Al Khiday. Economies at these sites were diverse, with evidence for rudimentary agriculture and semi-sedentary base camps from which groups moved seasonally to herd and forage (Chłodnicki et al. 2011; Salvatori et al. 2016, 2018).

Dental samples from 14 comparative sites, dating from the twelfth millennium BC to AD 1350, are also included in this study (Table 1). Thirteen are from the Middle Nile Valley

<sup>©</sup> The Author(s), 2024. Published by Cambridge University Press on behalf of Antiquity Publications Ltd




Figure 4. Mica sheet from burial at Gebel Ramlah fashioned in the shape of, what appears to be, a tilapia fish (figure by authors).

(Irish 2005; Irish & Usai 2021). Jebel Moya (3000-100 BC), which lies approximately 250km south of Khartoum and is affiliated with eastern Sahel cultures, serves as an outlier for analyses (Irish & Konigsberg 2007; Brass et al. 2019). Located 20km from Nabta Playa and 80km from Bir Kiseiba, the later Neolithic sample from Gebel Ramlah is tentatively cast as a descendent population of the groups who putatively initiated the Nubian Pastoral Neolithic. Neither of these earlier sites has yielded sufficiently preserved human remains for this analysis, but cultural and functional uniformity in time-successive local sites may promote the cautious use of

Gebel Ramlah as an Early Neolithic proxy (Wendorf *et al.* 1984; Wendorf & Schild 2001; Kobusiewicz *et al.* 2010). Inclusion of more samples from pre- and Early Neolithic populations of the Middle Nile Valley would be instructive, and it is hoped that future studies will be able to do this as suitable samples are excavated. Data from some seventh–sixth millennia populations from the Nile Valley have recently been published (Martin *et al.* 2024) but these are not included here as they are not from Lower Nubia and the methods of analysis differ.

Up to 36 ASUDAS traits—variations in tooth crown and root morphology categorised by the Arizona State University Dental Anthropology System (Scott & Irish 2017)—including incisor shovelling, Carabelli's cusp and molar groove patterns, were examined in samples from the 19 sites in this study (see Figure 5 and online supplementary material (OSM) Table S1). These traits may be employed to estimate biological affinity as they all have a genetic component to their expression, with many of high heritability (Higgins *et al.* 2009; Hughes & Townsend 2011, 2013; Stojanowski *et al.* 2019; Paul *et al.* 2020). Mean measure of divergence (MMD) distances—used to statistically model inter-sample biological relatedness—from ASUDAS traits also correlate strongly ( $r_m$ =0.84) with genetic distances between modern populations measured through single nucleotide polymorphisms (Irish *et al.* 2020).

The ASUDAS recording entails referencing standardised rank scale expressions to reduce inter-observer inconsistency, though even this margin for error was diminished here as all data were collected by the first author. Other advantages of using the ASUDAS traits include minimal differences in their expression between the sexes (allowing pooling for larger samples), their continued observability despite some tooth wear and their conservative evolution (allowing comparisons across wide time ranges) (Scott & Irish 2017).

Traits were dichotomised into standard present/absent states (e.g. Irish & Usai 2021) for MMD calculations. The MMD returns inter-sample distances, where the value 0.00 means there is no inter-sample difference and increasing values indicate increasing dissimilarity. To determine if two samples differ significantly, distances are compared with their standard deviations to test the null hypothesis Population 1 = Population 2, with rejection at 0.05 alpha (Irish 2010, OSM Text S1). Though the MMD is a robust statistic, finer-grain

<sup>©</sup> The Author(s), 2024. Published by Cambridge University Press on behalf of Antiquity Publications Ltd

#### 0 The Author(s), 2024. Published by Cambridge University Cultural Subsistence Sample (sample code) Site(s)/region of origin affiliation Date Lower Nubia Gebel Ramlah (GRM) Gebel Ramlah Neolithic Intensive collectors/pastoralists 4600-4400 BC A-Group (AGR) Faras to Gamai A-Group Agro-pastoralists 3800-2900 BC C-Group (CGR) Agriculturalists Faras to Gamai C-Group 2300-1580 BC C-Group (HCG) Hierakonpolis C-Group Agriculturalists 2300-1580 BC Pharaonic (PHA) Faras to Gamai Pharaonic Agriculturalists 1550-1070 BC Meroitic (MER) Semna, Faras to Gamai Meroitic Intensive agriculturalists 100 BC-AD 350 X-Group Intensive agriculturalists AD 350-550 X-Group (XGR) Semna, Faras to Gamai Christian (CHR) Christian Intensive agriculturalists Semna, Faras to Gamai AD 550-1350

	Seriniu, Fuitas to Guinai	Christian	intensive agriculturalists	112 990 1990		1100,111
Upper Nubia						
R12 (R12)	Kawa	Neolithic	Intensive collectors/pastoralists	5300-4300 BC	50	BM
Kerma (KAM)	Near Kawa	Ancien/Moyen	Agro-pastoralists	2500–1750 BC	60	BM
Kerma (KMC)	Kerma	Classique	Agriculturalists	1750-1500 BC	63	CAM
Soleb (SOL)	Soleb	Pharaonic	Agriculturalists	1550–1070 BC	32	MH
Tombos (TOM)	Tombos	Pharaonic	Agriculturalists	1212-1069 BC	50	PUR
Kushite (KUS)	Kawa, Gabati	Meroitic/	Intensive agriculturalists	600 BC-AD 550	63	BM
		post-Meroitic				
Central Sudan						
Al Khiday (AKH)	Al Khiday	Late	Hunter-gatherers/fishers	Twelfth millennium BC	55	UP
		Palaeolithic				
Ghaba (GHB)	El Ghaba	Neolithic	Intensive collectors/pastoralists	5600–4300 BC	119	LJMU
Al Khiday (AKN)	Al Khiday	Neolithic	Intensive collectors/pastoralists	5000–4300 BC	28	UP
Kadero (KAD)	Kadero	Neolithic	Intensive collectors/pastoralists	4600-3800 BC	44	IAE
Non-Middle Nile Valley						
Jebel Moya (JEM)*	Jebel Moya, Sudan	Jebel Moya	Agro-pastoralists	3000-100 BC	58	CAM
		Complex				

#### Table 1. Dental samples used in the present study.

ASU: Arizona State University; BM: British Museum; CAM: Cambridge University; GRM: Gebel Ramlah site, Egypt; HK: Hierakonpolis; IAE: Institute of Archaeology and Ethnology, Poznan; LJMU: Liverpool John Moores University; MH: Musée de l'Homme; PAN: Panum Institute; PUR: Purdue University; UP: University of Padova. \*Included for comparison only.

No.

82

52

62

38

94

63

41

Curation

GRM

PAN

PAN

ΗK 56

PAN

ASU, PAN

ASU, PAN

ASU, PAN

Press on behalf of Antiquity Publications Ltd



Figure 5. Fragmentary upper dentition of individual from Gebel Ramlah indicating two common morphological traits recorded in the study. See text (figure by authors).

resolution may be obtained when certain traits are removed, including those that are either infrequently or consistently expressed in each population, or have high intercorrelations (i.e. expressed together). OSM Text S1 provides details of the editing process through which such traits were identified in this study. The MMD distances can be visualised using 3D multidimensional scaling to ease interpretation (Kruskal & Wish 1978) and cluster analysis for more detail concerning the Neolithic samples (Aldenderfer & Blashfield 1984).

# Results

Percentage presence for the 36 traits in the 19 population samples (OSM Table S1) were submitted initially to the MMD to provide a distance matrix (OSM Table S2) that is visualised in Figure 6. Uniformity

among samples is implied by a review of the percentages and the relatively low MMDs, all <0.16, excluding Jebel Moya. This is evident by the seemingly random, yet proximate grouping of samples irrespective of date or Middle Nile Valley location. Focusing on Neolithic samples, Upper Nubian R12 and Central Sudanese El Ghaba, Kadero and Al Khiday share low insignificant distances, but Lower Nubian Gebel Ramlah differs significantly from all (*p*-values  $\leq$ 0.03). For details see OSM Text S2.

Editing of the 36 traits left 25 highly discriminative traits (Table S1). Table 2 shows the resulting MMD matrix for the Neolithic samples (see Table S4 for the full matrix). General among-sample similarity is still implied, with distances <0.17, excluding Jebel Moya. Some slight increases in dissimilarity are apparent, with an average MMD of 0.05 compared to 0.04 for the full 36 traits (again excluding Jebel Moya), and these changes are evident in Figure 7, which still shows one grouping but with some shifting of samples relative to one another.

Multidimensional scaling of results for the edited traits reflects regionality. Lower Nubian samples cluster towards the near side of the plot, while Upper Nubian and Central Sudanese samples (plus Jebel Moya) are largely on the far side. The space between Jebel Moya and the other samples also diminishes when only the 25 traits are considered. Neolithic Upper Nubian R12 and Central Sudanese El Ghaba, Kadero and Al Khiday are closer together relative to other regional samples. That said, while the MMD distances are comparatively low (Table 2), expression of traits at El Ghaba does differ significantly from at R12 and Al Khiday. Neolithic Lower Nubian Gebel Ramlah sits further away from the grouping, trait expression remaining significantly different from all other Neolithic samples. Cluster analysis of MMD distances shows how these differences are reflected in the affinities between the five Neolithic populations (Figure 8).

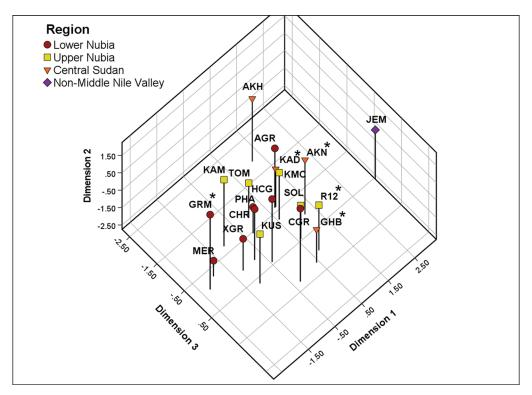


Figure 6. Multidimensional scaling of 36-trait MMD distances among dental samples. For sample codes, see Table 1. Asterisks denote Neolithic samples (figure by authors).

# Discussion

Overall diachronic uniformity, or as some conclude, population continuity, in Lower Nubia is not a new idea (Greene *et al.* 1967; Carlson & Van Gerven 1979; Calcagno 1989). The same is suggested within the area encompassing Lower Nubia through Central Sudan (Irish 2005). However, recent research examining non-ASUDAS traits, and including sixth–seventh millennia BC samples from Upper Nubia and Central Sudan (that appear biologically uniform), suggests discontinuity with later Neolithic groups (Martin *et al.* 2024). Population discontinuity is also evident based on ASUDAS data in a Late Palaeolithic sample

Table 2. Matrix of MMD distances (lower/left diagonal) and <i>p</i> -values (top/right diagonal) based on
25 traits among the five Neolithic samples. For site abbreviations, see Table 1.

	GRM	R12	GHB	KAD	AKN		
Gebel Ramlah		0.00	0.00	0.00	0.00		
R12	0.068		0.03	0.50	1.00		
El Ghaba	0.111	0.050		0.94	0.05		
Kadero	0.083	0.016	0.002		1.00		
Al Khiday	0.112	0.000	0.058	0.000			

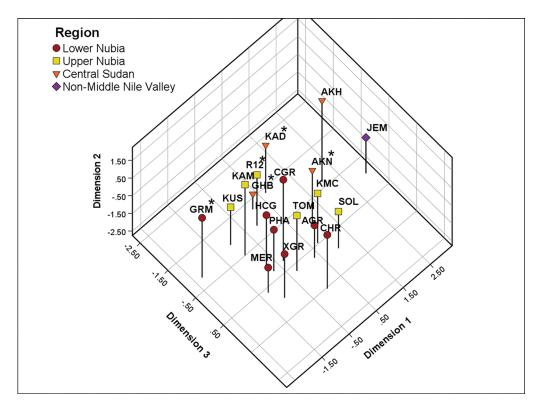


Figure 7. Multidimensional scaling of 25-trait MMD distances among dental samples. For sample codes, see Table 1. Asterisks denote Neolithic samples (figure by authors).

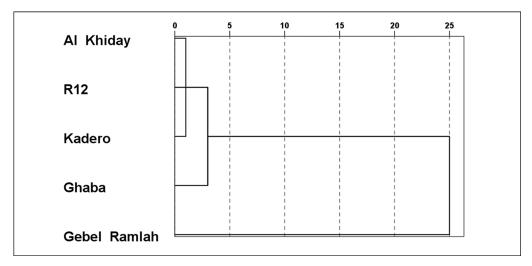


Figure 8. Single-linkage cluster dendrogram of 25-trait Neolithic inter-sample MMD distances (figure by authors).

from Lower Nubia (Gebel Sahaba; Irish 2005) but not a similarly dated sample from Central Sudan (Al Khiday; Irish & Usai 2021). Like that research, the results presented here support a north-south cline in dental trait expression. Traits associated with sub-Saharan populations including the presence of a seventh cusp on the lower first molar and a fifth cusp and/or Y-groove on the lower second molar (Irish 1993, 2013)—have a slightly higher presence percentage in Central Sudan and Jebel Moya. Following the removal of potentially confounding traits from the dataset, inter-region variation is discernible (Figure 7). This is not surprising given the role of the Nile River in north-south migrations throughout prehistory. Therefore, based on the most Middle Nile Valley samples compared to date, including those of Neolithic age, the results correspond with and support the cited dental and skeletal studies.

Nevertheless, the emphasis is on Neolithic affinities. So as asked, does archaeological evidence for overall cultural similarities—yet with regional differentiation—equate comparably to biological affinities? The hypothesis for Middle Nile Valley Neolithic origins in the Western Desert of Lower Nubia may also be testable, indirectly, as noted. It is indirect because no human remains dating to or before the sixth millennium BC were recovered at Bir Kiseiba, and the few from Nabta Playa (Wendorf & Schild 2001) are too incomplete. Instead, it would have to be assumed that individuals comprising the Gebel Ramlah sample are descendants, and so representative of peoples who putatively initiated said Pastoral Neolithic package. Of course, this link cannot be confirmed, so caution is warranted in interpretation. Still, Gebel Ramlah is just 20km from Nabta Playa and 80km from Bir Kiseiba, while timesuccessive local sites are culturally and functionally uniform (Wendorf *et al.* 1984; Wendorf & Schild 2001; Kobusiewicz *et al.* 2010).

In reference to the research question, broad cultural commonalities can be noted between Lower Nubian and more southerly Neolithic sites. Gatto (2021) characterises Neolithic groups of the Middle Nile Valley as segmented and mobile, displaying similarities in material culture across large distances, though some variation is apparent (Gatto 2011). Figures 6 and 7 show Gebel Ramlah as part of the overall group of Middle Nile Valley samples. But it differs significantly from Upper Nubian R12 and Central Sudanese El Ghaba, Kadero and Al Khiday, both in the 36- and 25-trait datasets (Tables 2, S2 & S4). Similarities are also reported in the material culture and practices at R12, the Northern Dongola Reach in general and, more particularly, Central Sudanese El Ghaba, Kadero and Al Khiday (Wendorf et al. 1984; Wetterstrom 1997; Wendorf & Schild 2001; Salvatori & Usai 2002; Irish et al. 2003; Gatto 2006; Kobusiewicz et al. 2010; Barich 2016; Salvatori et al. 2016). These four samples share low insignificant MMD distances when 36 dental traits are compared (Table S2). Yet with the 25 most discriminative traits El Ghaba is seen to differ significantly from R12 and Al Khiday, while the latter two and Kadero remain akin (Table 2 & Table S4). The Figure 8 dendrogram illustrates these inter- and intra-regional affinities. Thus, there do appear to be general parallels between cultural and biological variation, notably in the south.

Two scenarios may account for the differing dental morphology of the Lower Nubia and Upper Nubia/Central Sudan samples. First, it may be that Gebel Ramlah is not actually representative of the Lower Nubian Neolithic populace (Irish 2005, 2006, 2008; Irish & Usai 2021). As no other skeletal assemblages are available from this region and period for confirmation, we introduce an Egyptian sample from Badari (40 individuals; Irish 2006) as a quick test. Though from outside the study region and not Early Neolithic in date (*c.* 4400–4000

BC), Badari's potential Western Desert links are exemplified through similarities in grave construction, body position and burial offerings, although burials differ in orientation (head to the south, facing west) and do not contain caliciform beakers (Anderson 1992; Hendrickx & Vermeersch 2000). Like Gebel Ramlah, from which it is distinct (MMD Table S5), Badari too differs from El Ghaba and Kadero, but less so; of interest, it does not differ significantly from R12 and Al Khiday (MMD, Table S5). Therefore, while the clustering method is unable to specifically visualise these close relationships, it can be seen that Badari clusters nearer the Upper Nubian/Central Sudanese samples than does Gebel Ramlah in a second dendrogram (Figure S2). If not an artefact of some small trait samples (Irish 2006), perhaps Badari is more characteristic biologically of northern Neolithic populations. Further analyses await.

A second scenario takes the assumption that Gebel Ramlah (or Badari) is representative of the Lower Nubian Neolithic population. In this scenario, MMD differences from all, or some, of the southern samples may imply that cultural diffusion was a greater causal factor in the distribution of a shared Neolithic 'package' than the migration of populations. A similar process has been suggested for the emergence of the Neolithic Tradition in Egypt and Nubia (Wendorf & Schild 2001; Barich 2016) from a source location in the Levant (Price 2000; Pinhasi & Stock 2011), and to account for biological diversity in culturally similar Neolithic sites elsewhere in the world (e.g. Irish *et al.* 2017).

Diffusion of Neolithic cultural elements into the southern Middle Nile Valley is consistent with inter-regional artefact heterogeneity stressed earlier, including pottery, as ideas and practices change as they are passed on. Surface designs and fluting in caliciform beakers fluctuate between Gebel Ramlah and southern sites, particularly El Ghaba and Kadero. Intra-site variation is also seen in wider pottery production (compare images in Salvatori & Usai 2008; Kobusiewicz *et al.* 2010; Chłodnicki *et al.* 2011; Salvatori *et al.* 2016, 2018), in body position in burials and in grave construction and content. At Gebel Ramlah, individuals were typically buried flexed on their right side with heads to the west, facing south (again see Figure 3), though recent excavations have revealed exceptions. Individuals at R12 were also buried flexed, though mostly on their left side with heads to the west, facing north (Irish 2008). Variations between and within more southerly Neolithic cemeteries also occur (Salvatori 2008; Kobusiewicz *et al.* 2010; Chłodnicki *et al.* 2011; Krzyżaniak 2011; Salvatori *et al.* 2016, 2018).

Smaller variations in practices and artefacts mirror the closer affinities of the four Upper Nubian and Central Sudanese samples seen in the 36-trait dataset. The significant differences that emerge between El Ghaba and both R12 and Al Khiday in the 25-trait dataset could indicate a degree of reproductive isolation. Site R12 is approximately 400km north-west of El Ghaba and much further if travelling by river, but El Ghaba and Al Khiday (also Kadero) are much closer geographically. The El Ghaba site is slightly older than the others and was occupied for the longest period—5600–4300 BC (Salvatori *et al.* 2016) compared to *c.* 5300–3800 BC for the rest. Yet, all 25-trait MMD distances remain low ( $\leq$ 0.058), so there is nothing overt to substantiate the presence of two or more disparate populations between R12 and Al Khiday at 5600–3800 BC.

In considering this 1800-year period covered by all five Neolithic samples, it is apparent that chronology cannot be discounted as a factor in affinities, despite overall diachronic relatedness

<sup>©</sup> The Author(s), 2024. Published by Cambridge University Press on behalf of Antiquity Publications Ltd

#### Joel D. Irish & Jacek Kabaciński

since the twelfth millennium BC (Figures 6 & 7). Ideally, the Lower Nubian sample(s) would date to the sixth millennium BC or earlier, with increasingly younger samples collected sequentially from north to south to 'track' potential population movement. Instead, the site of Gebel Ramlah (and even Badari) is among the youngest of the sites included here, with the shortest date range, while the opposite is true for El Ghaba, the third most southerly site (Table 1). Such chronological asynchrony may explain further the distinctiveness of El Ghaba, which perhaps is more representative of the original local inhabitants than the younger sites of Kadero and Al Khiday, and Gebel Ramlah, which is potentially affected by extra-regional admixture given the evidence for transhumance (Wendorf & Schild 2001; Kobusiewicz et al. 2010) and its lengthy reproductive isolation from populations in the southern Middle Nile Valley. It does not, however, explain the similarities in dental morphology between Badari and both R12 and Al Khiday, which requires further consideration. Intra-site temporal variation could also be a factor; El Ghaba was occupied for 1300 years and there are at least two cultural phases spanning 1000 years at R12, though cultural changes at the latter are comparatively minimal (Salvatori & Usai 2008), while at Gebel Ramlah differences in body position and grave offerings in comparison with other contemporaneous cemeteries are evident.

# Conclusion

The null hypothesis that there are no significant differences in dental morphology between one or more of the Neolithic samples from the Middle Nile Valley can be rejected. This supports the question of whether overall cultural similarities, though with regional differentiation, equate to comparable biological variation between Lower Nubia, Upper Nubia, and Central Sudan. Analysis of ASUDAS traits shows that biological affinities among Neolithic populations from Upper Nubia and Central Sudan are more nuanced and close biological (and cultural) parallels cannot be entirely ruled out. A scenario involving the southward spread of the Pastoral Neolithic through population migrations from a Western Desert origin is neither fully supported nor fully rejected by the available data, and a degree of cultural diffusion may be implied. Further work with dental and other bioarchaeological data and the compilation of cross-region chronologies is necessary to better understand Neolithic populations across the Middle Nile Valley, but the work presented here provides useful insights for ongoing study. More broadly, this work reaffirms the need for joint consideration of archaeological and biological evidence when researching ancient populations, and serves as a reminder that the inability to obtain ancient DNA does not necessarily preclude analyses of relatedness.

#### Acknowledgements

Thanks are extended to all individuals at institutions in Table 1 where the data were collected. We are indebted to the anonymous reviewers for their useful comments.

#### Funding statement

First author data collection was supported by the National Science Foundation (BNS-9013942, BNS-0104731), the Institute for Bioarchaeology, the American Museum

of Natural History and, for both authors, the National Science Centre, Poland (2017/25/B/HS3/03928).

#### Online supplementary material (OSM)

To view supplementary material for this article, please visit https://doi.org/10.15184/aqy. 2024.199 and select the supplementary materials tab.

### References

- ALDENDERFER, M.S. & R.K. BLASHFIELD. 1984. *Cluster analysis*. Beverly Hills (CA): Sage.
- ANDERSON, W. 1992. Badarian burials: evidence of social inequality in Middle Egypt during the Early Predynastic Era. *Journal of the American Research Center in Egypt* 29: 51–66. https://doi.org/10.2307/40000484
- BARICH, B. 2016. The introduction of Neolithic resources to North Africa: a discussion in light of the Holocene research between Egypt and Libya. *Quaternary International* 410: 198–216. https://doi.org/10.1016/j.quaint.2015.11.138
- 2021. Rethinking the north African Neolithic: the multifaceted aspects of a long-lasting revolution, in J.M. Rowland, G. Lucarini & G.J. Tassie (ed.) *Revolutions. The Neolithisation of the Mediterranean Basin: the transition to food-producing economies in north Africa, southern Europe, and the Levant:* 19–43. Berlin: Topoi.
- BRASS, M. et al. 2019. New findings on the significance of Jebel Moya in the eastern Sahel. Azania Archaeological Research in Africa 54: 425–44.

https://doi.org/10.1080/0067270X.2019. 1691845

- BUIKSTRA, J.E. & R.E. SCOTT. 2009. Key concepts in identity studies, in K.J. Knudson & C.M. Stojanowski (ed.) *Bioarchaeology and identity in the Americas*: 24–55. Gainesville: University Press of Florida.
- BUZON, M.R. 2006. Biological and ethnic identity in New Kingdom Nubia: a case study from Tombos. *Current Anthropology* 47: 683–95. https://doi.org/10.1086/506288
- 2011. Nubian identity in the Bronze Age: patterns of cultural and biological variation. *Bioarchaeology* of the Near East 5: 19–40.
- CALCAGNO, J.M. 1989. *Mechanisms of human dental reduction* (University of Kansas Publications in Anthropology 18). Lawrence: University of Kansas.

CARLSON, D.S. & D.P. VAN GERVEN. 1979. Diffusion, biological determinism, and biocultural adaptation in the Nubian corridor. *American Anthropologist* 81: 561–80. https://doi.org/10.1525/aa.1979.81.3.02a00030

- CHŁODNICKI, M. 1984. Pottery from the Neolithic settlement at Kadero (central Sudan), in L. Krzyżaniak & M. Kobusiewicz (ed.) Origin and early development of food-producing cultures in north-eastern Africa: 337–42. Poznań: Poznań Archaeological Museum.
- CHŁODNICKI, M., M. KOBUSIEWICZ & K. KROEPER (ed.). 2011. *The Lech Krzyżaniak excavations in the Sudan: Kadero*. Poznań: Poznań Archaeological Museum.
- CZEKAJ-ZASTAWNY, A., T. GOSLAR, J.D. IRISH & J. KABACIŃSKI. 2018. Gebel Ramlah—a unique newborns' cemetery of the Neolithic Sahara. *African Archaeological Review* 35: 393–405. https://doi.org/10.1007/s10437-018-9307-1
- GATTO, M.C. 2006. Prehistoric Nubian ceramic traditions: origin, development and spreading trajectories, in I. Caneva & A. Roccati (ed.) Acta Nubica. Proceedings of the X International Conference of Nubian Studies: 103–106. Roma: Libreria dello Stato.
- 2011. The relative chronology of Nubia. Archeo-Nil 21: 81–100.
- 2019. The later prehistory of Nubia in its interregional setting, in D. Raue (ed.) *Handbook* of ancient Nubia: 259–92. Berlin: Walter de Gruyter.
- 2021. The Neolithisation process in Nubia: new and old data, in J.M. Rowland, G. Lucarini & G.J. Tassie (ed.) *Revolutions. The Neolithisation of* the Mediterranean Basin: the transition to food-producing economies in north Africa, southern Europe, and the Levant: 141–56. Berlin: Topoi.
- GREENE, D.L., G.H. EWING & G.J. ARMELAGOS. 1967. Dentition of a Mesolithic population from Wadi Halfa, Sudan. *American Journal of Physical*

<sup>©</sup> The Author(s), 2024. Published by Cambridge University Press on behalf of Antiquity Publications Ltd

Anthropology 27: 41–56. https://doi.org/10.1002/ajpa.1330270107

- HENDRICKX, S. & P. VERMEERSCH. 2000. Prehistory: from the Palaeolithic to the Badarian culture, in I. Shaw (ed.) The Oxford history of ancient Egypt: 17–43. New York: Oxford University Press.
- HIGGINS, D., T.E. HUGHES, H. JAMES & G.C. TOWNSEND. 2009. Strong genetic influence on hypocone expression of permanent maxillary molars in South Australian twins. *Dental Anthropology Journal* 22: 1–7. https://doi.org/10.26575/daj.v22i1.83
- HUGHES, T.E. & G.C. TOWNSEND. 2011. Twin studies of dental crown morphology: genetic and environmental determinants of the cusp of Carabelli. Presentation for the 15th International Symposium on Dental Morphology, Newcastle, UK, 24–27 August 2011.
- 2013. Twin and family studies of human dental crown morphology: genetic, epigenetic, and environmental determinants of the modern human dentition, in G.R. Scott & J.D. Irish (ed.) Anthropological perspectives on tooth morphology: genetics, evolution, variation: 31–68. Cambridge: Cambridge University Press.

https://doi.org/10.1017/CBO9780511984464.003

- IRISH, J.D. 1993. Biological affinities of late Pleistocene through modern African aboriginal populations: the dental evidence. Unpublished PhD dissertation, Arizona State University.
- 2005. Population continuity vs. discontinuity revisited: dental affinities among late Paleolithic through Christian-era Nubians. *American Journal* of *Physical Anthropology* 128: 520–35. https://doi.org/10.1002/ajpa.20109
- 2006. Who were the ancient Egyptians? Dental affinities among Neolithic through postdynastic peoples. *American Journal of Physical Anthropology* 129: 529–43.

https://doi.org/10.1002/ajpa.20261

- 2008. A dental assessment of biological affinity between inhabitants of the Gebel Ramlah and R12 Neolithic sites, in Z. Sulgostowska & A.J. Tomaszewski (ed.) *Man – millennia – environment: studies in honour of Professor Romuald Schild*: 45–52. Warsaw: Institute of Archaeology and Ethnology, Polish Academy of Sciences.
- 2010. The mean measure of divergence: its utility in model-free and model-bound analyses relative to the Mahalanobis D<sup>2</sup> distance for nonmetric traits. *American Journal of Human Biology* 22: 378–95. https://doi.org/10.1002/ajhb.21010

- 2013. Afridonty: the "Sub-Saharan African Dental Complex" revisited, in G.R. Scott & J.D. Irish (ed.) Anthropological perspectives on tooth morphology: genetics, evolution, variation: 278–95. Cambridge: Cambridge University Press.
- IRISH, J.D. & L. KONIGSBERG. 2007. The ancient inhabitants of Jebel Moya redux: measures of population affinity based on dental morphology. *International Journal of Osteoarchaeology* 17: 138–56. https://doi.org/10.1002/0a.868

IRISH, J.D. & D. USAI. 2021. The transition from hunting–gathering to agriculture in Nubia: dental evidence for and against selection, population continuity and discontinuity. *Proceedings of the Royal Society B* 288. https://doi.org/10.1098/rspb.2021.0969

IRISH, J.D., M. KOBUSIEWICZ, R. SCHILD & F. WENDORF. 2003. Neolithic tooth replacement in two secondary burials from southern Egypt. *Journal of Archaeological* 

```
Science 30: 281–85.
https://doi.org/10.1006/jasc.2002.0835
```

- IRISH, J.D., K.T. LILLIOS, A.J. WATERMAN & A.M. SILVA. 2017. "Other" possibilities? Assessing regional and extra-regional dental affinities of populations in the Portuguese Estremadura to explore the roots of Iberia's Late Neolithic-Copper Age. *Journal of Archaeological Science: Reports* 11: 224–36. https://doi.org/10.1016/j.jasrep.2016.12.003
- IRISH, J.D., A. MOREZ, L. GIRDLAND FLINK, E.L. PHILLIPS & G.R. SCOTT. 2020. Do dental nonmetric traits actually work as proxies for neutral genomic data? Some answers from continental- and global-level analyses. *American Journal of Physical Anthropology* 172: 347–75. https://doi.org/10.1002/ajpa.24052
- KABACIŃSKI, J., A. CZEKAJ-ZASTAWNY & J.D. IRISH. 2019. The Neolithic of Gebel Ramlah, vol. 1: cemetery for newborns. Poznań: Wydawnictwo Instytutu Archeologii i Etnologii.
- KABACIŃSKI, J. *et al.* 2023. Combined prehistoric expedition's radiocarbon and luminescence measurements associated with Gebel Ramlah in the southern western desert of Egypt, in
  - J. Kabaciński, M. Winiarska-Kabacińska &

J. Chłodnicki (ed.) Society and subsistence in the prehistory of northeastern Africa. Papers in honour of Romuald Schild (Studies in African Archaeology 17): 271–77. Poznań: Muzeum Archeologiczne w Poznaniu, Instytut Archeologii i Etnologii.

<sup>©</sup> The Author(s), 2024. Published by Cambridge University Press on behalf of Antiquity Publications Ltd

- KNUDSON, K.J. & C.M. STOJANOWSKI. 2008. New directions in bioarchaeology: recent contributions to the study of human social identities. *Journal of Archaeological Research* 16: 397–432. https://doi.org/10.1007/s10814-008-9024-4
- KOBUSIEWICZ, M. 2011. Conclusions, in M. Chłodnicki, M. Kobusiewicz & K. Kroeper (ed.) *The Lech Krzyżaniak excavations in the Sudan: Kadero*: 409–416. Poznań: Poznań Archaeological Museum.
- KOBUSIEWICZ, M., J. KABACIŃSKI, R. SCHILD, J.D. IRISH & F. WENDORF. 2004. Discovery of the first Neolithic cemetery in Egypt's western desert. *Antiquity* 78: 566–78.
- https://doi.org/10.1017/S0003598X00113225 Kobusiewicz, M., J. Kabaciński, R. Schild,
- J.D. IRISH, M.C. GATTO & F. WENDORF. 2010. Gebel Ramlah: Final Neolithic cemeteries from the western desert of Egypt. Poznań: Institute of Archaeology and Ethnology, Polish Academy of Sciences.
- KRUSKAL, J.B. & M. WISH. 1978. *Multidimensional scaling*. Beverly Hills (CA): Sage.
- KRZYŻANIAK, A. 2011. Neolithic cemetery, in M. Chłodnicki, M. Kobusiewicz & K. Kroeper (ed.) *The Lech Krzyżaniak excavations in the Sudan: Kadero*: 57–198. Poznań: Poznań Archaeological Museum.
- LINSEELE, V. 2021. Early livestock in Egypt: archaeozoological evidence, in J.M. Rowland, G. Lucarini & G.J. Tassie (ed.) *Revolutions. The Neolithisation of the Mediterranean Basin: the transition to food-producing economies in north Africa, southern Europe, and the Levant:* 59–68. Berlin: Topoi.
- MARTIN, N. *et al.* 2024. From hunter-gatherers to food producers: new dental insights into the Nile Valley population history (Late Paleolithic–Neolithic). *American Journal of Biological Anthropology* 184. https://doi.org/10.1002/ajpa.24948
- PAUL, K.S., C.M. STOJANOWSKI, T. HUGHES, A. BROOK & G.C. TOWNSEND. 2020. Patterns of heritability across the human diphyodont dental complex: crown morphology of Australian twins and families. *American Journal of Physical Anthropology* 172: 447–61. https://doi.org/10.1002/ajpa.24019
- PINHASI, R. & J.T. STOCK (ed.). 2011. *Human bioarchaeology of the transition to agriculture*. New York: John Wiley & Sons.

- PRICE, T.D. 2000. *Europe's first farmers*. Cambridge: Cambridge University Press.
- SALVATORI, S. 2008. Social structure of the R12 population: some hypotheses, in S. Salvatori & D. Usai (ed.) A Neolithic cemetery in the Northern Dongola Reach: excavations at Site R12: 9–19. London: Sudan Archaeological Research Society.
- SALVATORI, S. & D. USAI. 2002. Graves with caliciform beakers at the Neolithic cemetery of R12 in the Northern Dongola Reach (Kawa, Sudan). *Rivista di Archeologia* 26: 5–7.
- SALVATORI, S. & D. USAI (ed.). 2008. A Neolithic cemetery in the Northern Dongola Reach: excavations at Site R12. London: Sudan Archaeological Research Society.
- SALVATORI, S. & D. USAI. 2019. The Mesolithic and Neolithic in Sudan, in D. Raue (ed.) *Handbook of* ancient Nubia: 171–93. Berlin: Walter de Gruyter.
- SALVATORI, S., D. USAI & Y. LECOINTE (ed.). 2016. Ghaba: an Early Neolithic cemetery in central Sudan. Frankfurt am Main: Africa Magna.
- SALVATORI, S., D. USAI & A. ZERBONI. 2018. New evidence from the prehistoric sites at Al Khiday and Al Jamrab, Central Sudan, in J. Kabaciński, M. Chlodnicki, M. Kobusiewicz & M. Winiarska-Kabacinska (ed.) Desert and the Nile. Prehistory of the Nile basin and the Sahara. Papers in honour of Fred Wendorf: 71–94. Poznań: Poznań Archaeological Museum.
- SANADA, S. 2023. Prehistoric Nubian ceramic tradition: spreading trajectories into Egypt, in J. Kabaciński, M. Winiarska-Kabacińska & J. Chłodnicki (ed.) Society and subsistence in the prehistory of northeastern Africa. Papers in honour of Romuald Schild (Studies in African Archaeology 17): 251–67. Poznań: Muzeum Archeologiczne w Poznaniu, Instytut Archeologii i Etnologii.
- SAWCHUK, E.A. 2021. Ancient DNA, in D.T. Potts, E. Harkness, J. Neelis & R.J. McIntosh (ed.) *The Encyclopedia of ancient history: Asia and Africa*: 1–9. New York: Wiley-Blackwell. https://doi.org/10.1002/9781119399919. eahaa00606
- SCOTT, G.R. & J.D. IRISH. 2017. *Human tooth crown and root morphology*. Cambridge: Cambridge University Press.
- SOFAER, J.R. 2006. *The body as material culture: a theoretical osteoarchaeology*. Cambridge: Cambridge University Press.
- Stojanowski, C.M., K.S. Paul, A.C. Seidel, W.N. Duncan & D. Guatelli-Steinberg.

2019. Quantitative genetic analyses of postcanine morphological crown variation. *American Journal of Physical Anthropology* 168: 606–631. https://doi.org/10.1002/ajpa.23778

USAI, D. 2020. From foraging to food producing.

- The Mesolithic and Neolithic of the Middle Nile Valley, in G. Emberling & B.B. Williams (ed.) *The Oxford handbook of ancient Nubia*: 101–123. New York: Oxford University Press.
- WENDORF, F. & R. SCHILD. 2001. Holocene settlement of the Egyptian Sahara. Vol. 1: the archaeology of

*Nabta Playa*. New York: Kluwer Academic/ Plenum.

https://doi.org/10.1007/978-1-4615-0653-9

- WENDORF, F., R. SCHILD & A.E. CLOSE (ed.). 1984. Cattle keepers of the eastern Sahara: the Neolithic of Bir Kiseiba. Dallas (TX): Southern Methodist University.
- WETTERSTROM, W. 1997. Nile Valley: pre-agricultural cultures, in J.O. Vogel (ed.) Encyclopedia of precolonial Africa: archaeology, history, languages, cultures, and environments: 386–88. Walnut Creek (CA): Alta Mira.