

LJMU Research Online

Sanderson, JL, Wang, J, Vitikainen, EIK, Cant, MA and Nichols, HJ

Banded mongooses avoid inbreeding when mating with members of the same natal group

https://researchonline.ljmu.ac.uk/id/eprint/1859/

Article

Citation (please note it is advisable to refer to the publisher's version if you intend to cite from this work)

Sanderson, JL, Wang, J, Vitikainen, EIK, Cant, MA and Nichols, HJ (2015) Banded mongooses avoid inbreeding when mating with members of the same natal group. MOLECULAR ECOLOGY, 24 (14). pp. 3738-3751. ISSN 0962-1083

LJMU has developed LJMU Research Online for users to access the research output of the University more effectively. Copyright © and Moral Rights for the papers on this site are retained by the individual authors and/or other copyright owners. Users may download and/or print one copy of any article(s) in LJMU Research Online to facilitate their private study or for non-commercial research. You may not engage in further distribution of the material or use it for any profit-making activities or any commercial gain.

The version presented here may differ from the published version or from the version of the record. Please see the repository URL above for details on accessing the published version and note that access may require a subscription.

For more information please contact researchonline@ljmu.ac.uk

Banded mongooses avoid inbreeding when mating with members of the same natal group.

4 Authors:

5 Jennifer L Sanderson¹, Jinliang Wang², Emma I K Vitikainen¹, Michael A Cant¹, & Hazel J Nichols³

6

3

- 7 1. College of Life and Environmental Sciences, University of Exeter (Penryn Campus), Penryn,
- 8 Cornwall, TR10 9FE, UK
- 9 2. Institute of Zoology, Zoological Society of London, Regent's Park, London, NW1 4RY, UK
- 3. School of Natural Science and Psychology, Liverpool John Moores University, Liverpool, L3 3AF, UK.
- 11 Keywords: inbreeding avoidance, dispersal, cooperative breeding, breeding systems

12

- 13 Corresponding Authors:
- 14 Michael A Cant; College of Life and Environmental Sciences, University of Exeter (Penryn Campus), Penryn,
- 15 Cornwall, TR10 9FE, UK; M.A.Cant@exeter.ac.uk
- 16 Hazel J Nichols; School of Natural Science and Psychology, Liverpool John Moores University,
- 17 Liverpool, L3 3AF, UK; H.J.Nichols@ljmu.ac.uk

18

19 Running title: Inbreeding avoidance in wild banded mongooses

20 Abstract

21

22

23

24

25

26

27

28

29

30

31

32

33

34

35

36

37

38

39

Inbreeding and inbreeding avoidance are key factors in the evolution of animal societies, influencing dispersal and reproductive strategies which can affect relatedness structure and helping behaviours. In cooperative breeding systems, individuals typically avoid inbreeding through reproductive restraint and/or dispersing to breed outside their natal group. However, where groups contain multiple potential mates of varying relatedness, strategies of kin recognition and mate choice may be favoured. Here, we investigate male mate choice and female control of paternity in the banded mongoose (Mungos mungo), a cooperatively-breeding mammal where both sexes are often philopatric and mating between relatives is known to occur. We find evidence suggestive of inbreeding depression in banded mongooses, indicative of a benefit to avoiding breeding with relatives. Successfully breeding pairs were less related than expected under random mating, which appeared to be driven by both male choice and female control of paternity. Male banded mongooses actively guard females to gain access to mating opportunities, and this guarding behaviour is preferentially directed towards less closely related females. Guard-female relatedness did not affect the guard's probability of gaining reproductive success. However, where mate-guards are unsuccessful they lose paternity to males that are less related to the females than themselves. Together our results suggest that both sexes of banded mongoose use kin discrimination to avoid inbreeding. Although this strategy appears to be rare among cooperative breeders, it may be more prominent in species where relatedness to potential mates is variable, and/or where opportunities for dispersal and mating outside of the group are limited.

Introduction

40

41

42

43

44

45

46

47

48

49

50

51

52

53

54

55

56

57

58

59

60

61

62

63

64

Breeding between relatives leads to inbreeding depression through an increase in offspring homozygosity and a decrease in fitness (Charlesworth & Charlesworth 1987; Frankham 1995; Keller & Waller 2002), hence inbreeding avoidance is widespread (Pusey & Wolf 1996). The likelihood of encountering relatives as potential mates is particularly high in stable and/or isolated populations such as those of cooperative breeders which live in extended-family groups. For cooperative breeders, within-group relatedness is particularly high in groups where there is a single dominant breeding pair, since in this case natal individuals are mostly first order relatives (e.g. meerkats; Figure 1^{a,c}). Here, inbreeding is most commonly avoided through sex-biased philopatry: members of one sex disperse in order to breed elsewhere while members of the other sex remain in their natalgroup, preferentially breeding with immigrants or members of neighbouring groups (e.g. meerkats: O'Riain et al. 2000; Young et al. 2007; pied babblers: Nelson-Flower et al. 2012; purplecrowned fairy-wrens: Kingma et al. 2013; see reviews in Koenig & Haydock 2004; Lukas & Cluttonbrock 2011). However, in many species, groups contain multiple breeders of both sexes (Hodge 2009), and the degree of relatedness between natal individuals may range from very low (close to zero) to very high (0.5 or higher) (e.g. banded mongooses; Figure 1^{b,d}). These circumstances might favour the evolution of kin discrimination systems which allow individuals to reproduce within their natal group and yet avoid breeding with siblings or other close relatives. The benefits of inbreeding avoidance will typically differ for male and female breeders because of sex differences in reproductive investment; in particular the energetic and opportunity costs of producing poor quality offspring (Trivers 1972; Waser et al. 1986; Haig 1999). In mammals, the high costs of gestation and lactation for females mean that females could gain substantial benefits from inbreeding avoidance, and may be under particularly strong selection to evolve mechanisms that allow them to prevent fertilisation by close male kin, for example, by rejecting mating attempts or influencing the outcome of sperm competition (Hosken & Blanckenhorn 1998; Tregenza & Wedell

2002). Where male reproductive investment is low, male inbreeding avoidance may be expected where mates are encountered simultaneously (Kokko & Ots 2006; Edward & Chapman 2011). However, in species where males invest heavily in courtship, mating, or parental care they may also experience substantial costs of inbreeding, and could also gain from channelling reproductive investment toward unrelated females even when encountered sequentially. It is important to note, however, that inbreeding is not always costly (Waser et al. 1986) or avoided (Olson et al. 2012) and individuals may in fact preferentially mate with relatives if it increases inclusive fitness (Puurtinen 2011; Szulkin et al. 2013). Though male mate choice has received growing attention in recent years (Lihoreau et al. 2008; Edward & Chapman 2011; Lemaître et al. 2012), little is known about the importance of, and possible interaction between, male and female mate choice strategies in inbreeding avoidance within social groups. Investigating this question requires the study of systems in which male mating effort and the level of female control over paternity can be readily observed and quantified.

Here we investigate male mate choice and female control of paternity as potential mechanisms of within-group inbreeding avoidance in a wild population of banded mongooses (*Mungos mungo*). Banded mongooses are cooperative breeders that live in stable groups of 5 – 30 individuals in which both sexes often breed within their natal group and many remain as breeders within their natal group for their whole lives (Nichols et al. 2010; Cant et al. 2013). Within groups of banded mongooses, multiple (1-10) females enter oestrous synchronously, typically in the same week (Hodge, Bell, and Cant 2011). Females usually carry 3 foetuses per term (Cant 2000) but give birth synchronously (usually on the same day; Hodge et al. 2009) which creates large communal litters of up to 30 pups (Gilchrist 2006) which are then cared for communally by the whole group (Cant 2003). During group-oestrus each female is followed closely by one or more mate-guards for periods of up to several days (Nichols et al. 2010). This mate-guarding increases the chances of successful mating, but females often reject the mating attempts of mate-guardsand non-mate guards still gain a share of paternity through sneak mating events with guarded females (Cant 2000; Nichols et al. 2010).

Females have been observed to mate with multiple males (up to 5) in a single breeding attempt (Cant 2000), and are often guarded by different males in consecutive breeding attempts (Nichols et al. 2010). The consequence of these behaviours (and philopatry of both sexes) is substantial withingroup variation in pairwise relatedness between males and females of breeding age (Figure 2).

91

92

93

94

95

96

97

98

99

100

101

102

103

104

105

106

107

108

109

110

111

112

113

114

115

When female banded mongooses do leave their natal group they do so in single-sex cohorts following forced evictions from older, more dominant females (Cant et al. 2001). Males also leave in single-sex cohorts but can do so either voluntarily or following an eviction (Cant et al. 2013). 13% and 12% of males and females have been observed to leave their natal group, respectively (Cant et al. 2013). New groups form when a cohort of dispersing males fuses with a cohort of females from a different natal group, either by taking over a new group and evicting all current males or (if both single-sex cohorts have left their natal territory) by establishing a new territory. Migration between established groups is virtually absent with only 3 cases recorded in 18 groups over a period of 12 years (Cant et al. 2013). Though mating is skewed towards older individuals, both male and female banded mongooses are capable of breeding at one year of age (Cant 2000; Nichols et al. 2010) and do so often in the presence of their own parents. Females regularly conceive to close-relatives including fathers and brothers (27% concieving to a male related by 0.25 or more; Nichols et al. 2014). However, whether they do this less often than expected under random mating (as would be the case if males and/or females exercise inbreeding avoidance) remains unclear. In the current study we use a combination of behavioural and genetic data to investigate patterns of male mate choice and female control of paternity to determine if banded mongooses exercise any inbreeding avoidance strategies. Specifically, we address 4 questions: (1) Is there evidence of costs associated with inbreeding in banded mongooses? (2) Is there evidence of inbreeding avoidance in banded mongooses? (3) Is there evidence that males avoid inbreeding by directing mating effort towards unrelated females? (4) Is there evidence that females avoid inbreeding through rejecting related mating partners?

117

118

119

120

121

122

123

124

125

126

127

128

129

130

131

132

133

134

135

136

137

138

139

Materials and Methods

Study site and data collection

Behavioural and genetic data were collected from wild mongooses inhabiting the Mweya Peninsula, Queen Elizabeth National Park, Uganda (0°12'S, 27°54'E) between May 1997 and September 2013. Details of vegetation and climate are available elsewhere (Cant et al. 2013). All individuals in the population were habituated to the presence of human observers at 2 – 4 m, allowing the collection of detailed behavioural data without any measureable effect of observer presence. Groups were visited every 2 - 4 days to collect behavioural and life history data. Accurate ages (± 2 days) were known for the majority (90%) of the population. Where accurate ages were not known (e.g. for immigrants or new groups), individuals were simply classified as pups, juveniles or adults according to their size, body mass and/or tooth wear (note that the majority of analyses were limited to adults) (Cant, 2000). This research was carried out under licence from the Uganda National Council for Science and Technology and all procedures were approved by the Uganda Wildlife Authority. One or two individuals within each group were fitted with a radio collar weighing 27 g (Sirtrack Ltd., New Zealand) with a 20 cm whip antenna (Biotrack Ltd., UK). All individuals within the population were marked, either with a unique shave pattern on their back or with a colour coded plastic collar. Young individuals (aged less than 6 months) were marked using commercially available blonde hair dye (L'Oreal, UK) to create a unique pattern on their backs. Pups were trapped within two weeks of emerging from the den (aged 30 – 50 days) and all individuals within the population were trapped every 3 – 6 months to maintain collars and shave/hair-dye patterns. Individuals were trapped using box traps (67 x 23 x 23 cm; Tomahawk Live Trap Co., Tomahawk, WI, USA) and anaesthetised using isoflurane applied through a silicon face mask or (for individuals < 6 months old) using intramuscular injections of 1mg/kg of ketamine and 0.8mg/kg of medetomidine, followed by an injection of

0.8mg/kg of atapamezol after handling (further details of trapping protocol are given elsewhere; ketamine: Hodge 2007; isoflurane: Jordan et al. 2010).

On first capture, permanent identification was made possible using either a uniquely coded tattoo or a pit tag (TAG-P-122IJ, Wyre Micro Design Ltd., UK). A 2 mm skin sample for genetic analysis was collected from the end of the tail using sterile surgical scissors. This process caused little or no bleeding. After sample collection, the end of the tail was treated with a dilute solution of potassium permanganate to reduce the chances of infection. This trapping protocol was used over 8000 times during the course of study and genetic samples collected from 1786 individuals without any adverse effects.

Observations of mating behaviour

Groups were visited daily during 211 group oestrus periods between April 2003 and September 2013 for observations of mating behaviour. The 'group oestrous' period (i.e. the time from the first to the last day on which mating and mate-guarding was observed in a particular breeding attempt) lasted 3.1 ± 0.1 days (mean \pm S.E., from 211 oestrous periods). During group oestrus each female is closely followed and guarded by a single male 'mate-guard' for periods that last from several hours to several consecutive days. Mate guards defend their associated female from attempts to mate by other males by snapping, lunging, and pouncing towards approaching males (Nichols *et al.* 2010). These mate guarding behaviours are conspicuous and are easy to identify (Cant 2000). During each observation session (1 – 5 hours; 1-2 sessions per day) all males in the group were classified as mate-guards or non-mating males (Cant 2000; Nichols et al. 2010) based on whether or not they engaged in mate guarding behaviors during the observation session. For mate guarding males, the identity of their guarded female was also recorded.

Genetic analysis

164

165

166

167

168

169

170

171

172

173

174

175

176

177

178

179

180

181

182

183

184

185

186

187

DNA was extracted from tail-tips by lysis with ProteinaseK, followed by phenol-chloroform purification (Sambrook, Fritsch & Maniatis, 1989) or using DNA extraction kits (Qiagen® Tissue and Blood Kit). Samples were genotyped at up to 43 microsatellite loci, isolated from a variety of carnivore species, including the banded mongoose. Genotyping was conducted following (Nichols, et al., 2010) or (post-2010) using multiplex PCRs (Qiagen® Multiplex PCR Kit, UK) with fluorescentlabelled forward primers and were visualised through fragment size analysis on an ABI 3730 DNA Analyzer. PCR conditions followed the Qiagen® Multiplex PCR Kit recommendations (but were conducted in 12µl reactions), with an annealing temperature of 57°C. Full details of the 43 microsatellites used in this study alongside primer sequences, multiplex sets, and PCR conditions are given in the supporting information (SI1.1) Deviations from Hardy-Weinberg equilibrium (HWE) and linkage disequilibrium (LD) were tested using Genepop 4.3 (Raymond & Rousset, 1995; Rousset2008). When tests were carried out on the full dataset 33/43 loci and 826/903 pairs of loci were found to deviate from HWE and LD, respectively (see SI1.1; table SI1.1.4). However, when tests were carried out on 300 randomised subpopulations of non-relatives, no loci or pairs of loci were found to consistently deviate from HWE or LD (see SI1.1; tables SI1.1.4 & SI1.1.5). All loci were manually checked for sex-linkage by comparing a subset of male and female genotypes. Full details of allele frequencies as well as expected and observed heterozygosity values are given in the supporting information (SI2). We generated a 9-generation deep pedigree using familial relationships within the banded mongoose research project study population inferred using field observations, individual genotypes, and two freely available programs; MasterBayes 2.51 (Hadfield et al. 2006), which was implemented in R 3.1.1 (R Core Team, 2013), and COLONY 2.0.5.7 (Jones & Wang 2010). Full details of pedigree construction are given in the supporting information (SI1.2).

In brief, we first used MasterBayes (Hadfield et al. 2006) to assign parents to 2633 individuals classified as offspring (i.e. individuals that were observed being born into the population, 2633 from a total of 2878 individual recorded in the population), of which 1593 were genotyped. All females (aged > 6 months) present in the offspring's natal group at birth were included as candidate mothers and all males (aged > 6 months) present in the study population at conception were included as candidate fathers to allow for extra-group mating. We also included the following phenotypic predictors of parentage: whether or not a female was recorded as giving birth, if a male was in the offspring's natal group prior to birth, and the age and quadratic age of both males and females. The numbers of unsampled candidate mothers and fathers were estimated in the parentage assignment model. Genotyping error rates were calculated manually from samples that were genotyped in duplicate following Hoffman & Amos (2005). Allele frequencies were calculated in Cervus 3.0.7 (Kalinowski et al. 2007) using the full genotype data set. These genotyping error rates and allele frequencies were provided in the model specification. The Markov chain Monte Carlo estimation chain was run for 1,500,000 iterations with a thinning interval of 500, and a burn-in of 500,000. No further prior distributions were specified and default improper priors were used. Successive samples from the posterior distribution had low autocorrelation (r < 0.01).

188

189

190

191

192

193

194

195

196

197

198

199

200

201

202

203

204

205

206

207

208

209

210

211

Secondly, sibships were constructed in COLONY (Jones & Wang 2010) by partitioning all 1787 genotyped individuals (including offspring, founders, and immigrants) into full- and half-sibship groups with or without parentage assignments, using a maximum likelihood method. The same candidate parent criteria were used as above to generate candidate father list, candidate mother list, paternal exclusion list and maternal exclusion list as input into Colony. No maternal or paternal sibships were excluded. A weak sibship prior of 1.5 for both maternal and paternal average sibship size was included to limit false-positive sibship assignments, and the probabilities that the true mother and father were in the candidate lists were both set as 0.8 (see figure \$2.1).

Parentage assignment was accepted with ≥ 0.8 probability in both MasterBayes and Colony. MasterBayes parentage assignments were accepted first (1474 assigned maternities and 1397 assigned maternities, note that no ungenotyped individuals were confidently assigned parentage) and Colony parentage assignments were then added where MasterBayes had failed to assign parentage (a further 29 maternities and 45 paternities). Note that of the 1200and 1029 cases in which both MasterBayes and Colony assigned maternity and paternity, only 55 and 69 were mismatched, respectively. Following this, we used the full-sibships assigned using Colony to infer maternity and paternity to a further 67 and 34 offspring, respectively (see supporting information for further details; SI1.2). These assignment rules allowed us to infer a 9-generation deep pedigree which includes 1570 maternities and 1476 paternities.

Using the same panel of genetic markers for parentage assignment and for calculating levels of relatedness has been shown to bias paternity assignments towards unrelated fathers in some cases (Wang 2010). We minimised the probability of encountering such biases by using a large panel of markers for parentage analysis (43 microsatellites) which allowed for high confidence of parentage assignment in almost all cases; of the 1083 offspring genotyped during the period of behavioural observations (between April 2003 and September 2013), 986 and 955 (91% and 88%) were assigned paternity at \geq 0.8 and \geq 0.95, PubMed respectively (see supporting information 1.3 for further details of testing for biases in parentage assignment). Furthermore, where possible, we verified our genetic data using behavioural observations of mate-guarding patterns, which are not subject to such biases.

Statistical analyses

1. Is there evidence of costs associated with inbreeding in banded mongooses?

To test for possible costs associated with inbreeding in banded mongooses we modelled its effect on two variables which are likely to be associated with fitness: yearling body mass and survival to 1 year.

Pedigree-based inbreeding coefficients (F) were available for 1001 individuals (with assigned parents) born between March 2003 and September 2013. In total, 425 of the individuals included in these analyses had non-zero inbreeding coefficients.

Overall, 777 observations of body mass were available from 210 yearlings (aged between 350 and 370 days) from 79 breeding attempts and 9 social groups. This yearling body mass was fitted as a response in a GLMM with inbreeding coefficient as the main predictor of interest along with age in days to control for differences in age at measurement. Further to this, data on survival to 1 year of age was available for 839 individuals from 183 breeding attempts in 13 social groups. This survival to independence was fitted as a binomial response in a GLMM, again with inbreeding coefficient as the main predictor of interest. Mean daily rainfall in the 30 days prior to birth, maternal age (months), the number of pups born in the same litter as the observed individual, and group size at the time of birth (number of individuals aged > one year) were also fitted as fixed effects in both models to control for their possible effects on both response traits. Social group, breeding attempt, maternal identity and paternal identity were fitted as random factors in both models to control for repeated measures as well as an individual identity in the body mass model to control for repeated repeated observations of the same individual.

2. Is there evidence of inbreeding avoidance in banded mongooses?

To test whether banded mongooses preferentially mate with non-relatives from within their social group, we compared pairwise relatedness estimates from observed breeding pairs with pairwise relatedness estimates from simulated male-female dyads under random mating. Specifically, we created randomizations of male-female dyads by assigning each female (with assigned maternity) to a random adult male (aged > 1 year) from within the same social group. If a female had multiple pups sired by the same male within a breeding attempt then this was counted as a single male-

female breeding pair and the female was only assigned one random male within each permutation. If a female had pups assigned to more than one male within a breeding attempt she was assigned the same number of random males. Data were available from 624 successful breeding pairs of banded mongooses from 196 breeding attempts in 16 different social groups. However, we limited this dataset to 269 breeding pairs which satisfied the following criteria: (1) mother had both parents confidently assigned (452/624 observations); (2) at least 80% of candidate fathers had confidently assigned parents (395/624 observations); (3) the male with assigned paternity was from the same group as the female assigned maternity (i.e. within-group mating; 400/624 observations). Exclusion criteria 1 and 2 reduced noise associated with including pedigree-derived relatedness coefficients from individuals with unknown parentage in randomisations while exclusion criteria 3 allowed us to test for inbreeding avoidance in the absence of any effects of extra-group mating. Within each permutation we calculated the mean pairwise relatedness of 269 randomized male-female dyads. Raw values from the 269 observed male-female dyads were compared to null distributions generated from 10,000 permutations of the data to derive a 1-tailed P-value.

As we are interested in inbreeding avoidance in the absence of any cues of familiarity (i.e. withinversus extra-group individuals and/or natal- versus non-natal individuals) we repeated these simulations limiting the data set to 137 breeding attempts where both all adult males and all adult females were observed to have been born within the same social group. This further conservative analysis allowed us to clarify if inbreeding avoidance occurs in the absence of cues of familiarity which may be present in newly formed groups or those which have recently accepted immigrants. Here, estimates of relatedness were available from 439 observed male-female dyads which was then limited to 201 following the same criteria as above (criteria 1: 328/439; criteria 2: 306/439; criteria 3: 276/439); raw values from these 201 observed male-female dyads were compared to null distributions generated from 10,000 permutations of this dataset of natal individuals to derive a 1-tailed P-value.

3. Is there evidence that males avoid inbreeding by directing mating effort towards unrelated females?

To test whether male banded mongooses preferentially direct guarding effort towards unrelated females we compared pairwise relatedness estimates from observed guard-female dyads with pairwise relatedness estimates from simulated guard-female dyads under random mating. Specifically, we created randomizations of guard-female dyads by assigning males that had been observed mate-guarding to a random guarded female from within the same oestrus event. If a male was observed to guard more than one female within an oestrus event he was randomly assigned the same number of females, similarly if a female was guarded by more than one male then the same number of guards were assigned to her. Data were available from 1074 observed guard-female pairs from 212 oestrus events in 13 different social groups. However, (similar to the analyses above) we limited this dataset to 649 guard-female pairs which satisfied the following criteria: (1) the mateguard had confidently assigned parents (866/1074 observations); (2) at least 80% of candidate females had confidently assigned parents (738/1074 observations). Within each permutation we calculated the mean pairwise relatedness of 684 randomized guard-female dyads. Raw values were compared to null distributions generated from 10,000 permutations of the data to derive a 1-tailed *P*-value.

Again, as we are interested in whether or not male banded mongooses are able to direct their mating effort towards unrelated females in the absence of simple cues of familiarity (i.e. group membership) we repeated these simulations limiting the data set to 175 breeding attempts where all adult females were observed to be born within the same natal group. Here, estimates of relatedness were available from 842 observed guard-female dyads which was then limited to 481 following the same criteria as above (criteria 1: 686/842; criteria 2: 548/842); raw values from these

481 observed guard-female dyads were compared to null distributions generated from 10,000 permutations of this dataset of natal individuals to derive a 1-tailed P-value.

311

312

313

314

315

316

317

318

319

320

321

322

323

324

325

326

327

328

329

330

331

332

309

310

4. Is there evidence that females avoid inbreeding through rejecting related mating partners?

Previous behavioural observations indicate that females sometimes reject the copulation attempts

of their mate guards (Cant 2000), and so may plausibly influence control over the distribution of paternity among males by rejecting mating attempts. Females could also exercise cryptic mate choice by influencing the probability of fertilisation or successful implantation post-copulation. To evaluate the degree to which females can influence the distribution of paternity we investigated (1) whether males observed guarding unrelated females were more likely to be successful in gaining paternity than males guarding related females and (2) where mate guards were not successful in gaining paternity we compared the relatedness of the mate-guard and extra-pair paternity male (EPP) to the female to test whether females were 'upgrading' to males they were less related to. In total, 234 mate-guard identities were observed for 171 females which were confidently assigned at least one offspring within 40 – 80 days of observed oestrus (note that females were often guarded by more than one male per oestrus period). Within each of these mate-guard-female pairs the mateguard was categorised as 'successful' or 'unsuccessful' at reproducing with that female if it did or did not gain paternity, respectively. We further limited this data set to 159 pairs of mate-guard and female identies which both had confidently assigned parents and were of known age/age rank (mate guard with assignedparents: 193/234; female with assigned parents: 187/234; guard known age rank: 212/234; female known age: 220/234). These exclusion criteria reduced noise associated with using pedigree-derived relatedness from individual without assigned parents and allowed us to test for variation in mate-guard success while controlling for any effects of age (Nichols et al. 2010). If females do exert control over paternity as a strategy to avoid inbreeding then we expect males to be

more successful when guarding an unrelated female. Paternity success was fitted as a binomial response in a GLMM with guard-female relatedness as the main predictor of interest. Male age rank, female age, sex ratio, and the number of days spent guarding were also fitted as fixed effects to control for any effects on mate-guard success. In order to exclude any possibility that females may use natal group membership as cues to relatedness when exerting control over paternity of their offspring we repeated this analysis with 116 mate-guard-female pairs in which all within group males were observed to be born within the same natal group and the above criteria were again followed.

333

334

335

336

337

338

339

340

341

342

343

344

345

346

347

348

349

350

351

352

353

354

355

356

357

From the 234 observed guard-female pairs, 160 were of mate-guard identities which did not match any offspring assigned to that female within that breeding attempt (i.e. indicative of extra-pair paternity; EPP). This dataset was limited to 114 mate-guard-female pairs where the identities of parents were confidently assigned for the mate-guard, female, and the EPP male (mate-guard with assigned parents: 138/160; female with assigned parents: 131/160, EPP male with assigned parents: 138/160). Furthermore, we excluded another 12 cases where there were 2 assigned EPP identities which did not match the mate guard identity to allow for a direct pairwise comparison per breeding event (leaving a total of 102 paired relatedness values for analysis). We compared the relatedness of mate-guard-female pairs with that of EPP male-female pairs using paired t-tests. Females may avoid inbreeding either by mating with unrelated males within their own group or by mating with extragroup males (Nichols et al, in prep). To examine if females exert control over paternity towards unrelated males while still mating within their own group we categorised the EPP males as withingroup (WG) or extra-group (EG) and carried out 2 further t-tests limited to either within-group or extra-group EPP males. We also repeated these analyses with data limited to 89 guard-female pairs in social groups where all males were known to be from the same natal group and the above criteria were satisfied.

All statistical analyses were carried out using R 3.0.1 (R Core Team, 2013). We used generalised linear mixed models (GLMMs) to control for repeated measures within social groups, breeding

attempts, and individuals fitted using the lme4 package (Bates, Maechler, & Bolker, 2013). Binomially distributed response variables were analysed with a logit link function. Explanatory variables were sequentially dropped from the model until only those variables explaining significant variation (p < 0.05) remained following Crawley (2012). All dropped variables were then individually put back into the minimal model to determine their level of non-significance. Social group, breeding attempt, and male and female identities were included as random effects in all analyses where appropriate.

Results

1. Is there evidence of costs associated with inbreeding in banded mongooses?

Yearling body mass decreased with increase in the inbreeding coefficient (GLMM; $\chi^2_{(1)}$ = 5.29, p = 0.021; figure 3) suggestive of a cost to inbreeding. Variation in age at capture had an effect on weight (GLMM; $\chi^2_{(1)}$ = 11.64, p = 0.0006) but there was no effect of the number of pups, rainfall, group size, or maternal age on pup body mass at 1 year of age (table 1).

We found no effect of inbreeding on the likelihood of survival to 1 year of age (GLMM; $\chi^2_{(1)} < 0.001$, p = 0.99), nor was there any effect of group size, maternal age or the number of pups (table 1). Banded mongooses were more likely to survive to one year of age when daily rainfall 30 days prior to their birth was high (GLMM; $\chi^2_{(1)} = 8.09$, p = 0.004).

2. Is there evidence of inbreeding avoidance in banded mongooses?

If male and/or female banded mongooses use kin discrimination to avoid mating with relatives and the associated inbreeding costs, we expect females to mate with males that are less related to them than expected under random pairing. The observed mean relatedness between breeding male-

female pairs was lower than expected by chance both when all data was considered (observed value = 0.15, null distribution mean = 0.18, P = 0.002; Figure 4^a) and when data was limited to breeding attempts where all adult males and all adult females were from the same natal group (observed value = 0.17, null distribution mean = 0.19, P = 0.019; Figure 4^b).

3. Is there evidence that males avoid inbreeding by directing mating effort towards unrelated females?

If males direct matingeffort towards unrelated females, we predict males to guard females that are less related to them than expected under random pairing. The observed mean relatedness between mate-guards and guarded females was lower than expected by chance when analysing the complete dataset (observed value = 0.16, null distribution mean = 0.17, P = 0.007; Figure 5^a). However, when analysis was limited to breeding attempts where all females were from the same natal group (i.e. mate guards had no access to simple cues of familiarity) we only found a trend for males to mateguard females who are less related to them than expected by chance (observed value = 0.18, null distribution mean = 0.19, P = 0.072; Figure 5^b).

Mate guards were no more likely to be successful at gaining paternity when guarding a female of lower relatedness (GLMM; $X^2_{(1)} = 3.01$, P = 0.083), implying that females do not exert control over paternity of their offspring with respect to relatedness (either through pre- or post-copulatory mate choice). Older ranked guards were more likely to be successful at gaining paternity than younger age ranked guards (GLMM; $X^2_{(1)} = 6.35$, P = 0.012), and increased number of days spent guarding increased a guards chance of success ($X^2_{(1)} = 6.51$, p = 0.011). Neither female age nor the group sex ratio had an effect on a mate guard's likelihood of gaining reproductive success with the guarded

4. Is there evidence that females avoid inbreeding through rejecting related mating partners?

female (table 2). When analyses were restricted to females that had no access to simple rules of familiarity (all within group males were of the same natal group) we obtained qualitatively similar results (table 2).

When paternity was assigned to a male which did not match the observed mate-guarding male (i.e. extra-pair paternity; EPP), females were less related to the EPP male than they were to their mate guard (t-test: t_{101} = 4.19, P < 0.001; figure 6). Furthermore, this difference remained significant when considering only within- or extra-group EPPs (t-test; within-group extra-pair paternity: t_{80} = 2.47, P = 0.016; extra-group extra-pair paternity: t_{20} = 4.54, P < 0.001; figure 6). Again, qualitatively very similar results were obtainedwhen these analyses were restricted to females that had no simple familiarity cues to relatedness (t-tests: mate-guard vs. extra-pair paternity: t_{88} = 4.03, P < 0.001; mate-guard vs. within-group extra-pair paternity: t_{71} = 2.60, P = 0.011; mate-guard vs. extra-group extra-pair paternity: t_{16} = 3.85, P = 0.001).

Discussion

Our findings demonstrate patterns of inbreeding avoidance in a wild population of banded mongooses. To our knowledge, we are the first to describe a cooperative breeding system where inbreeding avoidance can occur even in the absence of dispersal or mating between groups. We found that inbred pups were lighter at one year of age. Given that early-life body mass is a strong predictor of adult fecundity (Hodge 2005), this is highly indicative of a cost to inbreeding in banded mongooses. Successfully breeding pairs, identified through genetic parentage analysis, were found to be less related than expected under random mating. Male banded mongooses directed mating effort (mate-guarding) towards unrelated females indicating that males are able to discriminate between relatives and use selective mate choice to avoid inbreeding. Furthermore, males guarding unrelated females were no more likely to be successful than males guarding related females.

However, when mate-guards were unsuccessful we found that paternity was assigned to males that were less related to the female than her mate-guard. These results suggest that though males preferentially direct their mating effort towards unrelated females, females themselves also actively avoid inbreeding through exerting control over paternity. Together our results are strongly suggestive of an ability to discriminate between relatives and avoid inbreeding for both male and female banded mongooses even when mating with individuals from the same natal group.

429

430

431

432

433

434

435

436

437

438

439

440

441

442

443

444

445

446

447

448

449

450

451

452

453

454

One potential difficulty for studies of inbreeding is that it may be more difficult to assign paternity of offspring to males that are more closely related to their female mates, leading to inflated estimates of the relative reproductive success of unrelated compared to related males (Wang 2010). This may be particularly likely when the true father has not been sampled, resulting in an assignment being made at low confidence to the incorrect male. In the current study, 93% of candidate fathers were genotyped and 91% of offspring were confidently assigned paternity. Though we found a significant negative effect of parent relatedness on the confidence of MasterBayes paternity assignment, the effect size was very small with parents that were first order relatives (i.e. r = 0.5) expected to have a paternity assignment with confidence reduced by 0.04 compared to paternity assignment between non-relatives (i.e. r = 0) (see SI1.3 for further details). We interpret this as suggestive that any bias in paternity assignment towards unrelated males is unlikely to affect our downstream analyses given the high proportion of offspring assigned confident parentage in our pedigree. A second difficulty for inbreeding studies is that intense inbreeding depression, such as selective abortion and/or increased mortality of inbred pups, could generate results compatible with reproductive skew towards unrelated males if the highly inbred offspring of related males rarely survive. As female banded mongooses give birth synchronously ininaccessible underground dens, sampling or even counting offspring within the communal litter is impossible until they emerge at ~ 30 days of age (Cant et al. 2013). Therefore, we cannot reject the possibility that the results presented for questions 2 and 4 could also arise from differential survival between inbred and outbred pups. Unrelated mating pairs experiencing higher reproductive success could therefore reflect inbreeding avoidance, inbreeding depression or combination of the two. However, as the methods used to address question 3 only use behavioural data there is still evidence for within-group inbreeding avoidance even if differential survival accounts for the results presented for questions 2 and 4.

455

456

457

458

459

460

461

462

463

464

465

466

467

468

469

470

471

472

473

474

475

476

477

478

479

An individual's ability to choose an unrelated mating partner is reliant on accurate mechanisms of kin discrimination. This may be through rules of familiarity (Clarke & Faulkes 1999; Frommen et al. 2007) or self-referential cues (Mateo 2010; Thünken et al. 2013). Where there are high levels of promiscuity and reproductive synchrony, such as in the banded mongoose (Cant 2000; Hodge et al. 2011), familiarity may be an unreliable indicator of relatedness and so individuals are more likely to use self-referent cues to find an unrelated mating partner. Examples include major urinary proteins (MUPs, Hurst et al., 2001; Sherborne et al., 2007) and other odours linked to the major histocompatibility complex (MHC; Gerlach & Lysiak, 2006; Havlicek & Roberts, 2009; Leclaire et al., 2014). Banded mongooses use scent from anal gland secretions to communicate both within and between groups (Müller & Manser 2007; Jordan et al. 2010, 2011) and show marked between individual variation in scent profiles (Jordan et al. 2011), suggesting that they may use scent as a cue to relatedness (as seen in meerkats; Leclaire et al. 2013). Furthermore, banded mongooses emit highly frequent vocal contact calls which contain individually identifiable signatures (Jansen et al. 2013) and it is also possible that vocal signatures act as a cue to relatedness (Penn & Frommen 2010). The costs of inbreeding are expected to be highest for individuals with high reproductive investment. For many species, the energetic costs associated with gamete production and offspring care mean that reproductive investment is highest in females (Trivers 1972; Haig 1999). However, males can also sometimes invest heavily in reproduction, both through mating effort and investment in offspring care. Male banded mongooses guard females for multiple consecutive days in order to gain access to paternity. This guarding behaviour involves costly aggressive interactions (Cant 2000; Nichols et al. 2010) and reduces the time available for foraging (Sanderson, pers. obs.). Furthermore,

male banded mongooses also invest heavily in offspring care; often even more so than females

(Hodge 2007). This high reproductive investment suggests that male banded mongooses may also experience high fitness costs associated with inbreeding, which could explain why males are observed to preferentially guard unrelated females. Male mate choice is also predicted to occur where there is variation in female quality and where receptive females are encountered simultaneously (Edward & Chapman 2011). Indeed, high levels of promiscuity within banded mongoose societies means that males have access to females which vary in genetic compatibility and the high degree of female reproductive synchrony seen within banded mongoose groups (Hodge et al. 2011) means that males do encounter receptive females simultaneously. The extent to which females synchronise breeding within-groups could in fact promote male choice even in the absence of high male reproductive investment as male mating opportunities are limited by the fact that they can only guard one female at a time. Together, these factors are indicative of a breedingsystem where male choosiness is predicted and highlight the possibility that the non-random pairing seen in this study may be a result of male mate choice to avoid fitness costs associated with inbreeding.

The probability of reproductive success for guarding males (measured as whether or not a mateguard was assigned paternity) was found to be independent of relatedness to the guarded females, suggesting that females are no more likely to reject the mating attempts of related guards. However, where mate-guards were unsuccessful they lost paternity to males that were less related to the females than themselves. Though this pattern may be driven by differential offspring survival (see above) it indicates that females may direct paternity away from their mate-guards when there is an opportunity to upgrade to a less related male. Where females are able to influence paternity of their offspring (e.g. through post-copulatory mechanisms such as sperm competition; Simmons 2005 and/or selective abortion; Thomas et al. 1985), this may also influence the optimal mate choice strategies of males (Tennenhouse 2014); males have little to gain through investment in mate guarding or fighting to monopolise access to a particular female if she then rejects him as a mate or reduces his fertilisation success post-copulation. This means that males may be observed to preferentially direct mating effort towards unrelated females even in the absence of any inbreeding

costs to themselves. However, given the high reproductive investment of male banded mongooses (both mate-guarding and offspring care; Gilchrist & Russell, 2007; Hodge, 2007; Nichols, Amos, Cant, Bell, & Hodge, 2010) it seems more likely that male mate choice has evolved as a male inbreeding avoidance strategy rather than a response to female choice.

Individuals living within stable social groups frequently encounter close relatives as potential mates. How individuals respond to this can have profound effects on population processes. Previous studies of inbreeding avoidance in cooperatively breeding species have focused on reproductive suppression and sex-biased philopatry (Blouin & Blouin 1988; Lukas & Clutton-brock 2011; Nelson-Flower et al. 2012). Though banded mongooses do sometimes breed with close relatives, and often breed with more distant relatives (Nichols et al. 2014), we have shown here that individuals may also avoid inbreeding through selective mate choice. Banded mongooses do not exhibit sex-biased philopatry; both sexes commonly breed within their natal group and remain there for their whole lives (Cant et al. 2013). Thus, the ability to discriminate between kin and non-kin within individuals of the same natal group may allow banded mongooses to avoid the potentially high costs of dispersal while still avoiding any fitness consequences of inbreeding. This mechanism of inbreeding avoidance is previously unknown in cooperative breeders (Lukas & Clutton-brock 2011), but may be more important in species where there is variation in within-group relatedness, and where dispersal or extra-group mating opportunities are limited.

Funding

This work was supported by a European Research Council grant awarded to MAC (grant number: 309249).

Acknowledgements

We are grateful to Uganda Wildlife Authority and Uganda National Council for Science and Technology for permission to carry out our research, and the Wardens of Queen Elizabeth National Park for logistical support. We thank F. Mwanguhya, S. Kyambulima, K. Mwesige, R. Businge, F. Thompson, and H. Marshall for assistance in the field and J. Pemberton, C Walling, and J Hadfield for help with pedigree construction.

Author Contributions

JLS & HN designed the research; H.N. carried out the genetic analyses; JLS analysed the data with assistance from HN; JW carried out the sibship and parentage assignments in Colony; JLS, MAC, & HN wrote the paper with comments from EV and JW; field data collection was carried out by EV, MAC, and JLS.

- 540 References
- 541 Bates, D., Maechler, M., & Bolker, B. (2013). lme4: Linear mixed-effects models using S4 classes. R
- 542 package version 0.999999-2. Retrieved from http://cran.r-project.org/package=lme4
- 543 **Blouin, S. F. & Blouin, M.** 1988. Inbreeding avoidance behaviors. *Trends in Ecology & Evolution*, **3**,
- 544 230-3.
- 545 Cant, M. A. 2000. Social control of reproduction in banded mongooses. Animal Behaviour, 59, 147–
- 546 158.
- 547 Cant, M. A. 2003. Patterns of helping effort in co-operatively breeding banded mongooses (Mungos
- 548 mungo). *Journal of Zoology*, **259**, 115–121.
- 549 Cant, M. A., Otali, E., Mwanguhya, F. & Edward, L. 2001. Eviction and dispersal in co-operatively
- breeding banded mongooses (Mungos mungo). Journal of the Zoological Society of London, 254,
- 551 155–162.
- 552 Cant, M. A., Vitikainen, E. & Nichols, H. J. 2013. Demography and Social Evolution of Banded
- Mongooses. *Advances in the Study of Behavior*, **45**, 407–446.
- 554 Charlesworth, D. & Charlesworth, B. 1987. Inbreeding Depression and its Evolutionary
- 555 Consequences. *Annual Review of Ecology and Systematics*, **18**, 237–268.
- 556 Clarke, F. M. & Faulkes, C. G. 1999. Kin discrimination and female mate choice in the naked mole-rat
- 557 Heterocephalus glaber. Proceedings of the Royal Society of London Series B-Biological Sciences, 266,
- 558 1995-2002.
- 559 Crawley, M. J. (2012). The R Book. John Wiley & Sons.
- **Edward, D. A. & Chapman, T.** 2011. The evolution and significance of male mate choice. *Trends in*
- 561 *Ecology & Evolution*, **26**, 647–54.
- Frankham, R. 1995. Conservation genetics. *Annual Review of Genetics*, **29**, 305–327.
- Frommen, J. G., Luz, C. & Bakker, T. C. M. 2007. Kin discrimination in sticklebacks is mediated by
- social learning rather than innate recognition. *Ethology*, **113**, 276–282.
- 565 **Gerlach, G. & Lysiak, N.** 2006. Kin recognition and inbreeding avoidance in zebrafish, Danio rerio, is
- based on phenotype matching. *Animal Behaviour*, **71**, 1371–1377.
- **Gilchrist, J. S.** 2006. Reproductive success in a low skew, communal breeding mammal: the banded
- mongoose, Mungos mungo. *Behavioral Ecology and Sociobiology*, **60**, 854–863.
- 569 Gilchrist, J. S., & Russell, A. F. (2007). Who cares? Individual contributions to pup care by breeders
- vs non-breeders in the cooperatively breeding banded mongoose (Mungos mungo).
- Hadfield, J. D., Richardson, D. S. & Burke, T. 2006. Towards unbiased parentage assignment:
- 572 combining genetic, behavioural and spatial data in a Bayesian framework. *Molecular Ecology*, **15**,
- 573 3715-30.

- Haig, D. 1999. Asymmetric relations:internal conflicts and the horror of incest. *Evolution and Human*
- 575 *Behavior*, **20**, 83–98.
- 576 **Havlicek, J. & Roberts, S. C.** 2009. MHC-correlated mate choice in humans: a review.
- 577 *Psychoneuroendocrinology*, **34**, 497–512.
- Hodge, S. J. 2005. Helpers benefit offspring in both the short and long-term in the cooperatively
- 579 breeding banded mongoose. Proceedings of the Royal Society of London Series B-Biological Sciences,
- **272**, 2479–2484.
- Hodge, S. J. 2007. Counting the costs: the evolution of male-biased care in the cooperatively
- breeding banded mongoose. *Animal Behaviour*, **74**, 911–919.
- Hodge, S. J. 2009. Understanding variation in reproductive skew: directions for future empirical
- research. In: *Reproductive Skew in Vertebrates: Proximate and Ultimate Causes,* (Ed. by R. Hager & C.
- 585 B. Jones), pp. 439–466. Cambridge University Press.
- Hodge, S. J., Bell, M. B. V., Mwanguhya, F., Kyabulima, S., Waldick, R. C.& Russell, A. F. 2009.
- Maternal weight, offspring competitive ability, and the evolution of communal breeding. *Behavioral*
- 588 *Ecology*, **20**, 729–735.
- Hodge, S. J., Bell, M. B. V. & Cant, M. A. 2011. Reproductive competition and the evolution of
- extreme birth synchrony in a cooperative mammal. *Biology Letters*, **7**, 54–6.
- Hoffman, J. I., & Amos, W. (2005). Microsatellite genotyping errors: detection approaches, common
- sources and consequences for paternal exclusion. *Molecular Ecology*, **14**(2), 599-612.
- Hosken, D. J. & Blanckenhorn, W. U. 1998. Female multiple mating, inbreeding avoidance, and
- fitness: it is not only the magnitude of the costs and benefits that counts. Behavioural Ecology, 10,
- 595 462-464.
- Hurst, J. L., Payne, C. E., Nevison, C. M., Marie, A. D., Humphries, R. E., Robertson, D. H. L.,
- 597 Cavaggioni, A. & Beynon, R. J. 2001. Individual recognition in mice mediated by major urinary
- 598 proteins. *Nature*, **414**, 631–634.
- Jansen, D. A. W. A. M., Cant, M. A. & Manser, M. B. 2013. Segmental concatenation of individual
- signatures and context cues in banded mongoose (Mungos mungo) close calls. *BMC Biology*, **10**, 97.
- Jones, O. R. & Wang, J. 2010. COLONY: a program for parentage and sibship inference from
- multilocus genotype data. *Molecular Ecology Resources*, **10**, 551–5.
- Jordan, N. R., Mwanguhya, F., Kyabulima, S. & Cant, M. A. 2010. Scent marking within and between
- groups of wild banded mongooses. *Journal of Zoology*, **280**, 72–83.
- Jordan, N. R., Manser, M. B., Mwanguhya, F., Kyabulima, S., Rüedi, P. & Cant, M. A. 2011. Scent
- 606 marking in wild banded mongooses: 1. Sex-specific scents and overmarking. Animal Behaviour, 81,
- 607 31-42.
- 608 Kalinowski, S. T., Taper, M. L. & Marshall, T. C. 2007. Revising how the computer program CERVUS
- accommodates genotyping error increases success in paternity assignment. *Molecular Ecology*, **16**,
- 610 1099–106.

- 611 Keller, L. F. & Waller, D. M. 2002. Inbreeding effects in wild populations. *Trends in Ecology &*
- 612 Evolution, 17, 19–23.
- 613 Kingma, S. A., Hall, M. L. & Peters, A. 2013. Breeding synchronization facilitates extrapair mating for
- inbreeding avoidance. *Behavioral Ecology*, **24**, 1390–1397.
- 615 Koenig, W. D. & Haydock, W. 2004. Incest and incest avoidance. In: Ecology and Evolution of
- 616 Cooperative Breeding in Birds, (Ed. by W. D. Koenig & J. L. Dickinson), pp. 142–157. Cambridge
- 617 University Press.
- 618 **Kokko, H. & Ots, I.** 2006. When not to avoid inbreeding. *Evolution*, **60**, 467–75.
- 619 Leclaire, S., Nielsen, J. F., Thavarajah, N. K., Manser, M. B. & Clutton-brock, T. H. 2013. Odour-
- based kin discrimination in the cooperatively breeding meerkat. Biology Letters, 9,
- 621 Leclaire, S., van Dongen, W. F. D., Voccia, S., Merkling, T., Ducamp, C., Hatch, S. a, Blanchard, P.,
- 622 **Danchin, E. & Wagner, R. H.** 2014. Preen secretions encode information on MHC similarity in certain
- sex-dyads in a monogamous seabird. *Scientific Reports*, **4**, 6920.
- Lemaître, J.-F., Ramm, S. A., Hurst, J. L. & Stockley, P. 2012. Inbreeding avoidance behaviour of
- male bank voles in relation to social status. *Animal Behaviour*, **83**, 453–457.
- 626 **Lihoreau, M., Zimmer, C. & Rivault, C.** 2008. Mutual mate choice: when it pays both sexes to avoid
- 627 inbreeding. *PloS One*, **3**, e3365.
- 628 **Lukas, D. & Clutton-brock, T. H.** 2011. Group structure, kinship, inbreeding risk and habitual female
- dispersal in plural-breeding mammals. *Journal of Evolutionary Biology*, **24**, 2624–30.
- 630 Mateo, J. M. 2010. Self-referent phenotype matching and long-term maintenance of kin recognition.
- 631 *Animal Behaviour*, **80**, 929–935.
- 632 **Müller, C. A. & Manser, M. B.** 2007. "Nasty neighbours" rather than "dear enemies" in a social
- carnivore. *Proceedings of the Royal Society of London Series B-Biological Sciences*, **274**, 959–65.
- Nelson-Flower, M. J., Hockey, P. A. R., O'Ryan, C. & Ridley, A. R. 2012. Inbreeding avoidance
- 635 mechanisms: dispersal dynamics in cooperatively breeding southern pied babblers. The Journal of
- 636 *Animal Ecology*, **81**, 876–83.
- Nichols, H. J., Amos, W., Cant, M. A., Bell, M. B. V. & Hodge, S. J. 2010. Top males gain high
- reproductive success by guarding more successful females in a cooperatively breeding mongoose.
- 639 *Animal Behaviour*, **80**, 649–657.
- Nichols, H. J., Cant, M. A., Hoffman, J. I. & Sanderson, J. L. 2014. Evidence for frequent incest in a
- cooperatively breeding mammal. *Biology Letters*, **10**, 20140898.
- O'Riain, M. J., Bennett, N. C., Brotherton, P. N. M., McIlrath, G. & Clutton-brock, T. H. 2000.
- Reproductive suppression and inbreeding avoidance in wild populations of co-operatively breeding
- meerkats (Suricata suricatta). *Behavioral Ecology and Sociobiology*, **48**, 471–477.

- Olson, L. E., Blumstein, D. T., Pollinger, J. R. & Wayne, R. K. 2012. No evidence of inbreeding
- avoidancedespite demonstrated survival costs in a polygynous rodent. *Molecular Ecology*, **21**, 562–
- 647 71.
- 648 **Penn, D. & Frommen, J. G.** 2010. Kin recognition: an overview of conceptional issues, mechanisms
- and evolutionary theory. In: *Animal behavior: evolution and mechanisms*, (Ed. by P. Kappeler), pp.
- 650 55–85. Heidelberg: Springer.
- 651 Pusey, A. & Wolf, M. 1996. Inbreeding avoidance in animals. Trends in Ecology & Evolution, 11, 201–
- 652 206.
- 653 **Puurtinen, M.** 2011. Mate choice for optimal (k)inbreeding. *Evolution*, **65**, 1501–5.
- Raymond M. & Rousset F, 1995. GENEPOP (version 1.2): population genetics software for exact tests
- and ecumenicism. J. Heredity, **86**, 248-249
- 656 **Rousset, F., 2008.** Genepop'007: a complete reimplementation of the Genepop software for
- Windows and Linux. Mol. Ecol. Resources 8, 103-106.
- 658 Sherborne, A. L., Thom, M. D., Paterson, S., Jury, F., Ollier, W. E. R., Stockley, P., Beynon, R. J. &
- 659 Hurst, J. L. 2007. The genetic basis of inbreeding avoidance in house mice. Current biology, 17,
- 660 2061-6.
- 661 Simmons, L. W. 2005. The evolution of polyandry: sperm competition, sperm selection, and
- offspring Viability. *Annual Review of Ecology, Evolution, and Systematics*, **36**, 125–146.
- 663 Szulkin, M., Stopher, K. V, Pemberton, J. M. & Reid, J. M. 2013. Inbreeding avoidance, tolerance, or
- preference in animals? *Trends in Ecology & Evolution*, **28**, 205–11.
- **Team, R. C.** 2013. R: A Language and Environment for Statistical Computing.
- Tennenhouse, E. M. 2014. Inbreeding Avoidance in Male Primates: A Response to Female Mate
- 667 Choice? Ethology, **120**, 111–119.
- Thomas, M. L., Harger, J. H., Wagener, D. K., Rabin, B. S. & Gill, T. J. 1985. HLA sharing and
- spontaneous abortion in humans. American Journal of Obstetrics and Gynecology, 8, 1053–1058.
- Thünken, T., Bakker, T. C. M. & Baldauf, S. A. 2013. "Armpit effect" in an African cichlid fish: self-
- 671 referent kin recognition in mating decisions of male Pelvicachromis taeniatus. Behavioral Ecology
- 672 *and Sociobiology*, **68**, 99–104.
- Tregenza, T. & Wedell, N. 2002. Polyandrous females avoid costs of inbreeding. *Nature*, 415, 71–73.
- 674 Trivers, R. L. 1972. Parental Investment and Sexual Selection. In: Sexual Selection and the Descent of
- 675 *Man*, (Ed. by B. Campbell), pp. 136–179. Aldine-Atherton, Chicago.
- 676 Wang, J. 2010. Do marker-based paternity assignments favour heterozygous and unrelated males?
- 677 *Molecular Ecology*, **19**, 1898–913.
- Waser, P. M., Austad, S. N. & Keane, B. 1986. When should animals tolerate inbreeding? *The*
- 679 *American Naturalist*, **128**, 529–537.

Young, A. J., Spong, G. & Clutton-brock, T. H. 2007. Subordinate male meerkats prospect for extra group paternity: alternative reproductive tactics in a cooperative mammal. *Proceedings of the Royal Society of London Series B-Biological Sciences*, 274, 1603–9.

683

Data accessibility 684

- 685 DNA sequences for the microsatellite loci: Genbank accessions AF271115, AF271117, AF271118, 686 AF271120, AY142693, AY142694, AY142696, AY142697, AY142700, AY142703, AY155580, AY090498,
- EU045417, EU045419, KP895833, KP895834, KP895835, KP895836, KP895837, KP895838, KP895839, 687
- 688 KP895840, KP895841, KP895842, KP895843, KP895844, KP895845, KP895846, KP895848, KP895849,
- 689 KP895850, KP895851, KP895852. JF746985, ERP000497, JF746989. See Table SI1.1.1 for further
- 690 details.
- 691 Microsatellite genotypes, pedigree, relatedness estimates, inbreeding coefficients, and behavioural
- 692 data: Dryad doi:10.5061/dryad.gc371

	Yearling E	Yearling Body Mass (aged 350 - 370 days)					Survival to 1 Year of Age					
Explanatory terms	Effect	Size	± SE	χ²	р	Effect	t Siz	e ± SE	χ²	р		
Inbreeding coefficient	-347.9	±	143.4	5.29	0.02	-0.03	±	0.23	< 0.001	0.99		
Maternal age	0.70	±	0.42	2.84	0.09	0.00	±	0.00	0.46	0.50		
Group size	2.23	±	2.08	1.11	0.29	-0.01	±	0.02	0.52	0.47		
Number of pups	1.13	±	2.30	0.22	0.64	0.02	±	0.01	1.51	0.22		
Rainfall	-4.51	±	6.62	0.64	0.42	0.20	±	0.07	8.09	0.004		
Age (days)	1.15	±	0.22	11.64	< 0.001			N	Д			
Constant	807.5	±	127.9			-1.31	±	0.22				

Table 2. Factors affecting mate-guard likelihood of gaining paternity with guarded female for (i) all females and (ii) only females with no access to simple rules of familiarity (i.e. relatedness dependent on natal group membership). Effect sizes are given on the logit scale. Significant results are given in bold. Social group, breeding attempt, guard and female identities were included as random effects in both models as random effects.

Explanatory terms		All fema	ales	Females with no access to familiarity cues of relatedness				
	Effect Siz	e ± SE	χ²	р	Effect Size ± SE	χ²	р	
Guard-female relatedness	-2.60 <u>+</u>	1.63	3.01	0.083	0.73 <u>±</u> 1.48	0.24	0.63	
Male age rank	-0.20 ±	0.09	6.35	0.012	-0.14 ± 0.09	2.88	0.089	
Female age	0.02 <u>±</u>	0.01	1.81	0.18	0.02 ± 0.01	3.63	0.057	
Group sex ratio (% male)	3.89 <u>+</u>	3.19	1.67	0.20	4.31 ± 4.41	1.07	0.30	
Number of guarding days	0.52 ±	0.22	6.51	0.011	0.81 ± 0.29	9.86	0.0017	
Constant	-1.05 ±	0.58			-2.76 ± 0.62			

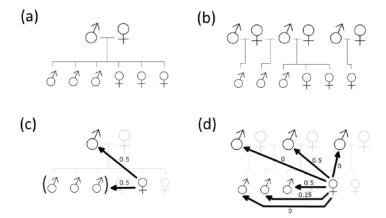
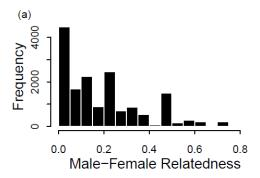


Figure 1. Differences in within-group relatedness structure between meerkats (*Suricata suricatta*) and banded mongooses (*Mungos mungo*) may be attributable to differences in reproductive skew. Schematics of single breeding attempts within (a) meerkat and (b) banded mongoose social groups are shown with lines representing pedigree. Relatedness values of a single philopatric female to within-group males after this single breeding attempt are shown for social groups of (c) meerkats and (d) banded mongooses. Meerkats have high reproductive skew with a stable breeding pair while banded mongooses breed promiscuously with low reproductive skew; philopatric meerkat females do nothave access to unrelated mating partners within their social group (except for immigrant males) whereas philopatric banded mongoose females do.



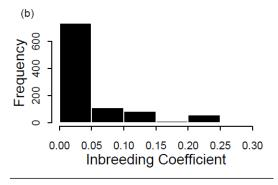


Figure 2. Histograms of (a) pairwise relatedness values from within-group male-female pairs and (b) offspring inbreeding coefficients. (a) Estimates of pedigree-based relatedness from adult (aged > 1 year) males and females present within 419 observed breeding attempts (total number of possible pairs = 16,327; including 268 unique male identities and 185 unique female identities). (b) Pedigree-based inbreeding coefficients from 1001 offspring with assigned parents. Note that 1 individual had an inbreeding coefficient of 0.375 but is excluded from the figure because it was not visible at this scale.

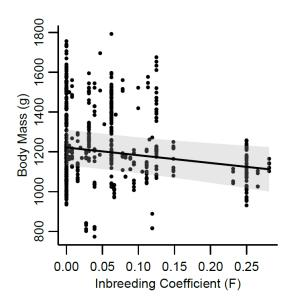
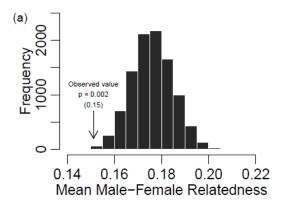


Figure 3. Relationship between inbreeding and body mass (g) in banded mongooses aged between 350 and 370 days. Dots show raw values. Line and shaded area show predicted mean and standard error estimated from a GLMM controlling for a significant effect of age.



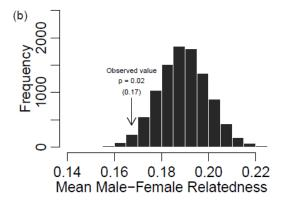
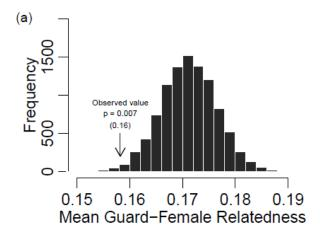


Figure 4. Randomisation histograms of the null distribution of mean male-female pairwise relatedness if females were to randomly mate with adult males within their group; (a) when all breeding attempts are considered and (b) when only breeding attempts with single-sex cohorts from the same natal group were considered.



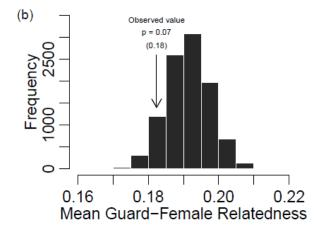


Figure 5. Randomisation histograms of the null distributions of mean guard-female pairwise relatedness if males were to randomly guard receptive females within their group; (a) when all breeding attempts were considered and (b) when analyses were restricted to breeding attempts where all females were from that same natal group.

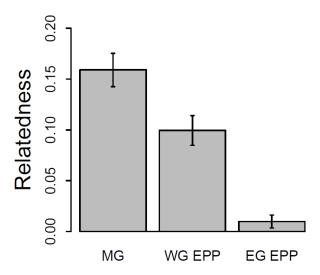


Figure 6. Relatedness estimates of a female to the observed mate guard (MG; n = 102), within-group extra-pair paternity (WG EPP; n = 81), and extra-group extra-pair paternity (EG EPP; n = 21) where the paternal identity did not match the observed mate guard identity. Bars show mean values and error bars show standard errors. Female relatedness to the EPP male was significantly lower than that to the observed mate-guard both with mating within- and extra-group.