

LJMU Research Online

Holoien, TW-S, Stanek, KZ, Kochanek, CS, Shappee, BJ, Prieto, JL, Brimacombe, J, Bersier, D, Bishop, DW, Dong, S, Brown, JS, Danilet, AB, Simonian, GV, Basu, U, Beacom, JF, Falco, E, Pojmanski, G, Skowron, DM, Wozniak, PR, Avila, CG, Conseil, E, Contreras, C, Cruz, I, Fernandez, JM, Koff, RA, Guo, Z, Herczeg, GJ, Hissong, J, Hsiao, EY, Jose, J, Kiyota, S, Long, F, Monard, LAG, Nicholls, B, Nicolas, J and Wiethoff, WS

The ASAS-SN Bright Supernova Catalog I: 2013-2014

http://researchonline.ljmu.ac.uk/id/eprint/3423/

Article

Citation (please note it is advisable to refer to the publisher's version if you intend to cite from this work)

Holoien, TW-S, Stanek, KZ, Kochanek, CS, Shappee, BJ, Prieto, JL, Brimacombe, J, Bersier, D, Bishop, DW, Dong, S, Brown, JS, Danilet, AB, Simonian, GV, Basu, U, Beacom, JF, Falco, E, Pojmanski, G, Skowron, DM, Wozniak. PR. Avila. CG. Conseil. E. Contreras. C. Cruz. I. Fernandez. JM.

LJMU has developed LJMU Research Online for users to access the research output of the University more effectively. Copyright © and Moral Rights for the papers on this site are retained by the individual authors and/or other copyright owners. Users may download and/or print one copy of any article(s) in LJMU Research Online to facilitate their private study or for non-commercial research. You may not engage in further distribution of the material or use it for any profit-making activities or any commercial gain.

The version presented here may differ from the published version or from the version of the record. Please see the repository URL above for details on accessing the published version and note that access may require a subscription.

For more information please contact $\underline{researchonline@ljmu.ac.uk}$ http://researchonline.ljmu.ac.uk/

The ASAS-SN Bright Supernova Catalog I: 2013–2014

- T. W.-S. Holoien^{1,2,3}, K. Z. Stanek^{1,2}, C. S. Kochanek^{1,2}, B. J. Shappee^{4,5},
- J. L. Prieto^{6,7}, J. Brimacombe⁸, D. Bersier⁹, D. W. Bishop¹⁰, Subo Dong¹¹,
- J. S. Brown¹, A. B. Danilet¹², G. V. Simonian¹, U. Basu^{1,13}, J. F. Beacom^{1,2,12},
- E. Falco¹⁴, G. Pojmanski¹⁵, D. M. Skowron¹⁵, P. R. Woźniak¹⁶, C. G. Ávila¹⁷,
- E. Conseil¹⁸, C. Contreras¹⁷, I. Cruz¹⁹, J. M. Fernández²⁰, R. A. Koff²¹,

Zhen Guo^{11,22}, G. J. Herczeg¹¹, J. Hissong²³, E. Y. Hsiao²⁴, J. Jose¹¹, S. Kiyota²⁵, Feng Long¹¹, L. A. G. Monard²⁶, B. Nicholls²⁷, J. Nicolas²⁸, and W. S. Wiethoff²⁹

- Department of Astronomy, The Ohio State University, 140 West 18th Avenue, Columbus, OH 43210, USA
- ² Center for Cosmology and AstroParticle Physics (CCAPP), The Ohio State University, 191 W. Woodruff Ave., Columbus, OH 43210, USA
- ³ US Department of Energy Computational Science Graduate Fellow
- ⁴ Carnegie Observatories, 813 Santa Barbara Street, Pasadena, CA 91101, USA
- ⁵ Hubble and Carnegie-Princeton Fellow
- ⁶ Núcleo de Astronomía de la Facultad de Ingeniería, Universidad Diego Portales, Av. Ejército 441, Santiago, Chile
- ⁷ Millennium Institute of Astrophysics, Santiago, Chile
- 8 Coral Towers Observatory, Cairns, Queensland 4870, Australia
- Astrophysics Research Institute, Liverpool John Moores University, 146 Brownlow Hill, Liverpool L3 5RF, UK
- ¹⁰ Rochester Academy of Science, 1194 West Avenue, Hilton, NY, 14468, USA
 - ¹ Kavli Institute for Astronomy and Astrophysics, Peking University, Yi He Yuan Road 5, Hai Dian District, Beijing 100871, China
- ¹² Department of Physics, The Ohio State University, 191 W. Woodruff Ave., Columbus, OH 43210, USA
- ³ Grove City High School, 4665 Hoover Road, Grove City, OH 43123, USA
- $^{14}\ Harvard\text{-}Smithsonian\ Center\ for\ Astrophysics,\ 60\ Garden\ St.,\ Cambridge,\ MA\ 02138,\ USA$
- Warsaw University Astronomical Observatory, Al. Ujazdowskie 4, 00-478 Warsaw, Poland
- ¹⁶ Los Alamos National Laboratory, Mail Stop B244, Los Alamos, NM 87545, USA
- ¹⁷ Las Campanas Observatory, Carnegie Observatories, Casilla 601, La Serena, Chile
- ⁸ Association Francaise des Observateurs d'Etoiles Variables (AFOEV), Observatoire de Strasbourg, 11 Rue de l'Universite, 67000 Strasbourg, France
- ⁹ Cruz Observatory, 1971 Haverton Drive, Reynoldsburg, OH, 43068, USA
- ²⁰ Instituto de Astrofsica, Pontificia Universidad Católica de Chile (PUC), Vicuña Mackenna 4860, Santiago, Chile
- Antelope Hills Observatory, 980 Antelope Drive West, Bennett, CO, 80102, USA
- ²² Department of Astronomy, Peking University, Yi He Yuan Road 5, Hai Dian District, Beijing 100871, China
- ³ Columbus Astronomical Society, P.O. Box 163004, Columbus, OH, 43216, USA
- ²⁴ Department of Physics, Florida State University, 77 Chieftain Way, Tallahassee, FL, 32306, USA
- Variable Star Observers League in Japan, 7-1 Kitahatsutomi, Kamagaya, Chiba 273-0126, Japan
- ²⁶ Kleinkaroo Observatory, Calitzdorp, St. Helena 1B, P.O. Box 281, 6660 Calitzdorp, Western Cape, South Africa
 - Mount Vernon Observatory, 6 Mount Vernon Place, Nelson, New Zealand
- ²⁸ Groupe SNAude France, 364 Chemin de Notre Dame, 06220 Vallauris, France
- ²⁹ Department of Earth and Evironmental Sciences, University of Minnesota, 230 Heller Hall, 1114 Kirby Drive, Duluth, MN. 55812, USA

5 April 2016

ABSTRACT

We present basic statistics for all supernovae discovered by the All-Sky Automated Survey for SuperNovae (ASAS-SN) during its first year-and-a-half of operations, spanning 2013 and 2014. We also present the same information for all other bright $(m_V \leq 17)$, spectroscopically confirmed supernovae discovered from 2014 May 1 through the end of 2014, providing a comparison to the ASAS-SN sample starting from the point where ASAS-SN became operational in both hemispheres. In addition, we present collected redshifts and near-UV through IR magnitudes, where available, for all host galaxies of the bright supernovae in both samples. This work represents a comprehensive catalog of bright supernovae and their hosts from multiple professional and amateur sources, allowing for population studies that were not previously possible because the all-sky emphasis of ASAS-SN redresses most previously existing biases. In particular, ASAS-SN systematically finds supernovae closer to the centers of host galaxies than either other professional surveys or amateurs, a remarkable result given ASAS-SN's poorer angular resolution. This is the first of a series of yearly papers on bright supernovae and their hosts that will be released by the ASAS-SN team.

Key words: supernovae, general — catalogues — surveys

©0000 The Authors

1 INTRODUCTION

Systematic searches for supernovae have a long and venerable history, beginning with the pioneering effort at Palomar by Zwicky (Zwicky 1938, 1942). In the modern era, the supernova search effort has progressed through numerous survey projects which used varying degrees of automation to survey some or all of the sky for supernovae and other transients, including the Lick Observatory Supernova Search (LOSS; Li et al. 2000), the Panoramic Survey Telescope & Rapid Response System (Pan-STARRRS; Kaiser et al. 2002), the Texas Supernova Search (Quimby 2006), the Sloan Digital Sky Survey (SDSS) Supernova Survey (Frieman et al. 2008), the Catalina Real-Time Transient Survey (CRTS; Drake et al. 2009), and the Palomar Transient Factory (PTF; Law et al. 2009), the La Silla-QUEST (LSQ) Low Redshift Supernova Survey (Baltay et al. 2013), the Mobile Astronomical System of TElescope Robots (MAS-TER; Gorbovskoy et al. 2013) supernova survey, and the Optical Gravitational Lensing Experiment-IV (OGLE-IV; Wyrzykowski et al. 2014) survey, among numerous others. However, despite the number of such surveys, there was no optical survey that surveyed the entire visible night sky on a rapid cadence to find the bright, nearby supernovae that can be studied in the greatest detail and have the greatest impact on our understanding of these violent events. This changed in 2013 with the creation of the All-Sky Automated Survey for SuperNovae (ASAS-SN¹; Shappee et al. 2014e).

ASAS-SN is a long-term project designed to monitor the entire sky on a rapid cadence to find nearby supernovae (e.g., Holoien et al. 2014h; Shappee et al. 2015a; Dong et al. 2016) and other bright transients, such as tidal disruption events (Holoien et al. 2014f, 2016a,b), AGN flares (Shappee et al. 2014e), and stellar outbursts (Holoien et al. 2014i; Schmidt et al. 2014). This is accomplished using telescopes with 14-cm aperture lenses, giving a 4.5×4.5 degree field-of-view and a limiting V-band magnitude of $m_V \sim 17$. Data are downloaded, reduced, and searched in real-time, allowing for rapid discovery and response (see Shappee et al. (2014e) for further technical details).

ASAS-SN began its real-time sky survey in 2013 April with our first unit, Brutus, consisting of two telescopes on a common mount hosted at the Las Cumbres Observatory Global Telescope Network (LCOGT; Brown et al. 2013) site on Mount Haleakala, Hawaii. In late 2013, Brutus was upgraded with two additional cameras, giving a sky coverage of roughly 10000 square degrees per clear night. In the spring of 2014 we deployed our second unit, Cassius, again consisting of two telescopes on a common mount, at the LCOGT site at Cerro Tololo, Chile. Cassius officially began on-sky operations on 2014 May 1, and we consider this the official start date of the two-hemisphere ASAS-SN. Cassius was upgraded to four telescopes in 2015 July, and ASAS-SN now covers roughly 20000 square degrees per clear night, and covers the entire observable sky (~ 30000 square degrees on a given night) with a cadence of 2-3 days.

While overall we discover fewer supernovae than some other professional surveys, by design, all of ASAS- SN's discoveries are the "best and brightest", allowing them to be

followed up over a wide wavelength range using only modest resources. A 1-m telescope is often more than sufficient to obtain a spectrum of an ASAS-SN discovery, and every candidate ASAS-SN supernova has been spectroscopically observed, confirmed, and classified.

ASAS-SN's survey approach is untargeted, and our discoveries are not limited to specific types of galaxies. In fact, roughly a quarter of the host galaxies of ASAS-SN supernovae have not had a previously determined spectroscopic redshift prior to the discovery of the supernova, and in a few cases ASAS-SN hosts have not been identified as galaxies in any existing catalog. The ASAS-SN sample provides a new and unbiased tool for doing population studies of supernovae and their host galaxies in the nearby universe.

In this manuscript, the first of what will be a series of yearly catalogs provided by the ASAS-SN team, we present collected information on supernovae discovered by ASAS-SN in 2013 and 2014 and their host galaxies. In addition, we provide the same information for bright supernovae (those with $m_V \leqslant 17$) discovered by amateur astronomers and other professional surveys after ASAS-SN became operational in both hemispheres in order to construct a full sample of nearby supernovae. The analyses and information presented here supersedes our Astronomer's Telegrams (ATels), all of which are cited in this manuscript, and the information publicly available on ASAS-SN web pages.

In §2 we give details on the sources of the information presented in this catalog. In §3, we give statistics on the supernovae and hosts in the full sample, provide some basic analyses of the data, and discuss some of the overall trends for estimated distances and absolute magnitudes seen in the sample. Finally, in §4, we conclude with remarks about the overall findings and look at how future ASAS-SN catalogs will be able to improve our analyses.

2 DATA SAMPLES

Here we describe the sources of the data collected for our supernova and host galaxy samples, which are presented in Tables 1, 2, 3, and 4.

2.1 The ASAS-SN Supernova Sample

The ASAS-SN supernova sample, listed in Table 1, includes all supernovae discovered by ASAS-SN between 2013 April 1 (the start of real-time survey operations) and 2014 December 31. The names, discovery dates, host names, and host offsets for the supernovae discovered by ASAS-SN were collected from our discovery Astronomer's Telegrams (ATels), which are cited in Table 1. If an IAU name was assigned to an ASAS-SN supernova, that name is also given. Redshifts have been spectroscopically measured from classification spectra in all cases, and for cases where a host galaxy redshift was previously measured and the transient redshift is consistent with the host redshift, we list the redshift of the host obtained from the NASA/IPAC Extragalactic Database (NED)². For cases where a host redshift was not

¹ http://www.astronomy.ohio-state.edu/~assassin/

https://ned.ipac.caltech.edu/

available, the redshifts are measured from features in the supernova spectrum, and we report the redshifts given in the classification telegrams.

To obtain supernova coordinates, we solved the astrometry in follow-up images using astrometry.net (Barron et al. 2008) and measured a centroid position of the supernova using IRAF. This approach typically yields errors of <1.0in position and is significantly more accurate than the coordinates measured from ASAS-SN data directly. Follow-up images were obtained using the LCOGT 1-m telescopes at McDonald Observatory, Cerro Tololo Inter-American Observatory, Siding Springs Observatory, and the South African Astronomical Observatory (Brown et al. 2013); the Ohio State Multi-Object Spectrograph (OSMOS; Martini et al. 2011) mounted on the MDM Observatory Hiltner 2.4-m telescope; the Wide Field Reimaging CCD Camera (WFCCD) mounted on the Las Campanas Observatory du Pont 2.5m telescope; the Swift UltraViolet and Optical Telescope (UVOT; Roming et al. 2005); the Las Campanas Observatory Swope 1-m telescope; the IO:O imager mounted on the 2-m Liverpool Telescope (LT; Steele et al. 2004); A Novel Dual Imaging CAMera (ANDICAM; DePoy et al. 2003) mounted on the Small & Moderate Aperture Research Telescope System (SMARTS) 1.3-m telescope; or from amateur collaborators working with the ASAS-SN team. In many cases, the coordinates reported in our discovery telegrams were measured from follow-up images in this way, but for the cases where we had previously reported coordinates measured from ASAS-SN data we provide new, more accurate coordinates in Table 1.

Classifications are taken from classification telegrams, which are also cited in Table 1. For supernovae with classification telegrams indicating a best-fit age, we also give the approximate ages at discovery, measured in days relative to peak. In most cases, the supernovae were classified using either the Supernova Identification code (SNID; Blondin & Tonry 2007) or the Generic Classification Tool (GELATO³; Harutyunyan et al. 2008), both of which compare input spectra to template spectra to find the best match in terms of type and age. The classifications of two ASAS-SN supernova, ASASSN-13aw and ASASSN-13cc, were announced using Central Bureau Electronic Telegrams (CBETs), and we have listed the CBET numbers in lieu of an ATel citation in those cases.

One supernova, ASASSN-14ms, never had its classification announced publicly, and we report its classification based on spectra obtained between 2015 January 10 and 2015 February 15 using OSMOS mounted on the MDM Observatory Hiltner 2.4-m telescope, the Fast Spectrograph (FAST; Fabricant et al. 1998) mounted on the Fred L. Whipple Observatory Tillinghast 1.5-m telescope, and the Multi-Object Double Spectrographs (MODS; Pogge et al. 2010) mounted on the dual 8.4-m Large Binocular Telescope (LBT) on Mount Graham. Cross-correlation with a library of supernova templates using SNID shows good matches with Type Ib supernovae at a redshift of 0.065 ± 0.005 . These details are reported in Table 1.

The discovery and peak magnitudes listed in Table 1 are V-band, host-subtracted magnitudes from ASAS-SN, and

have been re-measured from ASAS-SN data for the purposes of this catalog. We define the "discovery magnitude" as the magnitude at the announced epoch of discovery. For cases where there were enough detections in our data, we performed a parabolic fit to the measured magnitudes, and we define the "peak magnitude" as the brighter value between the peak of the parabolic fit and the brightest magnitude measured in ASAS-SN data. For cases where there were too few measurements to perform a parabolic fit, the brightest measured magnitude is used as the peak magnitude. In some cases, re-reductions of the ASAS-SN data or changes in the method used to measure magnitudes has resulted in differences between the magnitudes given in Table 1 and those from the original discovery ATels. For completeness, we include all supernovae discovered by ASAS-SN in this catalog, including those that were fainter than $m_V = 17$. In the comparison analyses presented in §3, we exclude ASASSN-14lv, the only ASAS-SN supernova with $m_{V,peak} > 17$ in the ASAS-SN data, and all ASAS-SN supernovae discovered prior to 2014 May 1 so that our sample matches the non-ASAS-SN sample.

2.2 The Non-ASAS-SN Supernova Sample

The sample of bright supernovae that were not discovered by ASAS-SN, listed in Table 2, includes all spectroscopically confirmed supernovae with peak magnitudes $m_{peak} \leqslant 17$ discovered between 2014 May 1 and 2014 December 31. These dates were chosen so that the sample could be compared to the ASAS-SN supernovae discovered after ASAS-SN became operational in both hemispheres.

All data for non-ASAS-SN discoveries were compiled from the "latest supernovae" website maintained by D. W. Bishop (Gal-Yam et al. 2013). This page indexes discoveries reported from different channels and attempts to cross-link objects reported by different projects at different times, providing the best available source for collating information on supernovae discovered by various sources. The information presented in Table 2, including the names, IAU names, discovery dates, coordinates, redshifts, host names, host offsets, peak magnitudes, types, and discovery sources, were taken from this page when possible. In some cases, the website did not list a host name or host offset for the supernova, and this information was taken from NED, with the offset defined by the difference between the reported supernova and galaxy coordinates. For all supernovae in the sample, we give the primary name of the host galaxy in NED, which in some cases differs from the name listed on the latest supernovae website.

For supernovae discovered by other professional surveys, the name of the discovery group is listed. All supernovae discovered by non-professional astronomers are listed with a discovery source of "Amateurs" in order to distinguish these supernovae from those discovered by ASAS-SN and other professional surveys. As most other professional surveys are focused on fainter supernova discoveries than ASAS-SN, amateurs account for the largest number of bright supernova discoveries after ASAS-SN.

³ gelato.tng.iac.es

⁴ http://www.rochesterastronomy.org/snimages/

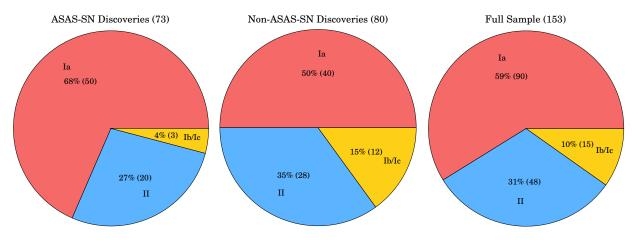


Figure 1. Left Panel: Pie chart breakdown of supernovae by type from the ASAS-SN sample. The breakdown by type is somewhat similar to that of an ideal magnitude-limited sample from Li et al. (2011), but with a slightly smaller fraction of Type Ia supernovae and a slightly larger faction of Type II supernovae. Center Panel: The same breakdown of supernova types in the Non-ASAS-SN sample. Here the fractions differ substantially from that of the ideal magnitude-limited sample, as the proportions of Type Ib/Ic and Type II to Type Ia are both significantly higher. Right Panel: The same breakdown of supernova types in the entire sample. While not as far off from the distribution of a magnitude-limited sample as the Non-ASAS-SN sample by itself, the overall sample still has a larger proportion of Type II and Type Ib/Ic supernovae than expected from Li et al. (2011).

Finally, Table 2 also indicates whether these supernovae were independently recovered while scanning ASAS-SN data. This allows us to quantify the impact ASAS-SN would have on the discovery of bright supernovae in the absence of other supernova searches. In §3.2, we examine the cases of supernovae discovered by non-ASAS-SN sources in the month of August 2014 that were not recovered by ASAS-SN in order to determine the reasons why ASAS-SN misses some bright supernova discoveries despite being unbiased and having a large coverage area.

2.3 The Host Galaxy Samples

For all host galaxies of the supernovae in both the ASAS-SN and the non-ASAS-SN samples, we collected Galactic extinction values and magnitudes in various photometric filters spanning from the near-ultraviolet (NUV) to the infrared (IR). The Galactic A_V was taken from Schlafly & Finkbeiner (2011) and gathered using NED. NUV magnitudes were taken from the Galaxy Evolution Explorer (GALEX) All Sky Imaging Survey (AIS). Optical ugriz magnitudes were taken from the Sloan Digital Sky Survey Data Release 12 (SDSS DR12; Alam et al. 2015), and IR JHK_S magnitudes were taken from the Two-Micron All Sky Survey (2MASS; Skrutskie et al. 2006) extended source catalog. W1 and W2magnitudes were taken from the Wide-field Infrared Survey Explorer (WISE; Wright et al. 2010) AllWISE source catalog. For cases where the host was not detected in the 2MASS data, we adopt an upper limit of the faintest detected host magnitude in our sample $(m_J > 16.5, m_H > 15.7)$ for the J- and H-bands.

In order to better examine trends between supernova offset and IR host magnitudes (see §3), we estimate a host K_S magnitude for those hosts that are not detected in 2MASS but are detected in the WISE W1-band by adding the mean $K_s - W1$ offset from the sample to the WISE W1 data. This offset was calculated by averaging the off-

sets for all hosts that have K_S and W1 detections in both the ASAS-SN and Non-ASAS-SN samples, and is equal to -0.64 magnitudes, with a scatter of 0.71 magnitudes and a standard error of 0.06 magnitudes. For those few remaining hosts that are not detected in either 2MASS or WISE data, we adopt an upper limit of the faintest detected host K_S magnitude in the combined host sample, $m_{K_S} > 15.6$. All extinction and host magnitude data are presented in Tables 3 and 4 for ASAS-SN hosts and non-ASAS-SN hosts, respectively.

3 ANALYSIS

3.1 Sample Analyses

Combining all the bright supernovae from both samples discovered on or after 2014 May 1 provides a total sample of 153 supernovae. Of these, 48% (73) were discovered by ASAS-SN, 29% (44) were discovered by amateurs, and 24% (36) were discovered by other professional surveys. By type, 90 were Type Ia supernovae, 48 were Type II supernovae, and 15 were Type Ib/Ic. ASAS-SN discovered 56% (50) of the Type Ia supernovae, 42% (20) of the Type II supernovae, and 20% (3) of the Type Ib/Ic supernovae. Amateurs discovered 26% (23), 29% (14), and 47% (7) of the Type Ia, Type II, and Type Ib/Ic supernovae, respectively, and other professional surveys accounted for the remaining 19% (17), 29% (14), and 33% (5) supernovae of each respective type.

Figure 1 shows an overall breakdown by type of the supernovae in the ASAS-SN sample, the non-ASAS-SN sample, and the full combined sample. Type Ia supernovae represent the largest fraction in all three samples, which is unsurprising for a magnitude-limited sample (e.g., Li et al. 2011). However, the ASAS-SN sample has a higher fraction of Type Ia supernovae than the non-ASAS-SN and full samples (67% vs. 50% and 59%, respectively), and more closely resembles the "ideal magnitude-limited sample" breakdown

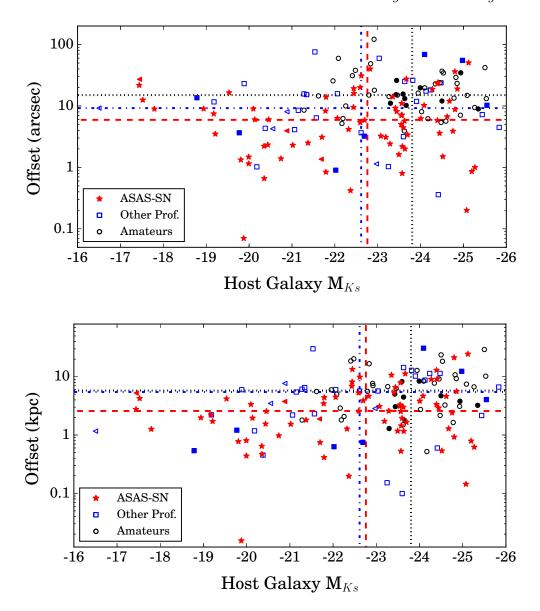


Figure 2. Upper Panel: Offset from the host nucleus in arcseconds versus absolute K_S -band host galaxy magnitude for supernovae discovered by ASAS-SN (red stars), amateur observers (black circles), and other professional surveys (blue squares). Filled points indicate that the supernovae were independently recovered by ASAS-SN. For hosts that were not detected in 2MASS but were detected in the WISE W1-band, the K_S magnitude was estimated by adding the mean $K_S - W1$ color to the WISE magnitude. Triangles indicate upper limits on the host galaxy magnitudes for hosts that were not detected in either 2MASS or WISE. Median magnitudes and offsets are indicated by a dashed line (ASAS-SN), a dotted line (Amateurs) and a dash-dotted line (other professionals) in colors matching the data points. The median magnitudes include the upper limits as well as measured magnitudes. Lower Panel: As above, but with the offset in kpc instead of arcseconds. In both cases, Amateurs are biased towards luminous hosts and larger offsets, while ASAS-SN has the smallest median offset whether it is measured in angular or physical separation from the host nucleus, indicating ASAS-SN is less biased against nuclear sources.

(79% Type Ia, 17% Type II, and 4% Type Ib/Ic) from Li et al. (2011) than the other two samples. In particular, the non-ASAS-SN sample has a very large fraction of Type Ib/Ic supernovae, which more closely resembles a volume-limited sample than a magnitude-limited one. The fraction of Type Ib/Ic supernovae in the full sample is high as well, though not as much so as in the non-ASAS-SN sample.

While other professional surveys discover more supernovae overall, ASAS-SN has been the dominant source of bright supernova discoveries since it became operational

in both hemispheres in 2014 May. In addition, due to the rapid cadence (roughly 3-5 days per field in most cases by the end of 2014), ASAS-SN often discovers supernovae shortly after explosion: of the 73 ASAS-SN supernovae with clear ages, 65% (46) were discovered prior to reaching their peak brightness. ASAS-SN has also discovered supernovae in many different types of host galaxies, and discovers a somewhat larger fraction of supernovae in galaxies without known redshifts than other sources: 22% (16) of the ASAS-SN supernovae were found in hosts without previous redshift

measurements, while only 16% (13) of the supernovae discovered by other surveys and amateurs were found in hosts with unknown redshifts.

The difference between ASAS-SN discoveries and the supernovae discovered by other sources is even clearer when examining their host galaxies and their offsets from the host nuclei. Figure 2 shows the host galaxy K_S -band absolute magnitude and the offset from the host nucleus for all supernovae in our sample, with horizontal and vertical lines marking the median values for each source (ASAS-SN, amateurs, or other professionals). To calculate absolute host magnitudes, supernova redshifts were converted to distances assuming a Λ CDM cosmology with $H_0 = 69.3 \text{ km s}^{-1} \text{ Mpc}^{-1}$, $\Omega_M = 0.29$, and $\Omega_{\Lambda} = 0.71$. As described in §2.3, for cases where the host galaxy was not detected in 2MASS but is detected in WISE W1-band observations, we estimate a K_S magnitude by adding the mean $K_S - W1$ offset from the sample to the W1 magnitude, and for those hosts that are not detected in either 2MASS or WISE data, we assume an an apparent magnitude upper limit of $m_{K_S} > 15.6$. As a guide to the overall magnitude scale, an L_* galaxy has $M_* = -24.2$ (Kochanek et al. 2001).

As can be seen in the figure, amateurs are clearly biased towards more luminous galaxies and larger offsets from the host nucleus, which is not surprising given that they tend to observe brighter, closer galaxies and use less sophisticated detection techniques than professional surveys. While this approach allows amateurs to obtain many observations of bright galaxies per night, increasing their chances of finding supernovae in such galaxies, it biases them against finding supernovae in fainter hosts (see below). Looking at the median offset of discovered supernovae from their hosts, other professional surveys do find supernovae with smaller angular separations than amateurs (median value of 9"2 vs. 15"0), but when measured in kpc both exhibit a median offset of roughly 5.5 kpc. In constrast, ASAS-SN discoveries have median offsets of 5".9 and 2.6 kpc, demonstrating that ASAS-SN is less biased against discoveries close to the host nucleus than either comparison group. This is consistent with the higher rate of tidal disruption events that ASAS-SN finds compared to other surveys (see Holoien et al. 2016b), and quite remarkable given our ~ 16.0 PSF FWHM.

Supernovae discovered by other professional surveys have slightly fainter median host K_S luminosities than those discovered by ASAS-SN or amateurs ($M_{K_S} \simeq -22.6$ vs. $M_{K_S} \simeq -22.7$ vs. $M_{K_S} \simeq -23.8$ for other professionals, ASAS-SN, and amateurs, respectively). However, the median magnitudes for the ASAS-SN and other professional samples are consistent given the uncertainties, so the clearer distinction is between professional surveys, ASAS-SN included, and amateurs.

The impact ASAS-SN has had on the discovery of bright supernovae can be most clearly seen in Figure 3, which shows a histogram of supernovae with $m_{peak} \leqslant 17$ discovered by ASAS-SN and those discovered by other sources in each month of 2014. For completeness and to better illustrate the impact of the addition of our southern unit, we include information for all bright supernovae discovered from 2014 January 1 through 2014 December 31 in the figure, although for the reasons described above only non-ASAS-SN supernovae discovered after 2014 April 30 are included in Table 2.

Prior to our southern unit Cassius becoming opera-

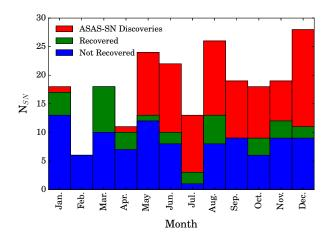


Figure 3. Histogram of bright supernova discoveries in each month of 2014. Supernovae discovered by ASAS-SN are indicated in red, supernovae discovered by other sources (professional and amateur) and independently recovered by ASAS-SN are indicated in green, and supernovae discovered by other sources but not recovered by ASAS-SN are indicated in blue. The impact of ASAS-SN becoming operational in both hemispheres in 2014 May can be clearly seen, as the number of ASAS-SN discoveries increases dramatically after that time. ASAS-SN accounts for the largest fraction of supernova discoveries in the latter half of the year, and also independently recovers a significant fraction of those supernovae that it does not discover. The total number of supernovae discovered per month has also increased since ASAS-SN became operational in the southern hemisphere, implying that ASAS-SN is discovering supernovae that would not be found by other professional or amateur searches.

tional, other supernova searches were discovering a large majority of bright, nearby supernovae. However, as Figure 3 shows, the addition of Cassius and improvements to our detection pipeline had a major impact on our overall detection efficiency. In the latter half of 2014, ASAS-SN becomes the dominant source of bright supernova discoveries. We also independently recover a significant fraction of supernovae discovered by other sources, and ASAS-SN discoveries plus recovered discoveries made by other groups account for at least 50% of all supernovae discovered in every month after May of 2014. The histogram also indicates that the average number of bright supernovae discovered per month increased after ASAS-SN became operational in both hemispheres, from 13 with a scatter of 6 supernovae per month to 21 with a scatter of 5 supernovae per month. This suggests that the rate of bright supernovae discovered per month increased from $\sim 13\pm 2$ supernovae per month prior to Cassius becoming operational to $\sim 21 \pm 2$ supernovae per month afterwards, providing 3.6σ evidence that the discovery rate increased after ASAS-SN became operational in the southern hemisphere. This implies that ASAS-SN is discovering supernovae that would not otherwise be discovered by other professional or amateur surveys, and thus that we will be able to construct a more complete sample of bright, nearby

Figure 4 shows the redshift distribution of the supernovae in our full sample, divided by type. The distribution shows a clear distinction between Type Ia and Type II supernovae, with the Type II supernovae typically found in nearer galaxies and the Type Ia supernovae typically found farther

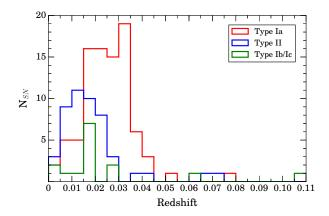


Figure 4. Histograms of the redshifts of the supernovae in our sample with a redshift bin width of 0.005. Type Ia supernovae are shown in red, Type II supernovae are shown in blue, and Type Ib/Ic supernovae are shown in green. Subtypes (e.g., SN 1991T-like Type Ia supernovae) are included. As expected from a magnitude-limited sample, Type II supernovae are predominantly found at lower redshifts while Type Ia supernovae are found at comparatively higher redshifts.

away. Such a distribution is what one would expect from a magnitude-limited sample, given that Type Ia supernovae are typically more luminous than Type II supernovae. The Type Ib/Ic distribution does seem to have a peak between z=0.15 and z=0.02, but with only 15 of these supernovae in the sample, it is difficult to determine whether this trend is real or an effect of the small sample size.

In Figure 5 we show a cumulative histogram of supernova peak magnitudes with $13.5 < m_{peak} < 17.0$, with the ASAS-SN discoveries, ASAS-SN discoveries and recovered supernovae, and all supernovae from our sample shown in red, blue, and black, respectively. On the bright end of the figure ($m \lesssim 14.4$), the discoveries are dominated by those discovered by amateurs, as there are far fewer galaxies at the redshifts of these supernovae, allowing them to be targeted with high cadence by the large number of interested amateurs. However, for $m \gtrsim 14.4$, ASAS-SN discoveries make up half or more of the total sample. As the peak magnitude approaches 17, the distribution flattens, as the supernovae spend less time at magnitudes bright enough to be found by ASAS-SN.

While we are deferring a discussion of supernova rates to the 2015 sample when our system was more stable and our sample was larger, Figure 5 also illustrates the magnitude completeness of our sample. The green dashed line in the figure shows the expected number of supernovae for a Euclidian universe, $N \propto f^{-3/2}$, where f is the flux of the supernova. The fit has been normalized to the full sample to show that the distribution of the entire sample follows this expectation for $m_{peak} \lesssim 15.8$, beyond which the distribution flattens. This cannot be used to determine rates because it does not address the absolute normalization of the fit, but it implies that our sample is roughly complete for all supernovae with $m_{peak} \lesssim 15.8$, and then begins to drop. At $m_{peak} = 17$, the sample is roughly 50% complete, if the true distribution follows this Euclidean expectation.

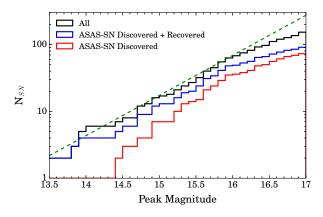


Figure 5. Cumulative histogram of supernovae discovered at different peak magnitudes, with a 0.1 magnitude bin width. The red line represents only those supernovae discovered by ASAS-SN, the blue line includes both those supernovae discovered by ASAS-SN and those independently recovered by ASAS-SN, and the black line shows all supernovae in our sample. The green dashed line shows the number of supernovae expected in a Euclidian universe $(N \propto f^{-3/2})$, where f is the flux of the supernova), normalized to the full sample. The full sample roughly follows this fit for $m \lesssim 15.8$, and then the distribution flattens. This implies the sample is roughly complete for $m_{peak} \lesssim 15.8$.

3.2 Examination of Missed Cases

While ASAS-SN has been very successful at discovering bright supernovae, there were still many bright supernovae discovered in 2014 by amateurs and other professional groups that we did not independently recover in our data. Ideally, we should recover all bright supernovae in the ASAS-SN survey area. Since this is not the case, we performed a retrospective study of the 13 supernovae discovered by groups other than ASAS-SN in 2014 August, in order to better understand the reasons why we might fail to recover supernovae that should be detectable.

Of the 13 supernovae discovered by others in 2014 August, five (PSN J01340299-0104458, SN 2014cc, SN 2014ce, SN 2014 cw, and SN 2014cy) were independently recovered in ASAS-SN data after discovery. For the purpose of this study, we focus on the eight cases where we did not recover the supernova in our data. Of these, two (PSN J02451711+4213503 and SN 2014dd) were discovered within 20 degrees of the Galactic plane. Due to the larger number of stars within the Galactic disk, we excluded fields that were within 20 degrees of the Galactic plane from our survey until 2014 December, when we felt confident that our pipeline was running smoothly and would be able to handle the likely additional noise in our subtracted images from this region. Thus, these two supernovae were outside the survey area in 2014 August, but would have likely been seen had they happened after these fields were added to our search.

Two of the remaining six missed supernovae (SN 2014da and OGLE-2014-SN-067) were flagged as transients during our data search, but were rejected as likely false positives. SN 2014da was visible in our data on the day its discovery was announced, but was not flagged as an existing supernova. It was not flagged until nearly 50 days after discovery, and was dismissed as the host galaxy had shown previous variability in our data. The host had also been flagged as

a possible transient during commissioning observations in 2012. In this case, the previous detection and rejection of the host biased us against discovering the supernova. In the case of OGLE-2014-SN-067, the transient is very clear and bright in our data and was flagged as a possible transient 12 days before its announcement by OGLE. However, the host galaxy is faint and multiple stars are nearby, so the transient case was closed as a probable variable star. In this case, if we had continued to monitor the source, it would have been detected in multiple epochs prior to the OGLE announcement, and likely would have been flagged as a supernova.

The remaining four cases (SN 2014cb, SN 2014cd, SN 2014cj, and MASTER OT J162412.26+091303.0, with peak magnitudes of 16.4, 15.8, 17.0, and 16.6, respectively) were not flagged as transients in our data search. Two of these cases, SN 2014cb and SN 2014cj, were not well-observed around the discovery epoch: the previous observation to the discovery was more than two weeks prior in both cases, and the next was at least 4 days after discovery. Both of these supernovae were discovered in fields monitored by our southern unit, and the cadence of observations was likely affected by weather and some minor mechanical issues with Cassius during 2014 August. SN 2014cb is only faintly visible in one epoch, and likely would never have been flagged, but SN 2014cj is somewhat clearer, and likely should have been a recovered case. Conversely, the fields for both SN 2014cd and MASTER OT J162412.26+091303.0 were imaged with good cadence (< 3 days) before and after discovery, but again were not flagged. In both cases, the subtracted images from the time were not very clean, and while the supernovae were visible in our data, the PSFs changed from epoch-toepoch and there are poorly subtracted sources nearby. It is likely that our pipeline filtered these sources as unlikely to be real due to the quality of the data, and thus that they were not viewed by a human until this retrospective study. Since the ASAS-SN pipeline flags thousands of possible sources per night, it is necessary to filter out all but the most likely for review by our team members, and unfortunately that means that we will occasionally miss cases such as these.

The upshot of this study is that many of these missed cases are likely to be at least recovered, if not discovered, by ASAS-SN under normal operations today. During the period from 2014 May 1 to 2014 December 31, the fields of 18% (11) of the 62 supernovae that were not recovered by ASAS-SN were not observed within a week of discovery. Since the Galactic plane is now part of our survey area, we survey the entire visible sky, and we would not miss candidates simply due to their location. Assuming good weather and no mechanical issues, our cadence should be no more than a few days between observations of a field, meaning we are unlikely to completely miss cases due to poor cadence. While it is likely impossible to completely eliminate cases like SN 2014cd and MASTER OT J162412.26+091303.0, our pipeline has now been running for over two years and incorporates various improvements, such as the use of machine learning algorithms (Woźniak et al. in press) to help us identify the "borderline" cases, allowing us to follow up more candidates such as these. Results in future ASAS-SN catalogs will illuminate whether significant improvement has been made since 2014, or whether some of these failure modes still need to be addressed. Keep in mind, however, that we can regard other surveys as helping to protect ASAS-SN against errors in future statistical analysis.

4 CONCLUSION

In this manuscript we have provided the first comprehensive, unbiased catalog of spectroscopically confirmed bright supernovae discovered in 2013 and 2014 by ASAS-SN and discovered in the last 7 months of 2014 by other professional surveys and amateur astronomers. We also present redshifts, Galactic extinction values, and UV-through-IR magnitudes of the host galaxies of all supernovae listed in the paper, providing a repository of information for use in future studies about host galaxy demographics. The full sample comprises 171 supernovae, 91 of which were discovered by ASAS-SN. We have also examined trends with supernova type, peak magnitude, and redshift, as well as the host galaxy absolute magnitudes and supernova offsets from the host nuclei. These trends suggest that while the sample presented in the paper most closely resembles that of an ideal magnitudelimited survey (e.g., Li et al. 2011), the proportion of Type Ia supernova is significantly smaller than expected.

We have also examined the success and impact of the ASAS-SN project on the discovery and follow-up of bright supernovae. As the only professional survey program to provide an unbiased, rapid-cadence survey of the nearby universe, ASAS-SN operates in a region of parameter space that is largely monitored only by amateur astronomers who tend to target bright nearby galaxies for their supernova searches. The evidence presented here (e.g., Figure 3) suggests that ASAS-SN is finding supernovae that would not be discovered if ASAS-SN did not exist. ASAS-SN systematically finds supernovae closer to the center of galaxies than both amateurs and other professional surveys and in significantly less luminous galaxies than amateurs. While our examination of missed supernova cases in §3.2 has identified a number of failure modes that cause us to miss nearby supernovae, our hardware and software have been improved in a number of ways since the end of 2014 that will help to mitigate these failure modes going forward. In our 2015 bright supernova catalog (Holoien et al., in prep.), we will examine missed supernovae in more detail to see which of these failure modes, if any, have been addressed and which need further improvement in order to make the ASAS-SN sample complete and unbiased, as is our goal.

The sample of supernovae discovered after 2014 May 1, when ASAS-SN became operational in both hemispheres, appears to be roughly complete in peak magnitude to $m_{peak} \simeq 15.8$, and roughly 50% complete to $m_{peak} = 17$. While the analyses presented here cannot be used to determine nearby supernovae rates, since the absolute normalization of the expected number of supernovae has not been addressed (by accounting for the exact sky coverage and time windows, for example), these are the precursors to rate calculations which will be presented in future work by the ASAS-SN team, including results from later years to build a significantly larger sample.

Such rate calculations could have a significant impact on a number of fields. Within a few hundred Mpc, the measured core-collapse rate is about half as big as expected from star formation rates in the same volume (e.g., Horiuchi et al. 2011, 2013), and new measurements of nearby supernovae, particularly from galaxy-blind surveys like ASAS-SN, are needed to address this discrepancy. Furthermore, nearby supernovae, besides being the easiest to study in the optical, are also the most promising objects for multi-messenger studies, which could include gravitational waves (e.g., Ando et al. 2013; Nakamura et al. 2016), MeV gamma rays from Type Ia supernovae (e.g., Horiuchi & Beacom 2010; Diehl et al. 2014; Churazov et al. 2015) and GeV-TeV gamma rays and neutrinos from rare types of core-collapse supernovae (e.g., Ando & Beacom 2005; Murase et al. 2011; Abbasi et al. 2012). Such joint measurements would greatly increase the scientific reach of ASAS-SN discoveries.

This is the first of a yearly series of bright supernova catalogs which will be provided by the ASAS-SN team. While ASAS-SN makes all of its discoveries public, it is our hope that by collecting and publishing this information over the years that our survey runs, we will create convenient and useful data repositories that will allow for new and interesting population studies of nearby supernovae and their hosts. We expect these catalogs to have a significant impact on fields such as supernova physics, cosmology, and time domain astronomy, and to provide a foundation for future deep surveys to build upon. By limiting itself to only bright supernovae, ASAS-SN will not find as many supernovae as other professional surveys, but it does find the best and brightest, and these catalogs are just one of the ways it will continue to have an impact on supernova studies going forward.

ACKNOWLEDGMENTS

The authors thank LCOGT and its staff for their continued support of ASAS-SN.

ASAS-SN is supported by NSF grant AST-1515927. Development of ASAS-SN has been supported by NSF grant AST-0908816, the Center for Cosmology and Astro-Particle Physics at the Ohio State University, the Mt. Cuba Astronomical Foundation, and by George Skestos.

TW-SH is supported by the DOE Computational Science Graduate Fellowship, grant number DE-FG02-97ER25308. BJS is supported by NASA through Hubble Fellowship grant HST-HF-51348.001 awarded by the Space Telescope Science Institute, which is operated by the Association of Universities for Research in Astronomy, Inc., for NASA, under contract NAS 5-26555. Support for JLP is in part provided by FONDECYT through the grant 1151445 and by the Ministry of Economy, Development, and Tourism's Millennium Science Initiative through grant IC120009, awarded to The Millennium Institute of Astrophysics, MAS. SD is supported by "the Strategic Priority Research Program-The Emergence of Cosmological Structures" of the Chinese Academy of Sciences (Grant No. XDB09000000) and Project 11573003 supported by NSFC. JFB is supported by NSF grant PHY-1404311. PRW acknowledges support from the US Department of Energy as part of the Laboratory Directed Research and Development program at LANL.

This research has made use of the XRT Data Analysis Software (XRTDAS) developed under the responsibility of the ASI Science Data Center (ASDC), Italy. At Penn State

the NASA Swift program is support through contract NAS5-00136

This research was made possible through the use of the AAVSO Photometric All-Sky Survey (APASS), funded by the Robert Martin Ayers Sciences Fund.

This research has made use of data provided by Astrometry.net (Barron et al. 2008).

This paper uses data products produced by the OIR Telescope Data Center, supported by the Smithsonian Astrophysical Observatory.

Observations made with the NASA Galaxy Evolution Explorer (GALEX) were used in the analyses presented in this manuscript. Some of the data presented in this paper were obtained from the Mikulski Archive for Space Telescopes (MAST). STScI is operated by the Association of Universities for Research in Astronomy, Inc., under NASA contract NAS5-26555. Support for MAST for non-HST data is provided by the NASA Office of Space Science via grant NNX13AC07G and by other grants and contracts.

Funding for SDSS-III has been provided by the Alfred P. Sloan Foundation, the Participating Institutions, the National Science Foundation, and the U.S. Department of Energy Office of Science. The SDSS-III web site is http://www.sdss3.org/.

This publication makes use of data products from the Two Micron All Sky Survey, which is a joint project of the University of Massachusetts and the Infrared Processing and Analysis Center/California Institute of Technology, funded by NASA and the National Science Foundation.

This publication makes use of data products from the Wide-field Infrared Survey Explorer, which is a joint project of the University of California, Los Angeles, and the Jet Propulsion Laboratory/California Institute of Technology, funded by NASA.

This research has made use of the NASA/IPAC Extragalactic Database (NED), which is operated by the Jet Propulsion Laboratory, California Institute of Technology, under contract with NASA.

REFERENCES

Abbasi R. et al., 2012, A&A, 539, A60 Alam S. et al., 2015, ApJS, 219, 12

Ando S. et al., 2013, Reviews of Modern Physics, 85, 1401

Ando S., Beacom J. F., 2005, Physical Review Letters, 95, 061103 Arcavi I., Valenti S., Hosseinzadeh G., McCully C., Howell D. A., 2014a, The Astronomer's Telegram, 6661

Arcavi I., Valenti S., Hosseinzadeh G., Mccully C., Howell D. A., Sand D., 2014b, The Astronomer's Telegram, 6466

Arcavi I., Valenti S., Howell D. A., Hosseinzadeh G., 2014c, The Astronomer's Telegram, 6346

Arcavi I., Valenti S., Howell D. A., Sand D., 2014d, The Astronomer's Telegram, 6304

Baltay C. et al., 2013, PASP, 125, 683

Barron J. T., Stumm C., Hogg D. W., Lang D., Roweis S., 2008, AJ, 135, 414

Benetti S. et al., 2014a, The Astronomer's Telegram, $6185\,$

Benetti S. et al., 2014b, The Astronomer's Telegram, 6189

Blondin S., Tonry J. L., 2007, ApJ, 666, 1024

Brimacombe J. et al., 2014a, The Astronomer's Telegram, 6426 Brimacombe J. et al., 2014b, The Astronomer's Telegram, 6358 Brimacombe J. et al., 2014c, The Astronomer's Telegram, 6824 Brimacombe J. et al., 2014d, The Astronomer's Telegram, 6169

```
Brimacombe J. et al., 2014e, The Astronomer's Telegram, 6493
Brimacombe J. et al., 2014f, The Astronomer's Telegram, 6744
Brimacombe J. et al., 2014g, The Astronomer's Telegram, 6525
Brimacombe J. et al., 2014h, The Astronomer's Telegram, 6737
Brimacombe J. et al., 2014i, The Astronomer's Telegram, 6272
Brimacombe J. et al., 2014j, The Astronomer's Telegram, 6592
Brimacombe J. et al., 2014l, The Astronomer's Telegram, 6856
Brimacombe J. et al., 2014k, The Astronomer's Telegram, 6836
Brimacombe J. et al., 2014m, The Astronomer's Telegram, 6803
Brimacombe J. et al., 2013a, The Astronomer's Telegram, 5303
Brimacombe J. et al., 2013b, The Astronomer's Telegram, 5415
Brimacombe J. et al., 2014n, The Astronomer's Telegram, 6245
Brown T. M. et al., 2013, PASP, 125, 1031
Cao Y., Miller A., Duggan G., Kasliwal M., 2014, The As-
   tronomer's Telegram, 6131
Challis P., 2014, The Astronomer's Telegram, 6600
```

Chen T.-W., Jerkstrand A., Smartt S. J., Inserra C., Bruce A., Lawrence A., 2014, The Astronomer's Telegram, 6284

Childress M. et al., 2014a, The Astronomer's Telegram, 6832 Childress M., Scalzo R., Yuan F., Schmidt B., Tucker B., 2013, The Astronomer's Telegram, 5194

Childress M., Scalzo R., Yuan F., Zhang B., Ruiter A., Seitenzahl I., Schmidt B., Tucker B., 2014b, The Astronomer's Telegram,

Childress M., Scalzo R., Yuan F., Zhang B., Ruiter A., Seitenzahl I., Schmidt B., Tucker B., 2014c, The Astronomer's Telegram,

Childress M., Scalzo R., Yuan F., Zhang B., Ruiter A., Seitenzahl I., Schmidt B., Tucker B., 2014d, The Astronomer's Telegram,

Childress M., Scalzo R., Yuan F., Zhang B., Ruiter A., Seitenzahl I., Schmidt B., Tucker B., 2014e, The Astronomer's Telegram,

Childress M., Scalzo R., Yuan F., Zhang B., Ruiter A., Seitenzahl I., Schmidt B., Tucker B., 2014f, The Astronomer's Telegram, 6302

Churazov E. et al., 2015, ApJ, 812, 62

Conlon M. K., Foley R. J., Kirshner R. P., 2013, The Astronomer's Telegram, 5446

Conseil E. et al., 2014a, The Astronomer's Telegram, 6348 Conseil E. et al., 2014b, The Astronomer's Telegram, 6367 Conseil E. et al., 2014c, The Astronomer's Telegram, 6360 Conseil E. et al., 2014d, The Astronomer's Telegram, 6521 Conseil E. et al., 2014e, The Astronomer's Telegram, 6521 Cruz I. et al., 2014a, The Astronomer's Telegram, 6397 Cruz I. et al., 2014b, The Astronomer's Telegram, 6342

Davis A. B. et al., 2014a, The Astronomer's Telegram, 6150 Davis A. B. et al., 2014b, The Astronomer's Telegram, 6151

Davis A. B. et al., 2014c, The Astronomer's Telegram, 6196

Davis A. B. et al., 2014d, The Astronomer's Telegram, 6196 Davis A. B. et al., 2014e, The Astronomer's Telegram, 6196

Davis A. B. et al., 2014f, The Astronomer's Telegram, 6196

DePoy D. L. et al., 2003, in Society of Photo-Optical Instrumentation Engineers (SPIE) Conference Series, Vol. 4841, Instrument Design and Performance for Optical/Infrared Groundbased Telescopes, Iye M., Moorwood A. F. M., eds., pp. 827-838

Diehl R. et al., 2014, Science, 345, 1162

Dimitriadis G. et al., 2014a, The Astronomer's Telegram, 6749 Dimitriadis G. et al., 2014b, The Astronomer's Telegram, 6749 Dong S. et al., 2016, Science, 351, 257

Drake A. J. et al., 2009, ApJ, 696, 870

Elias-Rosa N. et al., 2014a, The Astronomer's Telegram, 6440 Elias-Rosa N. et al., 2014b, The Astronomer's Telegram, $6399\,$ Fabricant D., Cheimets P., Caldwell N., Geary J., 1998, PASP, 110, 79

Falco E., Berlind P., Calkins M., Prieto J. L., Stanek K. Z., Challis P., Kirshner R. P., 2014a, The Astronomer's Telegram, 6846

```
Falco E. et al., 2014b, The Astronomer's Telegram, 6353
Falco E. et al., 2014c, The Astronomer's Telegram, 6353
Falco E. et al., 2014d, The Astronomer's Telegram, 6353
Falco E. et al., 2014e, The Astronomer's Telegram, 6721
Fausnaugh M. et al., 2014, The Astronomer's Telegram, 6158
Fernandez J. M. et al., 2014, The Astronomer's Telegram, 6377
Firth R. et al., 2014, The Astronomer's Telegram, 6699
Frieman J. A. et al., 2008, AJ, 135, 338
Gal-Yam A., Mazzali P. A., Manulis I., Bishop D., 2013, PASP,
    125, 749
Gonzalez C. et al., 2014, The Astronomer's Telegram, 6517
Gorbovskoy E. S. et al., 2013, Astronomy Reports, 57, 233
Harutyunyan A. H. et al., 2008, A&A, 488, 383
Holoien T. W.-S. et al., 2013a, The Astronomer's Telegram, 5346
Holoien T. W.-S. et al., 2013b, The Astronomer's Telegram, 5346
Holoien T. W.-S. et al., 2014a, The Astronomer's Telegram, 6736
Holoien T. W.-S. et al., 2014b, The Astronomer's Telegram, 6252
Holoien T. W.-S. et al., 2014d, The Astronomer's Telegram, 6372
Holoien T. W.-S. et al., 2014c, The Astronomer's Telegram, 6277
Holoien T. W.-S. et al., 2014e, The Astronomer's Telegram, 6732
Holoien T. W.-S. et al., 2016a, preprint (arXiv:1602.01088)
Holoien T. W.-S. et al., 2016b, MNRAS, 455, 2918
Holoien T. W.-S. et al., 2014f, MNRAS, 445, 3263
Holoien T. W.-S. et al., 2014g, The Astronomer's Telegram, 6436
Holoien T. W.-S. et al., 2014h, preprint (arXiv:1411.3322)
Holoien T. W.-S. et al., 2014i, ApJ, 785, L35
Holoien T. W.-S. et al., 2014j, The Astronomer's Telegram, 6126
Holoien T. W.-S. et al., 2014k, The Astronomer's Telegram, 6283
Holoien T. W.-S. et al., 2014l, The Astronomer's Telegram, 6168
Holoien T. W.-S. et al., 2014m, The Astronomer's Telegram, 6637
Holoien T. W.-S. et al., 2014n, The Astronomer's Telegram, 6505
Holoien T. W.-S. et al., 2014o, The Astronomer's Telegram, 6795
Holoien T. W.-S. et al., 2014p, The Astronomer's Telegram, 6858
Holoien T. W.-S. et al., 2014q, The Astronomer's Telegram, 6860
Holoien T. W.-S. et al., 2014r, The Astronomer's Telegram, 6332
Holoien T. W.-S. et al., 2014s, The Astronomer's Telegram, 6133
Holoien T. W.-S. et al., 2014t, The Astronomer's Telegram, 6267
Holoien T. W.-S. et al., 2014u, The Astronomer's Telegram, 6297
Holoien T. W.-S. et al., 2014v, The Astronomer's Telegram, 6345
Holoien T. W.-S. et al., 2014w, The Astronomer's Telegram, 6219
Holoien T. W.-S. et al., 2014x, The Astronomer's Telegram, 6219
Holoien T. W.-S. et al., 2014y, The Astronomer's Telegram, 6438
Horiuchi S., Beacom J. F., 2010, ApJ, 723, 329
Horiuchi S., Beacom J. F., Bothwell M. S., Thompson T. A., 2013,
   ApJ, 769, 113
Horiuchi S., Beacom J. F., Kochanek C. S., Prieto J. L., Stanek
   K. Z., Thompson T. A., 2011, ApJ, 738, 154
Jha S. W., Pandya V., McCully C., Colmenero E. R., 2014, The
   Astronomer's Telegram, 6271
Jose J. et al., 2014, The Astronomer's Telegram, 6766
Kaiser N. et al., 2002, in Proceedings of the SPIE, Vol. 4836, Sur-
   vey and Other Telescope Technologies and Discoveries, Tyson
   J. A., Wolff S., eds., pp. 154-164
Kiyota S. et al., 2014a, The Astronomer's Telegram, 6683
Kiyota S. et al., 2014b, The Astronomer's Telegram, 6594
Kiyota S. et al., 2014c, The Astronomer's Telegram, 6794
Kiyota S. et al., 2014d, The Astronomer's Telegram, 6802
Kiyota S. et al., 2014e, The Astronomer's Telegram, 6853
Kiyota S. et al., 2014f, The Astronomer's Telegram, 6809
Kiyota S. et al., 2014g, The Astronomer's Telegram, 6809
Kiyota S. et al., 2014h, The Astronomer's Telegram, 6460
Kochanek C. S. et al., 2013a, The Astronomer's Telegram, 5177
Kochanek C. S. et al., 2001, ApJ, 560, 566
Kochanek C. S. et al., 2013b, The Astronomer's Telegram, 5138
Kochanek C. S. et al., 2013c, The Astronomer's Telegram, 5138
Konidaris N., Quimby R., Ben-Ami S., Ngeow C., Ofek E., Ritter
```

A., Cheng Y. C., Yu P. C., 2014, The Astronomer's Telegram,

6113

```
 \begin{array}{l} {\rm Law~N.~M.~et~al.,~2009,~PASP,~121,~1395} \\ {\rm Leonard~D.~C.~et~al.,~2014,~The~Astronomer's~Telegram,~6255} \\ {\rm Li~W.~et~al.,~2011,~MNRAS,~412,~1441} \end{array}
```

Li W. D. et al., 2000, in American Institute of Physics Conference Series, Vol. 522, American Institute of Physics Conference Series, Holt S. S., Zhang W. W., eds., pp. 103–106

Martini P. et al., 2013, The Astronomer's Telegram, 5667 Martini P. et al., 2011, PASP, 123, 187

Milisavljevic D., Parrent J., Margutti R., Kamble A., Drout M., Soderberg A., Patnaude D., 2014, The Astronomer's Telegram, 6363

Monard L. A. G. et al., 2014, The Astronomer's Telegram, 6579 Morrell N., Contreras C., Gonzalez C., Phillips M. M., Hsiao E. Y., Stritzinger M., Gall C., Holmbo S., 2014a, The Astronomer's Telegram, 6765

Morrell N., Contreras C., Gonzalez C., Phillips M. M., Hsiao E. Y., Stritzinger M., Gall C., Holmbo S., 2014b, The Astronomer's Telegram, 6765

Morrell N. et al., 2014c, The Astronomer's Telegram, 6508 Morrell N. et al., 2014d, The Astronomer's Telegram, 6508 Morrell N. et al., 2014e, The Astronomer's Telegram, 6510 Morrell N. et al., 2014f, The Astronomer's Telegram, 6392

Morrell N., Prieto J. L., 2013a, The Astronomer's Telegram, 5353 Morrell N., Prieto J. L., 2013b, The Astronomer's Telegram, 5351

Mosquera A. et al., 2014, The Astronomer's Telegram, 6105 Murase K., Thompson T. A., Lacki B. C., Beacom J. F., 2011, Physical Review D, 84, 043003

Nakamura K., Horiuchi S., Tanaka M., Hayama K., Takiwaki T., Kotake K., 2016, preprint (arXiv:1602.03028)

Nicholls B. et al., 2014a, The Astronomer's Telegram, 6831

Nicholls B. et al., 2014b, The Astronomer's Telegram, $6694\,$

Nicolas J. et al., 2014a, The Astronomer's Telegram, 6539

Nicolas J. et al., 2014b, The Astronomer's Telegram, 6389

Nicolas J. et al., 2014c, The Astronomer's Telegram, 6647

Nicolas J. et al., 2014d, The Astronomer's Telegram, $6714\,$

Nicolas J. et al., 2014e, The Astronomer's Telegram, $6798\,$

Nicolas J. et al., 2014f, The Astronomer's Telegram, 6500

Ochner P. et al., 2015, The Astronomer's Telegram, $6872\,$

Ochner P., Tomasella L., Benetti S., Cappellaro E., Elias-Rosa N., Pastorello A., Turatto M., 2014a, The Astronomer's Telegram, 6648

Ochner P., Tomasella L., Benetti S., Pastorello A., Elias-Rosa N., Cappellaro E., Terreran G., Turatto M., 2014b, The Astronomer's Telegram, 6161

Pastorello A., Turatto M., Tomasella L., Ochner P., Benetti S., Cappellaro E., Elias-Rosa N., 2013, The Astronomer's Telegram, 5655

Pogge R. W. et al., 2010, in Society of Photo-Optical Instrumentation Engineers (SPIE) Conference Series, Vol. 7735, Society of Photo-Optical Instrumentation Engineers (SPIE) Conference Series

Prieto J. L. et al., 2013a, The Astronomer's Telegram, 5363

Prieto J. L. et al., 2013b, The Astronomer's Telegram, 5363

Prieto J. L. et al., 2013c, The Astronomer's Telegram, 5343

Prieto J. L. et al., 2013d, The Astronomer's Telegram, 5343

Prieto J. L. et al., 2013e, The Astronomer's Telegram, $5343\,$

Prieto J. L. et al., 2014a, The Astronomer's Telegram, $6249\,$

Prieto J. L. et al., 2014b, The Astronomer's Telegram, $6293\,$

Prieto J. L. et al., 2014c, The Astronomer's Telegram, 6293

Prieto J. L. et al., 2014d, The Astronomer's Telegram, $6293\,$

Prieto J. L. et al., 2014e, The Astronomer's Telegram, $6293\,$

Prieto J. L., Sheffield A., Wagner R. M., Woodward C. E., Starrfield S. G., Hounsell R. A., 2013f, The Astronomer's Telegram, 5508

Prieto J. L. et al., 2013g, The Astronomer's Telegram, 5333

Prieto J. L. et al., 2013h, The Astronomer's Telegram, 5460

Prieto J. L. et al., 2014f, The Astronomer's Telegram, 5820

Prieto J. L. et al., 2013i, The Astronomer's Telegram, 5110

```
Prieto J. L. et al., 2013j, The Astronomer's Telegram, 5110
Prieto J. L. et al., 2013k, The Astronomer's Telegram, 5181
Quimby R. M., 2006, PhD thesis, The University of Texas at Austin
```

Romero-Canizales C. et al., 2014, The Astronomer's Telegram, 6618

Roming P. W. A. et al., 2005, SSR, 120, 95 $\,$

Schlafly E. F., Finkbeiner D. P., 2011, ApJ, 737, 103

Schmidt S. J. et al., 2014, ApJ, 781, L24

Shappee B. J. et al., 2014a, The Astronomer's Telegram, 6112

Shappee B. J. et al., 2014b, The Astronomer's Telegram, 6152

Shappee B. J. et al., 2014c, The Astronomer's Telegram, $6152\,$

Shappee B. J. et al., 2014d, The Astronomer's Telegram, $6143\,$

Shappee B. J. et al., 2013a, The Astronomer's Telegram, $5654\,$

Shappee B. J. et al., 2015a, preprint (arXiv:1507.04257)

Shappee B. J. et al., 2014e, ApJ, 788, 48

Shappee B. J. et al., 2014f, The Astronomer's Telegram, $6812\,$

Shappee B. J. et al., 2014g, The Astronomer's Telegram, $6812\,$

Shappee B. J. et al., 2015b, The Astronomer's Telegram, 6882

Shappee B. J. et al., 2015c, The Astronomer's Telegram, $6882\,$

Shappee B. J. et al., 2015d, The Astronomer's Telegram, 6882

Shappee B. J. et al., 2015e, The Astronomer's Telegram, 6882

Shappee B. J. et al., 2015f, The Astronomer's Telegram, 6882

Shappee B. J. et al., 2013b, The Astronomer's Telegram, 5665

Skrutskie M. F. et al., 2006, AJ, 131, 1163

Stanek K. Z. et al., 2014a, The Astronomer's Telegram, 6830

Stanek K. Z. et al., 2014b, The Astronomer's Telegram, 6301

Stanek K. Z. et al., 2014c, The Astronomer's Telegram, $6318\,$

Stanek K. Z. et al., 2014d, The Astronomer's Telegram, 6260

Stanek K. Z. et al., 2014e, The Astronomer's Telegram, 6404

Stanek K. Z. et al., 2014f, The Astronomer's Telegram, 6102

Stanek K. Z. et al., 2014g, The Astronomer's Telegram, 6269

Stanek K. Z. et al., 2013a, The Astronomer's Telegram, 5183

Stanek K. Z. et al., 2013a, The Astronomer's Telegram, 5193

Steele I. A. et al., 2004, in Society of Photo-Optical Instrumentation Engineers (SPIE) Conference Series, Vol. 5489, Ground-based Telescopes, Oschmann Jr. J. M., ed., pp. 679–692

Stritzinger M., Hsiao E. Y., Taddia F., 2014, The Astronomer's Telegram, 6580

Takats K., Bufano F., Pignata G., Prieto J. L., 2014a, The Astronomer's Telegram, 6384

Takats K., Bufano F., Pignata G., Prieto J. L., 2014b, The Astronomer's Telegram, 6384

Tartaglia L. et al., 2014, The Astronomer's Telegram, 6417

Thorstensen J. et al., 2014a, The Astronomer's Telegram, 6571

Thorstensen J. et al., 2014b, The Astronomer's Telegram, 6571

Thorstensen J. et al., 2014c, The Astronomer's Telegram, 6801

Tomasella L., Benetti S., Pastorello A., Cappellaro E., Elias-Rosa N., Ochner P., Turatto M., 2014a, The Astronomer's Telegram, 6321

Tomasella L., Ochner P., Benetti S., Cappellaro E., Pastorello A., Elias-Rosa N., Tartaglia L., Turatto M., 2014b, The Astronomer's Telegram, 6290

Wagner R. M. et al., 2014a, The Astronomer's Telegram, 6203

Wagner R. M. et al., 2014b, The Astronomer's Telegram, 6420

Wagner R. M. et al., 2014c, The Astronomer's Telegram, 6420

Wright E. L. et al., 2010, AJ, 140, 1868

Wyrzykowski Ł. et al., 2014, Acta Astron., 64, 197

Zhang J., Wang X., 2014a, The Astronomer's Telegram, 6827

Zhang J., Wang X., 2014b, The Astronomer's Telegram, 6545

Zhang J., Wang X., 2014c, The Astronomer's Telegram, 6814

Zhang J., Wang X., 2014d, The Astronomer's Telegram, 6813

Zhang T., Sai H., Li W., Wang X., 2014, The Astronomer's Telegram, 5823

Zwicky F., 1938, ApJ, 88, 529

Zwicky F., 1942, ApJ, 96, 28

Table 1. ASAS-SN Supernovae

	IAU	Discovery						Offset		Age			
SN Name	$Name^a$	Date	RA^b	$\mathrm{Dec.}^{b}$	Redshift	V_{disc}^{c}	V_{peak}^{c}	$V_{disc}^{c} V_{peak}^{c} (arcsec)^{d}$	Type	at Disc. ^e	at Disc. ^e Host Name	Discovery ATel	Classification $ATel^{f,g}$
ASASSN-13an	2013da	2013da 2013-06-05.34 13:45:36.22 -07:19:32.5 0.0216	13:45:36.22	-07:19:32.5	0.0216	16.3	15.8	3.51	Ia	0	2MASX J13453653-0719350	Prieto et al. (2013i)	Prieto et al. (2013j)
ASASSN-13ar	2013dl	$2013-06-17.61 \ 01:18:41.89 \ -07:26:41.9 \ 0.01775$	01:18:41.89	-07:26:41.9	0.01775	15.1	14.8	30.12	Ia	-4	VV 478	Kochanek et al. (2013b)	Kochanek et al. (2013c)
ASASSN-13av	2013ei	$2013-06-26.47 \ \ 21:26:31.84 \ \ +12:10:48.8 \ \ 0.01729$	21:26:31.84	+12:10:48.8	0.01729	15.7	15.7	15.23	Ia	ဇှ	NGC 7068	Kochanek et al. (2013a)	Prieto et al. (2013k)
ASASSN-13aw	2013 dr	2013-07-01.40 17:19:30.10 +47:42:03.4 0.016835	17:19:30.10	+47:42:03.4	0.016835	16.0	15.0	9.34	Ia	8	CGCG 252-043	Stanek et al. (2013a)	CBET 003576
ASASSN-13bb	2013ef	2013-07-04.56 $01:55:20.87 +06:36:33.9$ 0.017405	01:55:20.87	+06:36:33.9	0.017405	16.0	15.7	19.56	Ia	-1	UGC 01395	Stanek et al. (2013b)	Childress et al. (2013)
ASASSN-13cc	2013ex	2013 - 08 - 19.62 05 : 32 : 46.62 -14 : 02 : 46.2 0.01044	05:32:46.62	-14:02:46.2	0.01044	15.6	15.0	65.44	Ia		NGC 1954	Brimacombe et al. (2013a)	CBET 003635
ASASSN-13ch		2013 - 08 - 28.24 16.16 : 33.97 -00 : 35.27.3 0.01646	16:16:33.97	-00:35:27.3	0.01646	15.8	15.8	7.80	Ia	-2	CGCG 023-030	Prieto et al. (2013g)	Prieto et al. (2013c)
ASASSN-13cj		2013-08-27.27 16:17:11.08 +04:33:14.7 0.018	16:17:11.08	+04:33:14.7	0.018	15.3	15.3	3.51	Ia	ကု	CGCG 051-075	Prieto et al. (2013d)	Prieto et al. (2013e)
ASASSN-13co		2013-08-29.39 21:40:38.42 +06:30:36.4 0.023063	21:40:38.42	+06:30:36.4	0.023063	17.0	16.8	3.03	IIP	ကု	CGCG 402-014	Holoien et al. (2013a)	Morrell & Prieto (2013a)
ASASSN-13cp		2013-08-30.24 15:33:49.29 +21:08:20.3 0.023576	15:33:49.29	+21:08:20.3	0.023576	15.9	15.9	11.22	Ia	-1	ARK 477	Holoien et al. (2013b)	Morrell & Prieto (2013b)
ASASSN-13cu		2013-09-01.43 00:40:10.14 -10:26:25.9 0.0272	00:40:10.14	-10:26:25.9	0.0272	17.0	16.6	6.12	Ia	7	VIII Zw 035	Prieto et al. (2013a)	Prieto et al. (2013b)
ASASSN-13dd		$2013-09-24.63 \ 09:07:36.82 \ +03:23:38.7 \ 0.01255$	09:07:36.82	+03:23:38.7	0.01255	15.2	15.2	5.44	Ia	-2	NGC 2765	Brimacombe et al. (2013b)	Conlon, Foley & Kirshner (2013)
ASASSN-13dl		2013-10-10.51 07:38:49.33 +58:12:43.2 0.02	07:38:49.33	+58:12:43.2	0.027	16.6	16.6	2.00	Ia	2	Uncatalogued	Prieto et al. (2013h)	Prieto et al. (2013f)
ASASSN-13dm 2013hk	2013hk	2013-12-04.86 03:02:11.03 +15:55:37.9 0.017	03:02:11.03	+15:55:37.9	0.017	15.9	15.6	1.08	Ia	1	2MASX J03021111+1555387	Shappee et al. (2013a)	Pastorello et al. (2013)
ASASSN-13dn		2013-12-15.60 12:52:58.37 +32:25:05.3 0.022805	12:52:58.37	+32:25:05.3	0.022805	16.0	15.8	21.42	Π		SDSS J125258.03+322444.3	Shappee et al. (2013b)	Martini et al. (2013)
ASASSN-14ad		2014-01-26.47 12:40:11.10 +18:03:32.8 0.0264	12:40:11.10	+18:03:32.8	0.0264	16.9	16.9	9.85	Ia	9-	KUG 1237+183	Prieto et al. (2014f)	Zhang et al. (2014)
ASASSN-14ar		2014-04-24.28 09:09:41.68 +37:36:07.6 0.02298	09:09:41.68	+37:36:07.6	0.02298	16.7	16.0	1.41 Ia	a-91bg	-5	IC 0527	Stanek et al. (2014f)	Mosquera et al. (2014)
ASASSN-14as		2014-05-01.37 12:57:34.11 +35:31:35.8 0.03744	12:57:34.11	+35:31:35.8	0.03744	16.9	16.9	8.14	Ia	œ	MGC +06-29-001	Shappee et al. (2014a)	Konidaris et al. (2014)
ASASSN-14at	2014ay	2014-05-04.47 17:55:05.31 +18:15:27.4 0.010431	17:55:05.31	+18:15:27.4	0.010431	16.7	16.2	0.07	Π		UGC 11037	Holoien et al. (2014j)	Cao et al. (2014)
ASASSN-14ax		2014-05-04.47 17:10:00.68 +27:06:20.1 0.033	17:10:00.68	+27:06:20.1	0.033	16.8	16.4	99.0	Ia	5-	SDSS J171000.69+270619.5	Holoien et al. (2014s)	Shappee et al. (2014d)
									1				

This table is available in its entirety in a machine-readable form in the online journal. A portion is shown here for guidance regarding its form and content.

IAU name is not provided if one was not given to the supernova.

Right ascension and declination are given in the J2000 epoch.

All magnitudes are V-band magnitudes from ASAS-SN.

Office indicates the offset of the SN in arcseconds from the coordinates of the host nucleus, taken from NED.

Discovery ages are given in days relative to peak. All ages are approximate and are only listed if a clear age was given in the classification telegram.

ASASSN-13aw and ASASSN-13cc were classified via CBET, and the CBET number is given instead of an ATel citation in those cases.

ASASSN-14ms was never publicly classified prior to this work, and thus no ATel citation is available.

Table 2. Non-ASAS-SN Supernovae

	IAU	Discovery					Offset				
SN Name	$Name^a$	Date	RA^b	$\mathrm{Dec.}^{b}$	Redshift	Redshift m_{peak}^{c} (arcsec) ^d	$(arcsec)^d$	Туре	Type Host Name	Discovered By ^e Recovered? ^f	$\operatorname{Recovered}^f$
2014bz	2014bz	2014-05-06.16 13:56:04.19		-43:35:09.9 0.025	0.025	16.9	37.95	Ia	2MASX J13560316-4334319	Amateurs	No
2014ba	2014ba	2014-05-07.76 22:55:01.97 -39:39:34.5 0.0058	2:55:01.97 -	-39:39:34.5	0.0058	14.7	13.42	Ia-91bg	NGC 7410	Amateurs	No
2014bb	2014bb	2014-05-09.06	13:32:49.11 +	+41:52:15.1 0.026942	0.026942	15.9	5.66	Ιa	NGC 5214	Amateurs	No
PSN J15024996+4847062 -		2014-05-13.24	15:02:49.96	+48:47:06.2	0.026138	16.1	5.18	Ia	2MASX J15024995+4847010	Amateurs	No
2014br	2014br	2014-05-15.74 2	22:59:50.69 -61:33:22.2	-61:33:22.2	0.028	16.5	31.05	Ib/c	ESO 147-G017	Amateurs	No
2014bc	2014bc	2014-05-20.00 1	12:18:57.71	+47:18:11.3	0.001494	14.8	3.16	IIP	M106	Pan-STARRS	No
PSN J14595947+0154262	1	2014-05-21.20 1	4:59:59.47	+01:54:26.2	0.004533	15.7	59.67	IIn-pec	NGC 5806	CRTS	No
2014bg	2014bg	2014-05-25.29 1	4:35:45.90	+24:43:17.9	0.03604	16.1	13.15	Ia	UGC 09396	Amateurs	No
iP TF14bdn		2014-05-27.24 1	3:30:44.88	+32:45:42.4 0.01558	0.01558	14.7	3.66	Ia-91T	UGC 08503	PTF	Yes
2014ch	2014ch	2014-05-29.73 1	5:58:31.10	+12:51:59.6	0.044	16.5	8.05	Ia	SDSS J155830.61+125156.1	SLNL	No
2014bs	2014bs	2014-05-30.25 1	13:42:09.72	+04:15:44.7 0.02352	0.02352	16.9	17.41	Ia	NGC 5270	CRTS	No
2014bt		2014-05-31.36 2	21:43:11.13 -	-38:58:05.8	0.016	16.2	8.06	$^{\mathrm{lb/c}}$	IC 5128	Amateurs	No
PSN J11220840-3804001		2014-05-31.36 1	11:22:08.40 -	$-38:04:00.1\ 0.0$	0.01	16.8	8.54	IIb	ESO 319-G016	Amateurs	No
2014df		2014-06-03.18 03:44:23.99 -44:40:08.1 0.003	3:44:23.99 -	-44:40:08.1	0.003	14.0	121.62	Ib	NGC 1448	Amateurs	No
2014bw	2014bw	2014-06-10.01 16:55:44.77 +26:15:28.6 0.0367	6:55:44.77	+26:15:28.6	0.0367	16.8	16.18	IIn	CGCG 139-021	Amateurs	No
2014bu		2014-06-17.19 01:50:58.45 +21:59:59.8 0.00984	1:50:58.45	+21:59:59.8	0.00984	15.5	10.00	IIP	NGC 0694	Amateurs	°N
LSQ14cnm		$2014 \hbox{-} 06 \hbox{-} 18.00 \ 16 \hbox{:} 05 \hbox{:} 24.50 \ +01 \hbox{:} 12 \hbox{:} 58.7$	6:05:24.50	+01:12:58.7	0.0326	16.9	0.90	Ia	2MASX J16052452+0113000	LSQ	Yes
2014bv	2014bv	2014-06-18.88 12:24:30.98		+75:32:08.6	0.005594	13.8	26.00	Ia	NGC 4386	Amateurs	Yes
2014cq	2014cq	2014-06-20.35 6	9:23:29.55 -	-63:40:28.3 0.01	0.011	16.8	25.61	IIP	ESO 091-G011	Amateurs	No
2014co	2014co	2014-06-21.19 01:10:36.22 -30:13:37.6 0.016	1:10:36.22 -	-30:13:37.6	0.016	16.8	22.85	Π	NGC 418	Amateurs	Z

This table is available in its entirety in a machine-readable form in the online journal. A portion is shown here for guidance regarding its form and content.

^a IAU name is not provided if one was not given to the supernova. In some cases the IAU name may also be the primary supernova name.

^b Right ascension and declination are given in the 12000 epoch.

^c All magnitudes are taken from D. W. Bishop's Bright Supernova website, as described in the text, and may be from different filters.

^d Offset indicates the offset of the SN in arcseconds from the coordinates of the host nucleus, taken from NED.

^e "Annateurs" indicates discovery by any number of non-professional astronomers, as described in the text.

^f Indicates whether the supernova was independently recovered in ASAS-SN data or not.

002 002 003 003 003 003 003 003

Table 3. ASAS-SN Supernova Host Galaxies

		SN	$_{ m NS}$	SN Offset												
Galaxy Name	Redshift	Name	$_{\rm Type}$	(arcsec)	AV^a	$A_V{}^a m_{NUV}{}^b$	m_u^c	m_g^c	$m_r^{\ c}$	$m_i{}^c$	m_z^c	m_J^d	$_{p}^{H}m$	$m_{K_S}^{d,e}$	m_{W1}	m_{W2}
2MASX J13453653-0719350	0.0216	ASASSN-13an	Ia	3.51	0.107	16.84 0.03	1	1	1	1	1	12.43 0.04 1	11.83 0.05	11.45 0.06	11.52 0.02 1	11.45 0.02
VV 478	0.01775	ASASSN-13ar	Ia	30.12		17.72 0.05	16.93 0.04	$16.93\ 0.04\ 15.23\ 0.00\ 14.62\ 0.00\ 14.29\ 0.00$	14.62 0.00	14.29 0.00	14.12 0.01	14.40 0.11	13.67 0.12	13.56 0.21	13.85 0.03 1	13.75 0.04
NGC 7068	0.01729	ASASSN-13av	Ia	15.23	0.269		16.34 0.02	14.550.00	13.660.00	13.26 0.00	$16.34\ 0.02\ 14.55\ 0.00\ 13.66\ 0.00\ 13.26\ 0.00\ 12.83\ 0.00\ 11.66\ 0.03$	11.66 0.03 1	10.88 0.04	10.61 0.04	11.14 0.02 1	10.94 0.02
CGCG 252-043	0.016835	ASASSN-13aw	Ia	9.34	0.068	16.77 0.03							11.86 0.07	11.63 0.09	13.20 0.03 1	13.15 0.03
UGC 01395	0.017405	ASASSN-13bb	Ia	19.56	0.200	16.76 0.03	15.95 0.01	$16.76\ 0.03\ 15.95\ 0.01\ 14.27\ 0.00\ 13.44\ 0.00\ 13.04\ 0.00$	13.44 0.00	13.04 0.00	12.68 0.00	11.490.05	10.620.05	10.25 0.06	11.47 0.02 1	11.05 0.02
NGC 1954	0.01044	ASASSN-13cc	Ia	65.44	0.394							10.01 0.03	9.31 0.03	9.10 0.05	10.31 0.02 1	10.350.02
CGCG 023-030	0.01646	ASASSN-13ch	Ia	7.80	0.332	17.84 0.05	16.830.01	15.97 0.00 15.54 0.00 15.37 0.00	15.54 0.00	15.370.00	$15.16\ 0.01\ 14.20\ 0.08$		13.45 0.09	13.57 0.21	13.50 0.04 1	13.27 0.05
CGCG 051-075	0.018	ASASSN-13cj	Ia	3.51	0.199	20.30 0.13	17.230.02		15.52 0.00 14.74 0.00 14.36 0.00	14.36 0.00		14.06 0.00 14.36 0.07 1	13.78 0.09	13.560.08	12.57 0.02 1	12.620.03
CGCG 402-014	0.023063	ASASSN-13co	IIP	3.03	0.161		16.970.02	15.620.00	14.99 0.00 14.64 0.00	14.640.00	14.44 0.01	13.20 0.06	12.49 0.08	12.380.12	13.17 0.03 1	13.09 0.03
ARK 477	0.023576	ASASSN-13cp	Ia	11.22	0.158	17.77 0.01	16.10 0.01	14.34 0.00	13.48 0.00	13.07 0.00	12.72 0.00	11.71 0.03	10.980.02	10.73 0.04	11.11 0.02 1	11.160.02
VIII Zw 035	0.0272	ASASSN-13cn	Ia	6.12	0.094	17.44 0.02	17.44 0.02 16.56 0.01		15.40 0.00 14.84 0.00 14.57 0.00	14.570.00	14.30 0.01	14.30 0.01 13.13 0.04 12.48 0.05	2.48 0.05	12.14 0.07	12.29 0.03 1	12.15 0.03
NGC 2765	0.01255	ASASSN-13dd	Ia	5.44	0.088	17.90 0.04	14.50 0.00	14.50 0.00 12.68 0.00	$11.90\ 0.00\ 11.55\ 0.00$	11.550.00	11.18 0.00	11.18 0.00 10.17 0.02	9.48 0.02	9.220.03	10.34 0.02 1	10.40 0.02
Uncatalogued	0.027	ASASSN-13dl	Ia	2.00	0.142							>16.5	>15.7	15.63 0.09*	16.27 0.07 1	16.33 0.23
2MASX J03021111+1555387 0.017	0.017	ASASSN-13dm	Ia	1.08	0.357	19.18 0.10						12.74 0.03 1	12.08 0.03	11.75 0.05	11.48 0.02 1	11.29 0.02
SDSS J125258.03+322444.3	0.022805	ASASSN-13dn	Π	21.42	0.043	17.35 0.04	17.64 0.04	$17.64\ 0.04\ 16.41\ 0.01\ 16.10\ 0.01\ 15.92\ 0.01\ 15.84\ 0.03$	16.10 0.01	15.920.01		>16.5	>15.7	14.91 0.08*	15.55 0.05 1	15.390.10
KUG 1237+183	0.0264	ASASSN-14ad	Ia	9.85	0.050	17.78 0.05	17.49 0.06	16.480.01	16.11 0.01	15.960.01	15.87 0.02	13.58 0.07	13.350.14	12.500.10	14.88 0.04 1	14.74 0.07
IC 0527	0.02298	ASASSN-14ar	Ia-91bg	1.41	0.055	16.28 0.03	16.320.01	14.49 0.00	13.70 0.00 13.25 0.00	13.25 0.00		$12.95\ 0.00\ 11.39\ 0.04\ 1$	10.730.04	10.270.06	11.73 0.02 1	11.860.02
MGC +06-29-001	0.03744	ASASSN-14as	Ia	8.14	0.039		17.520.02		15.95 0.00 15.22 0.00 14.83 0.00	14.830.00	14.51 0.01	13.60 0.06	12.990.08	12.67 0.09	12.66 0.02 1	12.62 0.02
UGC 11037	0.010431	ASASSN-14at	Ξ	0.07	0.225							$13.91 \ 0.09 \ 13.28 \ 0.09$	3.28 0.09	13.44 0.26	13.67 0.03 1	13.520.03
SDSS J171000.69+270619.5	0.033	ASASSN-14ax	Ia	0.66	0.134	19.39 0.10	18.75 0.02	17.90 0.01	17.57 0.01	17.320.01	17.15 0.01	$0.134 \ 19.39 \ 0.10 \ 18.75 \ 0.02 \ 17.90 \ 0.01 \ 17.57 \ 0.01 \ 17.32 \ 0.01 \ 17.15 \ 0.01 \ 16.30 \ 0.10 \ 15.50 \ 0.10$		15.490.17	14.65 0.03 14.40 0.04	4.40 0.04

This table is available in its entirety in a machine-readable form in the online journal. A portion is shown here for guidance regarding its form and content.

Uncertainty is given for all magnitudes, and in some cases is equal to zero. a Galactic extinction taken from Schlaffy & Finkbeiner (2011).

No magnitude is listed for those galaxies not detected in GALEX survey data.

No magnitude is listed for those galaxies not detected in SDSS data or those located outside of the SDSS footprint.

For those galaxies not detected in 2MASS data, we assume an upper limit of the faintest galaxy detected in each band from our sample. K_S -band magnitudes marked with a "*" indicate those estimated from the WISE W1-band data, as described in the text.

Table 4. Non-ASAS-SN Supernova Host Galaxies

		$^{ m SN}$	SN	SN Offset										,		
Galaxy Name	Redshift	Name	$_{\mathrm{Jype}}$	(arcsec)	$A_V{}^a$	m_{NUV}^b	m^{c}	m_g^c	m_r^c	$m_i^{\ c}$	m_z^c	m_J^{d}	$_{p}^{H}$	$m_{KS}^{\ d,e}$	m_{W1}	m_{W2}
2MASX J13560316-4334319	0.025	2014bz	Ia	37.95	0.237							13.37 0.06	12.64 0.06	12.76 0.14	12.78 0.02	12.83 0.0
NGC 7410	0.0058	2014ba	Ia-91bg	13.42	0.032	15.50 0.01						8.14 0.02	7.46 0.02	7.23 0.02	9.380.02	9.38 0.0
NGC 5214	0.026942	2014bb	Ia	5.66	0.021	15.71 0.01	15.490.01	14.16 0.00	13.510.00	13.17 0.00	12.94 0.00	11.750.02	11.11 0.03	10.79 0.04	11.550.02	11.38 0.02
2MASX J15024995+4847010 0.026138 PSN J1502499	0.026138	PSN J1502499	Ia	5.18	0.052		18.080.03	$16.65\ 0.01\ 16.06\ 0.00\ 15.75\ 0.00\ 15.56\ 0.01$	16.06 0.00	15.75 0.00		14.320.13	13.56 0.16	13.15 0.16	13.99 0.03	13.90 0.03
ESO 147-G017	0.028	2014br	$^{1b/c}$	31.05	0.063	16.78 0.01						13.650.08	13.49 0.16	$13.06 \ 0.18$	13.650.03	13.51 0.03
M106	0.001494	2014bc	III	3.16	0.045	13.67 0.00	12.50 0.00	10.92 0.00	10.10 0.00	9.660.00	9.380.00	6.380.02	5.72 0.02	5.460.02	8.53 0.02	8.19 0.02
NGC 5806		PSN J1459594	IIn-pec	59.67	0.139	15.19 0.00	14.14 0.01	12.42 0.00	11.540.00	11.08 0.00	10.78 0.00	9.420.01	8.76 0.02	8.45 0.02	9.80 0.02	9.75 0.02
UGC 09396	0.03604	2014bg	Ia	13.15	0.087	17.10 0.04	15.720.01	14.10 0.00	13.35 0.00	12.94 0.00	12.620.00	11.550.02	10.85 0.03	10.50 0.04	11.080.02	10.92 0.02
UGC 08503	0.01558	iPTF14bdn	Ia-91T	3.66	0.032	17.18 0.04	20.97 0.09	20.63 0.03	20.48 0.04	21.13 0.09	21.470.36	>16.5	>15.7	$14.40\ 0.07*$	15.04 0.03	14.92 0.06
SDSS J155830.61+125156.1	0.044	2014ch	Ia	8.05	0.110		20.92 0.22	19.57 0.03	19.450.05	19.24 0.09	19.31 0.22	>16.5	>15.7	>15.6		
NGC 5270	0.02352	2014bs	Ia	17.41	0.082	16.00 0.01	16.11 0.01	14.53 0.00	13.670.00	13.27 0.00	12.97 0.00	11.950.06	11.35 0.06	10.960.08	11.590.02	11.61 0.02
IC 5128	0.016	2014bt	$^{1b/c}$	8.06	0.057							11.180.02	10.420.02	10.210.03	10.81 0.02	10.80 0.03
ESO 319-G016	0.01	PSN J1122084	$_{ m IIb}$	8.54	0.303	16.66 0.04						12.77 0.06	12.13 0.08	11.950.11	13.37 0.03	13.38 0.03
NGC 1448	0.003	2014df	$^{\mathrm{Ib}}$	121.62	0.039							8.68 0.02	7.94 0.02	7.660.03	9.810.02	9.59 0.03
CGCG 139-021	0.0367	2014bw	$_{ m IIn}$	16.18	0.166	17.580.03	16.87 0.01	15.45 0.00	14.84 0.00	14.49 0.00	14.25 0.01	12.910.05	12.25 0.07	12.14 0.08	12.540.02	12.44 0.02
NGC 0694	0.00984	2014bu	IIP	10.00	0.194	16.21 0.01	15.080.00	14.08 0.00	13.530.00	13.27 0.00	13.030.00	11.870.02	11.21 0.02	10.93 0.04	11.37 0.03	11.16 0.03
2MASX J16052452+0113000	0.0326	LSQ14cnm	Ia	06.0	0.349	18.74 0.07	17.71 0.02	16.63 0.00	16.23 0.00	16.00 0.00	15.80 0.01	14.640.12	14.04 0.14	13.82 0.21	13.650.03	13.47 0.03
NGC 4386	0.005594	2014bv	Ia	26.00	0.106							9.45 0.01	8.710.01	8.50 0.02	9.550.02	9.58 0.03
ESO 091-G011	0.011	2014cq	$_{ m IIb}$	25.61	0.617							12.52 0.05	11.71 0.04	11.520.07	11.890.02	11.85 0.03
NGC 418	0.016	2014co	Π	22.85	0.053	14.98 0.01						10.89 0.04	10.14 0.04	90.068.6	11.10 0.02	11.03 0.02

This table is available in its entirety in a machine-readable form in the online journal. A portion is shown here for guidance regarding its form and content. Uncertainty is given for all magnitudes, and in some cases is equal to zero. "PSN" supernova names have been abbreviated for space reasons.

^a Galactic extinction taken from Schlaffy & Finkbeiner (2011).

No magnitude is listed for those galaxies not detected in GALEX survey data. No magnitude is listed for those galaxies not detected in SDSS data or those located outside of the SDSS footprint. For those galaxies not detected in 2MASS data, we assume an upper limit of the faintest galaxy detected in each band from our sample. K_S -band magnitudes marked with a "*" indicate those estimated from the WISE W1-band data, as described in the text.