

LJMU Research Online

Lind, K, Koposov, SE, Battistini, C, Marino, AF, Ruchti, G, Serenelli, A, Worley, CC, Alves-Brito, A, Asplund, M, Barklem, PS, Bensby, T, Bergemann, M, Blanco-Cuaresma, S, Bragaglia, A, Edvardsson, B, Feltzing, S, Gruyters, P, Heiter, U, Jofre, P, Korn, AJ, Nordlander, T, Ryde, N, Soubiran, C, Gilmore, G, Randich, S, Ferguson, AMN, Jeffries, RD, Vallenari, A, Allende Prieto, C, Pancino, E, Recio-Blanco, A, Romano, D, Smiljanic, R, Bellazzini, M, Damiani, F, Hill, V, de laverny, P, Jackson, RJ, Lardo, C and Zaggia, S

The Gaia-ESO Survey: A globular cluster escapee in the Galactic halo http://researchonline.ljmu.ac.uk/id/eprint/4847/

Article

Citation (please note it is advisable to refer to the publisher's version if you intend to cite from this work)

Lind, K, Koposov, SE, Battistini, C, Marino, AF, Ruchti, G, Serenelli, A, Worley, CC, Alves-Brito, A, Asplund, M, Barklem, PS, Bensby, T, Bergemann, M, Blanco-Cuaresma, S, Bragaglia, A, Edvardsson, B, Feltzing, S, Gruyters, P. Heiter. U. Jofre. P. Korn. AJ. Nordlander. T. Rvde. N. Soubiran. C. Gilmore.

LJMU has developed LJMU Research Online for users to access the research output of the University more effectively. Copyright © and Moral Rights for the papers on this site are retained by the individual authors and/or other copyright owners. Users may download and/or print one copy of any article(s) in LJMU Research Online to facilitate their private study or for non-commercial research. You may not engage in further distribution of the material or use it for any profit-making activities or any commercial gain.

The version presented here may differ from the published version or from the version of the record. Please see the repository URL above for details on accessing the published version and note that access may require a subscription.

For more information please contact $\underline{researchonline@ljmu.ac.uk}$ http://researchonline.ljmu.ac.uk/ LETTER TO THE EDITOR

The Gaia-ESO Survey: A globular cluster escapee in the Galactic halo *

K. Lind^{1,2}, S. E. Koposov^{2,3}, C. Battistini⁴, A. F. Marino⁵, G. Ruchti⁴, A. Serenelli⁶, C. C. Worley², A. Alves-Brito⁵, M. Asplund⁵, P. S. Barklem¹, T. Bensby⁴, M. Bergemann², S. Blanco-Cuaresma⁷, A. Bragaglia¹¹, B. Edvardsson¹, S. Feltzing⁴, P. Gruyters¹, U. Heiter¹, P. Jofre², A. J. Korn¹, T. Nordlander¹, N. Ryde⁴, C. Soubiran⁷, G. Gilmore², S. Randich⁸, A. M. N. Ferguson¹⁸, R. D. Jeffries¹⁷, A. Vallenari¹⁶, C. Allende Prieto^{9,10}, E. Pancino^{11,12}, A. Recio-Blanco¹³, D. Romano¹¹, R. Smiljanic¹⁴, M. Bellazzini¹¹, F. Damiani¹⁹, V. Hill¹³, P. de Laverny¹³, R. J. Jackson¹⁷, C. Lardo¹⁵, and S. Zaggia¹⁶

- Department of Physics and Astronomy, Uppsala University, Box 516, 75120, Uppsala, Sweden e-mail: karin.lind@physics.uu.se
- ² Institute of Astronomy, University of Cambridge, Madingley Road, Cambridge, CB3 0HA, United Kingdom
- Moscow MV Lomonosov State University, Sternberg Astronomical Institute, Moscow 119992, Russia
- ⁴ Lund Observatory, Department of Astronomy and Theoretical Physics, Box 43, SE-221 00 Lund, Sweden
- ⁵ Research School of Astronomy & Astrophysics, Australian National University, Cotter Road, Weston Creek, ACT 2611, Australia
- ⁶ Institute of Space Sciences (IEEC-CSIC), Campus UAB, Fac. Ciéncies, Torre C5 parell 2, 08193 Bellaterra, Spain
- ⁷ Lab. d'Astrophysique de Bordeaux, CNRS, Université Bordeaux, 2 rue de l'Observatoire, BP 89, 33271 Floirac Cedex, France
- 8 INAF Osservatorio Astrofisico di Arcetri, Largo E. Fermi 5, 50125, Florence, Italy
- ⁹ Instituto de Astrofísica de Canarias, E-38205 La Laguna, Tenerife, Spain
- Universidad de La Laguna, Dept. Astrofísica, E-38206 La Laguna, Tenerife, Spain
- ¹¹ INAF Osservatorio Astronomico di Bologna, via Ranzani 1, 40127, Bologna, Italy
- ¹² ASI Science Data Center, Via del Politecnico SNC, 00133 Roma, Italy
- ¹³ Lab. Lagrange, Université de Nice Sophia Antipolis, CNRS, Observatoire de la Côte d'Azur, BP 4229, 063 04 Nice cedex 4, France
- ¹⁴ Department for Astrophysics, Nicolaus Copernicus Astronomical Center, ul. Rabiańska 8, 87-100 Toruń, Poland
- ¹⁵ Astrophysics Research Institute, Liverpool John Moores University, 146 Brownlow Hill, Liverpool L3 5RF, United Kingdom
- ¹⁶ INAF Padova Observatory, Vicolo dell'Osservatorio 5, 35122 Padova, Italy
- Astrophysics Group, Keele University, Keele, Staffordshire ST5 5BG, United Kingdom
- ¹⁸ Institute of Astronomy, University of Edinburgh, Blackford Hill, Edinburgh EH9 3HJ, United Kingdom
- ¹⁹ INAF Osservatorio Astronomico di Palermo, Piazza del Parlamento 1, 90134, Palermo, Italy

Received 19 December 2014; accepted 27 January 2015

ABSTRACT

A small fraction of the halo field is made up of stars that share the light element ($Z \le 13$) anomalies characteristic of second generation globular cluster (GC) stars. The ejected stars shed light on the formation of the Galactic halo by tracing the dynamical history of the clusters, which are believed to have once been more massive. Some of these ejected stars are expected to show strong Al enhancement at the expense of shortage of Mg, but until now no such star has been found. We search for outliers in the Mg and Al abundances of the few hundreds of halo field stars observed in the first eighteen months of the Gaia-ESO public spectroscopic survey. One halo star at the base of the red giant branch, here referred to as 22593757-4648029 is found to have [Mg/Fe] = -0.36 ± 0.04 and [Al/Fe] = 0.99 ± 0.08 , which is compatible with the most extreme ratios detected in GCs so far. We compare the orbit of 22593757-4648029 to GCs of similar metallicity and find it unlikely that this star has been tidally stripped with low ejection velocity from any of the clusters. However, both chemical and kinematic arguments render it plausible that the star has been ejected at high velocity from the anomalous GC ω Centauri within the last few billion years. We cannot rule out other progenitor GCs, because some may have disrupted fully, and the abundance and orbital data are inadequate for many of those that are still intact.

Key words. Stars: abundances – Stars: Population II – Techniques: spectroscopic – Globular clusters: general – Galaxy: halo – Galaxy: stellar content

1. Introduction

The majority of stars in the Galactic halo reside in the field, leaving only 2% of the total stellar mass in globular clusters (GCs, see e.g. Vesperini et al., 2010, and references therein).

How large a fraction of today's field stars escaped from a cluster and the original sizes of these clusters is a matter of much debate. With few exceptions, field and cluster stars share similar chemical compositions for alpha, Fe-peak and neutron-capture elements (Gratton et al., 2004; Pritzl et al., 2005). However, the GCs display unique abundance patterns for lighter elements that are not typically seen in the field, in particular for C, N, O, Na, Mg, and Al. The existence of such anomalies have been known

^{*} Based on data acquired by the Gaia-ESO Survey, programme ID 188.B-3002. Observations were made with ESO Telescopes at the La Silla Paranal Observatory.

for decades (Cottrell & Da Costa, 1981; Kraft et al., 1997) and have been mapped in detail in large GC samples (e.g. Carretta et al., 2009). We now know that multiple populations of stars reside within each cluster, with some stars having been polluted by the elements produced during H-burning at high temperatures by more massive stars (Denisenkov & Denisenkova, 1989; Ventura et al., 2001; Decressin et al., 2007). Consequently, a large fraction of present-day GC stars are enhanced in N and Na, at the cost of depleted levels of C and O. The second generation stars are believed to also be enhanced in He, the main product of H burning.

The correlating and anti-correlating patterns of the lighter elements characteristic of GCs are seen neither in disk open clusters (de Silva et al., 2009; Bragaglia et al., 2014) nor in the Galactic bulge (Lecureur et al., 2007; Bensby et al., 2013). Therefore, by finding out how many field stars have light element anomalies and thus likely originated in GCs, we can study the GC-field link. The largest systematic studies undertaken so far are those by Martell & Grebel (2010) and Martell et al. (2011), who focussed on C and N anomalies as traced by molecular bands in SDSS/Segue spectra. The latter study reports that 3% of field stars display the chemical characteristics of GC stars. This small number agrees well with higher-resolution studies with fewer number statistics, e.g. Carretta et al., (2010; 1.4%) and Ramírez et al., (2012; $3 \pm 2\%$). The Ramírez et al. study could confirm both elevated Na and depleted O-abundances in two halo field dwarfs, a clear indication of a GC connection. As discussed, e.g., by Gratton et al. (2012), models of halo formation must account for much higher initial masses of GCs to explain this fraction of second generation GC stars in the field (however, see Prantzos & Charbonnel 2006 and Bastian et al. 2013).

The O-Na anti-correlation was found in all GCs where it has been investigated with enough statistics, indicating that the progenitor objects were massive enough to activate the NeNa-cycle. However, the anti-correlating abundance pattern of Mg and Al that is expected from the operation of the MgAl-chain manifests itself less uniformly. Several clusters display a small Mg-spread and a significant Al-spread (Carretta et al., 2009) while very few clusters, e.g. ω Cen and NGC 2808, show a pronounced Mg-Al anti-correlation (see Fig. 2). The likelihood of finding escaped stars in the field with clear GC characteristics for both Mg and Al is thus small and it requires a large spectroscopic survey to detect them in significant numbers. Here we report on the first discovery of a halo field star with both strongly depleted Mg and strongly elevated Al abundance.

2. Observations and analysis

The Gaia-ESO public spectroscopic survey (Gilmore et al., 2012) is a five-year survey with FLAMES on the VLT, which has been observing since December 2011. Two multi-object spectrographs operate simultaneously in high resolution (UVES) and medium resolution (GIRAFFE/MEDUSA), with fainter targets such as distant halo stars, allocated to the GIRAFFE fibres. Two settings are used for the halo stars; HR10, which covers 535–565 nm at a spectral resolving power of $R = \lambda/\delta\lambda = 19\,800$, and HR21, which covers 845-900 nm at $R = 16\,200$. The combined analysis of data in the two GIRAFFE settings allows for a determination of stellar parameters, Al, alpha-elements, and Fepeak elements. For 22593757-4648029, we achieve an average S/N per pixel of 25 in HR10 and 55 in HR21 after 2x1500 s of exposure in each setting (see sample spectra in Fig. 1). The observational data are summarised in Table 1. A full account of the

Table 1. Data for 22593757-4648029.

| Name | Value | Name | Value ^(a) |
|--------------------|------------------------------------------------|--------------|----------------------------------|
| RA | 22 59 37.57 | $T_{ m eff}$ | $5261 \pm 36 \pm 100$ K |
| DEC | -46 48 02.9 | $\log g$ | $2.84 \pm 0.54 \pm 0.25$ |
| V | $15.649 \pm 0.037^{(b)}$ | [Fe/H] | $-1.49 \pm 0.05 \pm 0.20$ |
| K | $13.928 \pm 0.061^{(c)}$ | [Mg/Fe] | $-0.36 \pm 0.04 \pm 0.10$ |
| J - K | $0.494^{(c)}$ | [Al/Fe] | $0.99 \pm 0.08 \pm 0.10$ |
| $T_{{ m eff},J-K}$ | $5326 \pm 140 \mathrm{K}^{(d)}$ | [Si/Fe] | $0.34 \pm 0.13 \pm 0.10$ |
| E_{B-V} | $0.010^{(e)}$ | [Ca/Fe] | 0.41 ± 0.13 |
| $V_{ m rad}$ | $44.97 \pm 0.16 \mathrm{km}\mathrm{s}^{-1(a)}$ | [Ti/Fe] | 0.46 ± 0.22 |
| $\mu_{	ext{RA}}$ | $2.8 \pm 1.8 \text{mas/yr}^{(f)}$ | [Y/Fe] | < 0.11 |
| $\mu_{ m DEC}$ | $-10.40 \pm 1.8 \mathrm{mas/yr}^{(f)}$ | Distance | $6.7^{+1.6}_{-1.3} \mathrm{kpc}$ |

(a) Gaia-ESO Survey (d) Casagrande et al. (2010) (b) APASS (e) 2MASS, Skrutskie et al. (2006) (f) UCAC

target selection, data reduction and processing will be given in a dedicated GIRAFFE data release paper.

Several independent analysis nodes, using independent methods, participate in the determination of stellar parameters and chemical abundances in the Gaia-ESO Survey. The results of individual nodes are thoroughly examined, evaluated, and homogenised to arrive at the finally recommended values for each star. We adopt the homogenised, recommended results for 22593757-4648029, based on spectra from the internal data release 2 (GESviDR2Final). The object is classified as a metal-poor star at the base of the red giant branch with $T_{\rm eff} = 5250 \pm 34 \pm 100 \,\mathrm{K}, \, \log g = 2.84 \pm 0.54 \pm 0.25 \,\mathrm{and}$ $[Fe/H] = -1.49 \pm 0.05 \pm 0.20$ (random and systematic error) . The details of all the analysis methods and the homogenisation procedure will be described in Recio-Blanco et al. (in prep). The distance to the star was determined based on Bayesian fits to evolutionary tracks using our derived spectroscopic parameters following the methodology described in Serenelli et al. (2013).

3. Discussion

The peculiar chemical composition of 22593757-4648029 is reported in Table 1. While three of the alpha-elements, Si, Ca, and Ti, are compatible with the standard 0.4 dex $[\alpha/Fe]$ enhancement characteristic of metal-poor stars, Mg falls approximately 0.8 dex below the expected value. In contrast, Al is instead enhanced to 1 dex above solar. As discussed below, this is compatible with the most extreme populations found in GCs and we argue that the star is a GC escapee. It was discovered in a sub-sample of ~ 7300 FGK stars (half of all GIRAFFE targets) with detectable Mg and Al abundances in the disk and halo field. Based on a simple two-component fit to the metallicity distribution function of this sub-sample (peaks at [Fe/H] = -1.6 ± 0.5 and $[Fe/H] = 0.24 \pm 0.36$), we expect an approximate halo fraction of 5-10%, i.e. a few hundred stars. Finding one such chemically unusual star among them is not inconsistent with estimates of GC escapees in the halo of 3% (Martell et al., 2011), noting that there are also two other marginal candidates with $[Mg/Fe] \sim 0$, $[A1/Fe] \sim 1$, and [Fe/H] = -0.6/ - 1.3. We omit these additional stars from the discussion and plots because of the significantly lower S/N of their spectra.

While we consider a GC origin of 22593757-4648029 the most likely explanation for its non-typical abundance patterns, one may speculate on alternative reasons, e.g., mass transfer from a binary companion in the field. The so-called CEMPs stars (e.g. Lucatello et al., 2005) are a class of metal-poor

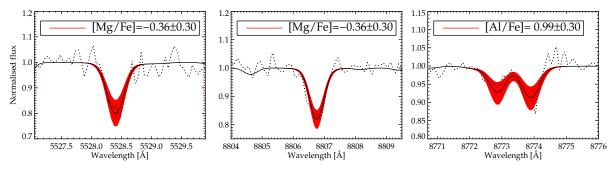


Fig. 1. Observed (dotted line) and best-fit synthetic (solid line) spectra of 22593757-4648029. Shaded regions indicate ± 0.3 dex in abundance.

stars believed to have been polluted with gas transferred from an AGB companion. These are characterised by enhancement in carbon and slow neutron-capture elements. The spectral range does not allow a stringent constraint on [C/Fe], but the upper limit [Y/Fe] < 0.11 excludes strong s-process enhancement. Further, CEMP stars are not characterised by low Mg abundances; no star in the sample presented by Allen et al. (2012, including literature studies) has sub-solar [Mg/Fe]. According to Ventura et al. (2011), AGB stars with $\sim 6 M_{\odot}$ produce the most extreme Mg-Al-Si nucleosynthesis. If such a star was once a binary companion to our presumably old and low-mass field star, the system would have an unusual mass ratio.

Low [Mg/Fe]-ratios are commonly found in dwarf spheroidal galaxies at this metallicity, but are then accompanied by similarly low ratios of other α elements, like Ca, Si, and Ti, with respect to Fe (see e.g. Koch & McWilliam, 2008; Kirby et al., 2009). No [Al/Fe] enhancement has been found (nor is it expected) in these systems.

In Fig. 2, we compare the Mg and Al abundances of the field star to six different GCs. M 22 and NGC 362¹, like most GCs, display no striking Mg-Al anti-correlation and the lowest [Mg/Fe] values of these clusters are far from that of 22593757-4648029. NGC 6752, NGC 2808 and ω Cen all show strong evidence of multiplicity and internal He variations, having at least triple main sequences and extended horizontal branches (e.g. Piotto et al., 2007; Milone et al., 2013; King et al., 2012). As seen in Fig. 2, the [Al/Fe] ratios in the most highly polluted stars in these clusters are as high as that of 22593757-4648029, while the [Mg/Fe] ratios of stars in NGC 2808 and ω Cen are almost as low. However, NGC 2808 is too metal-rich to well match the metallicity of 22593757-4648029, making ω Cen the more likely parent GC. Unfortunately, there are surprisingly few Mg abundance measurements published for this otherwise well-studied GC. The fact that [Mg/Fe] ratios as low as -0.36 can be found in Galactic clusters is evidenced by the peculiar object NGC2419, where the record holder has $[Mg/Fe] \approx -1$ (Mucciarelli et al., 2012; Cohen & Kirby, 2012). This cluster, however, is instead too metal-poor to be a plausible parent.

It is easily realised that chemistry alone in not conclusive, because as many as 50 GCs have [Fe/H] within ± 0.20 dex of the field star (Harris, 1996, 2010 edition) and most of them lack Mg and Al data. However, further insight can be obtained from the known kinematics of the star (see Table 1) and about half of the candidate GCs with matching metallicity (D. Casetti²). We proceed under the assumption that the progenitor cluster is still

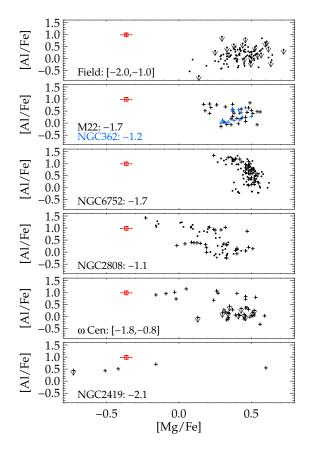


Fig. 2. Mg and Al abundances of normal field stars and five GCs compared to 22593757-4648029 (red square with error bars). The average metallicity is listed after the cluster name. Abundance data represented with plus signs are taken from Worley & Cottrell (2010; NGC 362), Marino et al. (2009, 2011; M 22), Norris & Da Costa (1995; ω Cen), Yong et al. (2005; NGC 6752), Carretta (2006; NGC 2808), Carretta et al. (2009; NGC 2808), and Cohen & Kirby (2012; NGC 2419). GES recommended data are marked with bullets. Arrows indicate upper limits.

intact, while evidence has also been found in the inner halo for disrupted GCs (Bernard et al., 2014).

We assess the likelihood that the star was previously inside a known GC by integrating the current orbit of the star and the GC 5 Gyr back in time in the Milky Way potential and look for close encounters. Following the work of e.g. Johnston et al. (1999) and Price-Whelan & Johnston (2013), the energy of the star during a

¹ Mg and Al abundance data for NGC 362 were determined using spectra and stellar parameters obtained by Worley & Cottrell (2010).

² http://www.astro.yale.edu/dana/gc.html

close encounter is computed as $E = \frac{1}{2}\delta V^2 + \Phi_{GC}(\delta r)$ where δV is the relative velocity of the star to the cluster and δr is the distance from the cluster to the star. Encounters within $r_{\rm GC}$ and with E < 0 are consistent with the star having been tidally stripped with a relative velocity smaller than the escape velocity, while encounters within r_{GC} and E > 0 are consistent with the star having been ejected with a velocity of approximately $\sqrt{2E}$. We proceed to Monte-Carlo sample the proper motions, radial velocities, and distances of the star and of the clusters according to their error bars. Then, for each Monte-Carlo sample, we determine whether encounters occurred within the tidal radius and record the star's energy at the time. The fraction of Monte-Carlo samples with close encounters and $E < \frac{1}{2}V_{\text{ejection}}^2$ therefore gives us a probability that a star was ejected from a given cluster with velocity $V < V_{\text{ejection}}$ i.e. $P(\text{ejected}, V < V_{\text{ejection}} | \text{GC})$. The plot of this cumulative probability is shown in Figure 3.

Evidently, given the current observational errors, it seems unlikely that the star has been tidally stripped from any cluster i.e. with small ejection velocity. But if we allow it to have been ejected at high velocity (> $100\,\mathrm{km/s}$), which is possible in some scenarios involving black holes and binary system interactions (Gvaramadze et al., 2009; Lützgendorf et al., 2012), a handful of clusters could possibly have been associated with 22593757-4648029 in the past. Normalising the total probability to one, the top three posterior probabilities of ejections assuming $V_{\rm ejection}$ <200 km/s is NGC 5139 (ω Cen) 44%, NGC 6656 (M 22) 12%, NGC 362 12% while for some clusters this probability is negligible, e.g. NGC 5272, NGC 5904, and NGC 7006. More details of the orbit calculations are listed in Appendix A.

Interestingly, we note that ω Cen, which appeared most plausible already from the limited chemical information at hand is also favoured based on pure dynamical arguments. A more detailed chemical abundance analysis, including more elements, would help to verify this hypothesis. In particular, Mn and Cu abundances may help because a fraction of ω Cen stars are under-abundant in these elements compared to the field and other GCs (Cunha et al., 2010; Romano & Matteucci, 2007, and references therein). In a few years time, the Gaia mission will have greatly improved the accuracy and statistics of distance and proper-motion information for stars and star clusters. Combining this information with radial velocities and chemistry from ground-based telescopes, we will be able to connect stars like 22593757-4648029 to their parent GCs with greater confidence.

References

```
Allen, D. M., Ryan, S. G., Rossi, S., Beers, T. C., & Tsangarides, S. A. 2012,
A&A, 548, A34
```

Bensby, T., Yee, J. C., Feltzing, S., et al. 2013, A&A, 549, A147

Bernard, E. J., Ferguson, A. M. N., Schlafly, E. F., et al. 2014, MNRAS, 443, L84

Bragaglia, A., Sneden, C., Carretta, E., et al. 2014, ApJ, 796, 68

Carretta, E. 2006, AJ, 131, 1766

Carretta, E., Bragaglia, A., Gratton, R., & Lucatello, S. 2009, A&A, 505, 139

Carretta, E., Bragaglia, A., Gratton, R. G., et al. 2010, A&A, 516, A55+

Casagrande, L., Ramírez, I., Meléndez, J., Bessell, M., & Asplund, M. 2010, A&A, 512, A54+

Cohen, J. G. & Kirby, E. N. 2012, ApJ, 760, 86

Cottrell, P. L. & Da Costa, G. S. 1981, ApJ, 245, L79

Cunha, K., Smith, V. V., Bergemann, M., Suntzeff, N. B., & Lambert, D. L. 2010, ApJ, 717, 333

de Silva, G. M., Gibson, B. K., Lattanzio, J., & Asplund, M. 2009, A&A, 500, L25

Decressin, T., Meynet, G., Charbonnel, C., Prantzos, N., & Ekström, S. 2007, A&A, 464, 1029

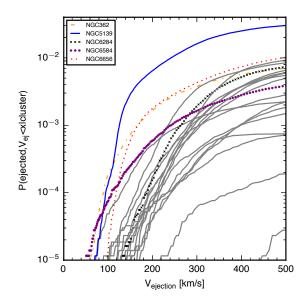


Fig. 3. The figure illustrates the cumulative probability that 22593757-4648029 was ejected from a given GC with a velocity lower than $V_{\rm ejection}$ within the last five billion years.

Denisenkov, P. A. & Denisenkova, S. N. 1989, Astronomicheskij Tsirkulyar, 1538, 11

Dinescu, D. I., van Altena, W. F., Girard, T. M., & López, C. E. 1999, AJ, 117, 277

Gilmore, G., Randich, S., Asplund, M., et al. 2012, The Messenger, 147, 25 Gratton, R., Sneden, C., & Carretta, E. 2004, ARA&A, 42, 385

Gratton, R. G., Carretta, E., & Bragaglia, A. 2012, A&A Rev., 20, 50

Gvaramadze, V. V., Gualandris, A., & Portegies Zwart, S. 2009, MNRAS, 396,

Harris, W. E. 1996, AJ, 112, 1487

Johnston, K. V., Spergel, D. N., & Hernquist, L. 1995, ApJ, 451, 598

Johnston, K. V., Zhao, H., Spergel, D. N., & Hernquist, L. 1999, ApJ, 512, L109 King, I. R., Bedin, L. R., Cassisi, S., et al. 2012, AJ, 144, 5

Kirby, E. N., Guhathakurta, P., Bolte, M., Sneden, C., & Geha, M. C. 2009, ApJ, 705, 328

Koch, A. & McWilliam, A. 2008, AJ, 135, 1551

Koposov, S. E., Rix, H.-W., & Hogg, D. W. 2010, ApJ, 712, 260

Kraft, R. P., Sneden, C., Smith, G. H., et al. 1997, AJ, 113, 279

Lecureur, A., Hill, V., Zoccali, M., et al. 2007, A&A, 465, 799

Lucatello, S., Tsangarides, S., Beers, T. C., et al. 2005, ApJ, 625, 825

Lützgendorf, N., Gualandris, A., Kissler-Patig, M., et al. 2012, A&A, 543, A82

Marino, A. F., Milone, A. P., Piotto, G., et al. 2009, A&A, 505, 1099 Marino, A. F., Sneden, C., Kraft, R. P., et al. 2011, A&A, 532, A8

Martell, S. L. & Grebel, E. K. 2010, A&A, 519, A14+

Martell, S. L., Smolinski, J. P., Beers, T. C., & Grebel, E. K. 2011, A&A, 534, A136

Milone, A. P., Marino, A. F., Piotto, G., et al. 2013, ApJ, 767, 120

Mucciarelli, A., Bellazzini, M., Ibata, R., et al. 2012, MNRAS, 426, 2889

Norris, J. E. & Da Costa, G. S. 1995, ApJ, 441, L81

Piotto, G., Bedin, L. R., Anderson, J., et al. 2007, ApJ, 661, L53

Price-Whelan, A. M. & Johnston, K. V. 2013, ApJ, 778, L12

Pritzl, B. J., Venn, K. A., & Irwin, M. 2005, AJ, 130, 2140

Ramírez, I., Meléndez, J., & Chanamé, J. 2012, ApJ, 757, 164

Romano, D. & Matteucci, F. 2007, MNRAS, 378, L59

Schlegel, D. J., Finkbeiner, D. P., & Davis, M. 1998, ApJ, 500, 525

Serenelli, A. M., Bergemann, M., Ruchti, G., & Casagrande, L. 2013, MNRAS, 429, 3645

Skrutskie, M. F., Cutri, R. M., Stiening, R., et al. 2006, AJ, 131, 1163

Ventura, P., Carini, R., & D'Antona, F. 2011, MNRAS, 415, 3865

Ventura, P., D'Antona, F., Mazzitelli, I., & Gratton, R. 2001, ApJ, 550, L65 Vesperini, E., McMillan, S. L. W., D'Antona, F., & D'Ercole, A. 2010, ApJ, 718,

L112
Worlay C C & Cottrall D I 2010 MNDAS 406 2504

Worley, C. C. & Cottrell, P. L. 2010, MNRAS, 406, 2504

Yong, D., Grundahl, F., Nissen, P. E., Jensen, H. R., & Lambert, D. L. 2005, A&A, 438, 875 Acknowledgements. This work was partly supported by the European Union FP7 programme through ERC grant number 320360, by the MICINN grant AYA2011-24704, by the ESF EUROCORES Program EuroGENESIS (MICINN grant EUI2009-04170), and by the Leverhulme Trust through grant RPG-2012-541. A.B., M.B., S.R., and D.R. acknowledge the support from INAF and Ministero dell' Istruzione, dell' Università' e della Ricerca (MIUR) in the form of the grant "Premiale VLT 2012" and PRIN MIUR 2010-2011 project "The Chemical and Dynamical Evolution of the Milky Way and Local Group Galaxies", prot. 2010LY5N2T. The results presented here benefit from discussions held during the Gaia-ESO workshops and conferences supported by the European Science Foundation (ESF) through the GREAT Research Network Programme. We further acknowledge support from The Swedish Research Council (T.B. funded by grant No. 621-2009-3911), the Swedish Space Board (U.H. and A.J.K), and the Australian Research Council (M.A. funded by grant FL110100012). K.L. acknowledge the European Union FP7-PEOPLE-2012-IEF grant No. 328098.

Appendix A: Orbit calculations

The Milky Way potential that we used in the simulations is the analytical 3-component bulge-, disk-, and halo-potential used to model the orbits of satellites in Johnston et al. (1995), Dinescu et al. (1999), and Koposov et al. (2010). The potential of each cluster was approximated by a Plummer sphere using currently measured half-light radii and masses. The calculation of the tidal radii was done assuming constant rotation curve (e.g Milky Way enclosed mass is proportional to radius).

Since the true Galactic potential is not accurately known and the results of our simulations may depend significantly on the assumed parameters, we also run the simulations with masses of the disk and bulge perturbed by 10% Gaussian variations and see how it affects the probabilities of the star being associated with one of the clusters. As an additional test, we also run our backwards orbit integration to 2 Gyr instead of 5 Gyr to see how it affects our results. While the individual probabilities for the clusters do change, the overall picture does not, e.g. ω Cen is always ranked within the top three.

We further note some important limitations of our calculation: we ignore the dynamical friction of the GCs, which is expected to bring the GCs closer to the Galactic centre. We also ignore the fact that all the GCs were likely to be bigger in the past and have tidally lost some of that mass, which reduces the absolute probabilities we find. Finally, we ignore secular changes in the Milky Way potential over time, which are expected although the Galaxy had a quiet recent accretion history.