

LJMU Research Online

Orr, J, Brás, A and Ibell, T

Effectiveness of design codes for life cycle energy optimisation http://researchonline.ljmu.ac.uk/id/eprint/11636/

Article

Citation (please note it is advisable to refer to the publisher's version if you intend to cite from this work)

Orr, J, Brás, A and Ibell, T (2017) Effectiveness of design codes for life cycle energy optimisation. Energy and Buildings, 140. pp. 61-67. ISSN 0378-7788

LJMU has developed LJMU Research Online for users to access the research output of the University more effectively. Copyright © and Moral Rights for the papers on this site are retained by the individual authors and/or other copyright owners. Users may download and/or print one copy of any article(s) in LJMU Research Online to facilitate their private study or for non-commercial research. You may not engage in further distribution of the material or use it for any profit-making activities or any commercial gain.

The version presented here may differ from the published version or from the version of the record. Please see the repository URL above for details on accessing the published version and note that access may require a subscription.

For more information please contact researchonline@ljmu.ac.uk

1	Effectiveness of design codes for life cycle energy optimisation
2	Dr John Orr, MEng (hons) PhD CEng MIStructE FHEA
3 4	Corresponding Author. Lecturer (Assistant Professor) in Civil Engineering, Department of Architecture and Civil Engineering, University of Bath, Bath, BA2 7AY. j.j.orr@bath.ac.uk; 01225 385 096
5	
6	Dr Ana Bras, MEng PhD CEng MICE
7	Built Environment Department, Liverpool John Moores University, United Kingdom, a.m.armadabras@ljmu.ac.uk
8	Professor Tim Ibell, FREng, BSc(Eng), PhD, CEng, FIStructE, FICE, FHEA
9	Professor of Civil Engineering, Department of Architecture and Civil Engineering, University of Bath
10	
11	
12	

Abstract

The built environment is materially inefficient, with structural material wastage in the order of 50% being common. As operational energy consumption in buildings falls due to continued tightening of regulations governing the requirements for operational efficiency and due to improvements in the efficiency of energy generation and distribution, present inefficiencies in embodied energy become increasingly significant in the calculation of whole life energy use for a building. This status quo cannot continue if we are to meet carbon emissions reduction targets. We must now tackle embodied energy as vigorously as we have tackled operational energy in buildings in the past.

However, current design methods are poorly suited to controlling material inefficiency in design, which arises as a risk mitigation strategy against unknown loads and uncertain human responses to these loads. Prescriptive design codes are intended to result in buildings capable of providing certain levels of performance. However, these performance levels are often based on unrepresentative laboratory testing, and the actual performance of individual building designs is rarely assessed after construction as part of the traditional design process. A new design approach is required to drive the minimisation of embodied energy (lightweighting) through objective performance data of both structures and their occupants.

This paper uses an industry facing survey to explore for the first time the potential use of ubiquitous sensing technology to measure performance, creating new drivers for *lighter* and *more usable* designs. The use of ubiquitous sensing, of human, structural, and environmental factors, combined with automated data fusion, data interpretation, and knowledge generation is now required to ensure that future generations of building designs are lightweight, lower-carbon, cheaper, and healthier.

Keywords: Performance-based design; built environment; whole life cycle.

1 Introduction

The structural design of buildings is wasteful [1]. It has been demonstrated [2] that structural engineers regularly over-specify material. This situation arises as a risk mitigation strategy against unknown loads and uncertain human responses to these loads. This paper uses an industry facing survey to explore the potential use of sensing technology to measure performance, creating new drivers for *lighter* and *more usable* designs. Measurement, feedforward and feedback loops, and prototyping, are established practice in aerospace, ICT, medical, automotive and power generation industries, and are used to improve performance by learning from in-service behaviour. Reductions in design uncertainties for these industries have led to significant economic and environmental cost savings, for example through reduced weight and fuel consumption.

In stark contrast, the global construction industry has no similar virtuous circle for design, despite being worth \$8.5tr annually [3], and creating and maintaining the built environment that emits about half of the planet's carbon emissions [4]. Structural engineering remains the only engineering discipline that does not consistently measure in-service performance of its designs to drive improvements in both operation and future design. The status quo, where structural material wastage in the order of 50% is common [2, 5], cannot continue if we are to meet carbon emissions reduction targets [6, 7]. Examples of this wastage are described later. Legislation requiring all new European buildings to be nearly zero operational energy by 2020 means that embodied energy may soon comprise the entirety of a building's whole life energy use.

1.1 Material utilisation

In the design of structural members, the ultimate (Eq.(1)) and serviceability (Eq.(2)) limit states must be satisfied:

$$E_{d,ULS} \le R_d \tag{1}$$

where $E_{d,ULS}$ is the design value of the effect of actions such as internal force, moment or a vector representing several internal forces or moments; R_d is the design value of the corresponding resistance; $E_{d,SLS}$ is the design value of the effects of actions specified in the serviceability criterion, determined on the basis of the relevant load combination; and C_d is the limiting design value of the relevant serviceability criterion.

Eq.(1) and Eq.(2) provide no upper limit on *how much* greater than the effect (E_d) the compliance of a member (R_d or C_d) should be. This creates the potential for code-satisfying but materially-inefficient structural elements, a scenario that is frequently encountered [8]. In examining 10,000 steel beams in real buildings, Moynihan and Allwood [2] demonstrated average utilisations of less than 50% of their capacity. Significant material savings could have been made within the requirements of *existing* European design codes. Work by Orr *et al* [5] demonstrates that utilisation of structural concrete is also often low, with the potential for material savings of 30-40% through design optimisation.

In construction, the use of as few different cross sections as possible is preferred by contractors to simplify logistics, resulting in an increase in overall material usage [2]. In a large floor plate, for example, beam depths may be determined everywhere by a worst case loading scenario in one position. This ensures that whilst one member may, in an infrequent design situation, be working close to its capacity, the vast majority of elements will never be utilised to a significant extent.

In addition to standardisation of cross sections, structures may be designed for unrealistic vertical loads. Mitchell and Woodgate [9] surveyed 32 office buildings (160,000m²), dividing floor plates into a range of bay sizes for analysis. They found mean loading of 0.57kN/m² and 95% percentile loading of 0.96kN/m² in bays with a mean size of 192m². Slightly higher loading was found at the ground (average 0.62kN/m²) and basement floors (average

Table 1: Comparison of vertical live loads

Average live load (kN/m²)	Survey area (m²)	Survey location	Reference
0.33	28,818	Ghana	Andam [11]
0.47	34,420	USA	Culver [12]
0.46	11,720	India	Kumar [13]

In the UK, city centre offices are routinely designed for a vertical floor live loading of 5kN/m², a figure that was first specified over 100 years ago [14] and is far in excess of the 2.5kN/m² that is required for most office space by the present Eurocodes [10]. There is thus a culture of inefficiency being driven by a perception of letting requirements that does not reflect best design practice. The use of such a high floor loading is often mentioned alongside 'flexibility' for future use of the space, yet we routinely design our columns and foundations for much smaller loads - the UK National Annex to BS EN 1991-1-1 [10] allows the load in a column to be reduced by 50% in structures of more than 10 storeys.

It could be argued that it is unlikely that all floors in a building would be loaded equally, yet in city centres, where rents are high and single buildings are let out floor by floor to different companies, it is not unreasonable to suggest that each floor plate might see approximately the same load. The crucial point is that this will be far less than 5kN/m², which is useful for the building owner if all the columns have been sized for a smaller total loading. Tellingly, column reduction factors may not be used if loads "have been specifically determined from knowledge of the proposed use of the structure" [10].

Two opportunities therefore exist to drive the lightweighting of new structures:

- 1. To design them for realistic loads;
- 2. To design their members with much higher utilisation factors.

Both of these opportunities require a much more certain basis for design, with the required reduction in current uncertainty coming from the measurement of performance of real structures. A huge opportunity to reduce material waste exists at the design stage, because fundamental decisions related to loading, materials, form, and complexity made at this stage will have a significant impact on total embodied energy [15].

The desk study of Moynihan and Allwood [2] is illuminating, but to understand real structural behaviour we must measure the actual performance of buildings in-situ. This is particularly important in indeterminate structures where computer modelling should be supplemented by actual performance data.

1.2 Material emissions

Nearly two-thirds of industrial CO₂ emissions arise from the production of cement, iron and steel, and aluminium, all of which are ubiquitous in the construction of buildings and structures, Figure 1.

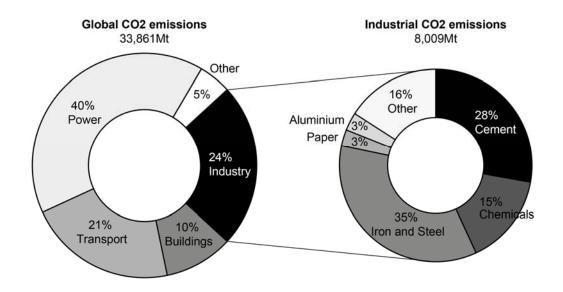


Figure 1: Global CO₂ emissions in 2013 demonstrating the importance of key building materials [16]

Allwood *et al* [8] describe four major strategies for reducing material demand through material efficiency:

a) Longer-lasting products;

- b) Modularisation and remanufacturing;
 - c) Component re-use and

d) Designing products with less material.

To tackle the issue of material efficiency in construction of buildings and structures, *lightweighting* (designing products with less material) must become an established part of design practice. To design structural components with less material, a full understanding of the performance requirements of that component is required. Whilst this is commonplace in other industries, measuring and understanding the performance of buildings and structures is highly challenging. It is relatively easy to obtain strain gauge data for a beam, but much more difficult to interpret this data stream into design knowledge that could be utilised in the design of future buildings. Significant long term research is required in this field.

For performance measurement to be useful, it is necessary to determine the level of performance and how it compares to a more typical building or structure in the same climate, with the same occupancies, for example. This requires the specification of benchmarks, such as a building's performance over time, to measure improvements that result from retrofitting or changes in operations. However, factors such as the design, building materials, heating and cooling systems, as well as occupants' behaviour, all add together to form a system that is more complicated than the sum of its parts. Minimising the gap between designed building performance and the "as built" performance must take this into account [17].

1.3 The importance of embodied energy in the construction market

The minimisation of operational energy has been the focus of both design regulations [18] and research [19], but relatively little attention has been paid to minimising embodied energy [5]. Arup [17] note that whilst the embodied energy of a building or structure was previously operational energy for another industry, not counting embodied energy puts the construction industry at risk of 1) using energy saving products where the energy required in manufacture

far outweighs savings in use; 2) seeing materials arriving on site as 'carbon free'; 3) reducing pressure to minimise material wastage; and 4) increasing the likelihood of demolition and reconstruction rather than refurbishment, as the embodied carbon of an existing structure is not highly valued.

Current estimates of the split between operational and embodied whole life energy use range from 10:90 to 80:20 [19]. Despite this wide range, it is clear that as operational energy reduces due to a continued tightening of regulations governing the requirements for operational efficiency [18] and improvements in the efficiency of energy generation and distribution [8], the proportion of whole life energy associated with embodied energy will increase [19, 20].

The built environment influences more than half of all UK carbon emissions [4]. Figure 2 presents the broad areas of a building's life cycle, highlighting the proportion of CO₂ emissions the construction industry has the ability to influence [4]. The importance of in-use energy is clear, and this sector has received significant research attention in recent years. As operational energy falls, the proportion of whole life energy coming from manufacture (embodied energy) is due to increase in proportion rapidly. The minimisation of embodied energy (lightweighting) is now an urgent design criterion. Given the importance of design, and the role of both clients and designers, design methods that include whole-life carbon accounting of both operational and embodied energy consumption, over a significant period of time, are required.

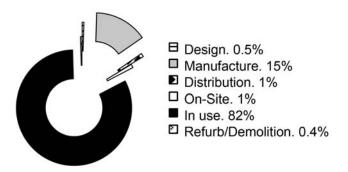


Figure 2: CO₂ emissions the construction industry has the ability to influence (after [4])

1.4 The performance gap

Building codes establish minimum requirements for safety through the specification of prescriptive criteria that regulate acceptable materials of construction, identify approved structural and non-structural systems, specify required minimum levels of strength and stiffness, and control the details of how a building is to be put together. Although these prescriptive criteria are intended to result in buildings capable of providing certain levels of performance, the *actual performance* of individual building designs is not assessed *after construction* as part of the traditional code-based design process. As a result, we do not know how well our buildings perform. The performance of some buildings could therefore be better than the minimum standards anticipated by the code, while the performance of others could be worse [21]. We are unable to frequently update codified design requirements despite the vast numbers of buildings that are constructed each year, which have the potential to provide exactly the data required to ensure that design standards truly inform best practice.

2 Exploring alternative approaches

Whole life environmental, economic and social costs are rarely taken into account in codified design methods. The concept of minimising embodied energy is far less advanced within both industry and research, where focus remains on improving operational energy efficiency [17, 22-25]. The importance of undertaking a life cycle analysis to select the optimum

construction solution increases when this design is correlated against the total energy use of the building.

A key purpose of codes of practice is to offer guidance on dealing with uncertainties in the design and construction process of structures. Developments in sensing technology now offer opportunities to measure what happens in real-life structures, and may thereby enable an alternative design approach that employs measurements to minimize and better manage uncertainties in the built environment.

In the future, big data pertinent to every structure could potentially be used to update the information in existing design codes of practice. This transformation will facilitate the design of fit for purpose, resilient structures, with minimal whole life environmental, economic and social costs and will contribute to minimise the gap that is found in buildings from a structural and energy perspective. To assess the appetite from industry for such a shift in thinking an international survey was undertaken.

2.1 Survey

A survey of professionals in the built environment was undertaken to establish industry satisfaction with current design codes of practice and their appetite for alternative design approaches which could integrate intelligent sensing, data processing, and performance based design in order to secure a sustainable built environment.

The survey took into consideration:

- Areas in which the use of an alternative design approach would be beneficial, to both individual designers and to companies; and
- 2. Information that a designer has available related to the current life cycle performance of buildings.

To collect this data, an integrated survey was designed to collect data using two different methods: given list method and free form method [26]. The survey describes user experiences with different types of buildings and structures, focusing on suitability of current

design codes and also on measurements and data analysis in buildings and structures. The survey questions are given in Table 2. The survey was completed online, and distributed to a target list of global professionals (practitioners and academics) in the construction industry.

Table 2: Survey questions

	Question	Response
1	Your sector	Given list: Industry Academia
2	Your region of work	Given list: Europe, North America, South America, Asia, Oceania, Africa
3	Your position	Given list: Graduate, Associate, Associate Director, Director, Executive Officer
4	How satisfied are you with current design codes?	Given list: From 1: Completely dissatisfied (You consider them to be extremely unrealistic or overly conservative) to 7: Completely satisfied (You consider them to deal suitably with the uncertainties in modelling civil engineering environments)
4(a)	If you selected a rating of less than 6, please list two reasons why you feel that current design codes are inappropriate	Free text
4(b)	Can you list two examples of structures designed using codes of practice which have subsequently failed to meet client requirements on performance?	Free text
5	To what extent do you think that existing design codes facilitate the design of structures which have minimal whole life (embodied and operational) energy use?	Given list From 1: Not at all to 7: Completely
6	How comfortable would you be with the implementation of a design approach that uses measurements from real buildings to justify design decisions? (For example by using measured data from vibrations, deflections, and loadings in real buildings, to inform future design projects.)	Given list From 1: Not at all to 7: Completely comfortable
7	How frequently do you measure the as-built versus as-designed performance of your projects?	Given list From 1: Never, to 7: Always
8	How often do you utilise the post-construction performance of one or more structures to inform subsequent designs?	Given list From 1: Never 7: Always
9	Which, if any, of the following actions and conditions have you attempted to measure in buildings that you have designed?	Given list Select at least 1 option: Fatigue, Vibration, Live loading, Durability, Cracking, None, Other
10	What challenges have you met when trying to interpret sensor data to understand building/structure/infrastructure performance?	Free text

	Question	Response
11	In your experience, where can the use of sensing data and measurements make a difference for clients?	Free text

2.2 Survey results

The whole process resulted in 78 survey submissions, of which 12 were incomplete responses. Of the 66 valid responses, 39 (60%) were from industry and 27 (40%) from academia. A summary of region of work and jobs of the respondents is given in Table 3. Region of the world and seniority of position were required questions to provide a sufficiently detailed profile of respondents to the survey. The results from the given list method presented in Table 2 are presented in Figure 3 to Figure 8

Table 3: Summary of region of work and role of respondents

Region of work ¹	Industry (%2)	Region of work ¹	Academia (%2)
Europe	82% [32]	Europe	67% [18]
North America	10% [4]	North America	15% [4]
South America	5% [2]	South America	0% [0]
Asia	15% [6]	Asia	4% [1]
Oceania	3% [1]	Oceania	4% [1]
Africa	3% [1]	Africa	11% [3]
Position	Industry (%)	Position ³	Academia (%)
Graduate	10% [4]	Post-doc	18% [5]
Associate	13% [5]	Lecturer	22% [6]
Associate Director	15% [6]	Senior Lecturer	4% [1]
Director	33% [13]	Reader	15% [4]
Executive Officer	8% [3]	Professor	37% [10]
Other	21% [8]	Other	4% [1]

Notes: ¹ Region of work allowed multiple regions to be chosen, percentage given in terms of number of valid survey responses. ²Partcipiants could select more than one region of work. ³ Positions for academia were mapped to positions in industry in broad terms using a British career progression model.

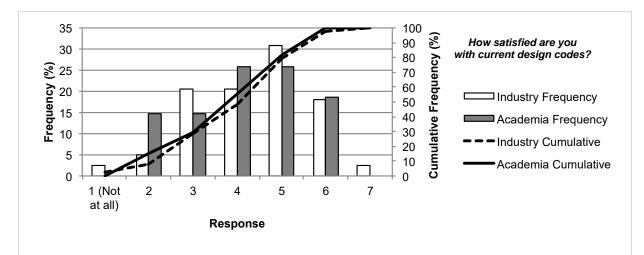


Figure 3: Responses to Q4 (Table 2)

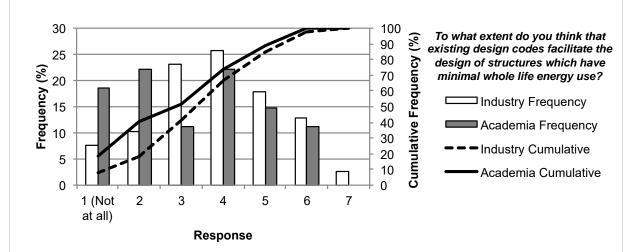


Figure 4: Responses to Q5 (Table 2)

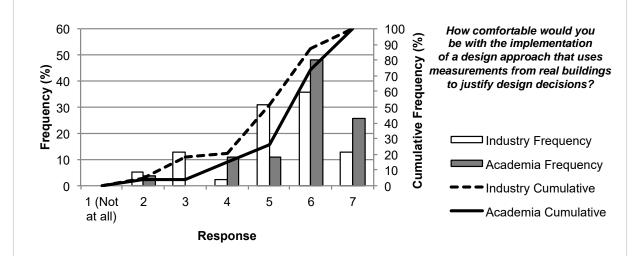


Figure 5: Responses to Q6 (Table 2)

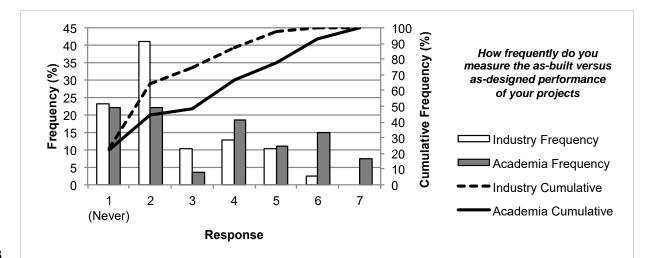


Figure 6: Responses to Q7 (Table 2)

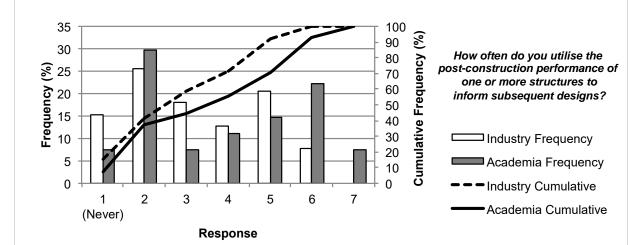


Figure 7: Responses to Q8 (Table 2)

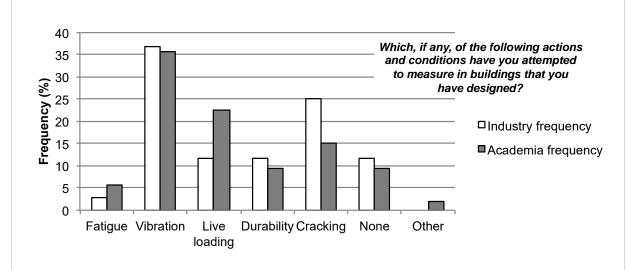


Figure 8: Responses to Q9 (Table 2)

2.3 Survey analysis

The analysis to the quantitative data from the survey shows that, generally, both industry and academia have similar views to the potential use of ubiquitous sensing technology to measure performance as the basis for future drivers of *lighter* and *more usable* designs.

2.3.1 Given list responses

In response to the question "How satisfied are you with current design codes?" it can be said that Industry is slightly happier with design codes than Academia - 48% of Industry answered less than 4 and 58% of Academia answered less than 4.

Regarding the question "To what extent do you think that existing design codes facilitate the design of structures which have minimal whole life energy use?" answers from practitioners and academics are similar. Half of the industrial respondents agree that current design codes of practice do not facilitate the design of structures which have minimal whole life energy use.

Around 80% of the industry and academia are comfortable or completely comfortable (providing a score greater than 5) with the concept that measurements from real buildings should be used to inform subsequent designs. However, the majority does not measure the as-built versus as-designed performance of projects, and the majority does not utilise the information collected from post-construction performance of structures to inform subsequent designs.

About one in five practitioners and academics surveyed never measure as built versus asdesigned performance of projects, with the vast majority of both sets of professionals giving a score less than 4.

Besides this, the results from the fifth question "How often do you utilise the post-construction performance of one or more structures to inform subsequent designs?" show that 15% of the industry never utilise post-construction performance and around 70% gave a score less than 4. In responses from academia, a low 7% never utilise post-construction

performance and about half gave a score less than 4. Regarding the types of measurements that are usually made in buildings, the majority only measure vibration and cracking of structures. Durability and live loading represent a mere 8% each.

All of the data support the view that academia and industry should work together to change present design methods, as the same changes are desired by both sectors. This change must be led by significant joint research projects that are undertaken both in the laboratory and 'in the wild', to validate and develop the design protocols that future building design will rely on.

2.3.2 Free form responses

The full data set of the surveys (redacted for confidentiality) is provided in the data archive (see data access statement). In the following section a summary of responses to the four free form questions is collated and summarised.

There were 29 responses from industry and 20 responses from academia to Q4(a). The most frequently reported criticism of design codes from industry was their conservatism ("Loading codes are overly conservative"; "conservatisms become so high in some cases that they are inappropriate"). Codes were described as "out-dated" and "difficult to interpref", with respondents commenting on the difficulty of applying "idealised" code methods to "real-world" engineering. Overly complex code methods were also mentioned as a key barrier to innovation ("Overly complex and prescriptive, which inhibits creativity and innovation, as well as encouraging mistakes").

Responses from Academia were also concerned with overly conservative codes ("Overly conservative and encourages engineers to blindly follow rules rather than the laws of physics"). The empirical basis of many design codes was also identified as a key limitation of codes ("Based on empiricism; source of design rules often unclear") along with the sources of these empirical equations ("Much of the information used in design is informed by data collected in labs on scaled models", "Experimental testing is poorly addressed!"). Codes

were identified as requiring more real world-data ("They do not cover situations encountered in real life", "lack of sufficient feedback loop of information on structural performance from as built structures").

These responses highlight the need for design methods that are 1) based on real world measured performance from tests on realistically sized elements; 2) provide an appropriate level of conservatism; and 3) do not prevent or limit engineering creativity. Academia and industry are in broad agreement in these three areas.

A further concern arises from structures that nominally satisfy the design code, but then fail

A further concern arises from structures that nominally satisfy the design code, but then fail in-service due to unforeseen loading or structural behaviour. There were 24 responses from industry and 14 responses from academia to Q4(b). The majority of responses mentioned serviceability level failures ("vibrations", "accerations due to wind loading", "deflection limits"). Only a small number of structures were named in the survey, with one respondent noting "There are cases but couldn't mention them due to client confidentiality". This highlights a key barrier within civil structural engineering in which poor performance is infrequently reported, meaning that the industry as a whole struggles to learn from past mistakes. Only in extreme circumstances do serviceability level issues get widely reported for major structures [27, 28], and whilst full structural collapse remains infrequent such events are widely reported [29]. In the UK, a well established confidential reporting mechanism exists for structural-related failures [30], with the goal of improving best practice.

Industry respondents to Q4(b) highlighted that "The majority of structures are over designed" and "are inefficient" meaning that this "overdesign provides overcapacity which compensates for...mistakes or misunderstandings". Another respondent highlighted that structural performance is only one type of failure, with "missed opportunities for resource effectiveness and economy, constrained by code".

Responses from Academia to Q4(b) also focused on serviceability ("vibration", "aeroelastic instability", "dynamic responses", and "fatigue"). The issue of confidentiality ("many not in public domain") was again raised.

There were 25 responses from Industry and 18 responses from Academia to Q10 ("What challenges have you met when trying to interpret sensor data to understand building/structure/infrastructure performance?"). Key themes in responses from industry include the length of time required ("extended period of time to get any useful data"), and the time and expense of processing the data ("time required to process data meaningfully", "Lack of staff that understand this data and are able to interpret this in a meaningful manner"). The interpretation of data was identified as a key challenge ("difficult to convert into an easily usable form", "noise from oversensitivity", "Elimination of false readings"), along with the cost ("Nobody wants to pay") and the fact that the building owner or maintenance company may not have the capacity to interpret sensor data to inform their day-to-day work.

Key themes in responses from academia focused on the difficulties of managing and interpreting large amounts of data ("too much data", "loss of information in processing", "noise", "hard to find reliable information", "we have even less experience as a profession in interpreting data from real life than designing based on code"). The difficulties of installing sensing systems was also highlighted ("Getting permission to collect data", "Exact details and positioning of sensors required", "cost"). The issue of permission is a key criterion for future design methods. If the structural engineering profession is to achieve a design process that can learn from real, measured behaviour, then much work is required to convince our clients that the sharing of such data is in their long-term interest. Only with a full understanding of how structures behave and the impact that they have on the health of the building occupants, will structural engineers and designers be able to make informed design decisions. This process will drive both sustainability (reduced material consumption by understand what shape our structures really should be to achieve serviceability and

ultimate limit state performance) and productivity (improved internal design of the humanstructure interaction).

Q11 (In your experience, where can the use of sensing data and measurements make a difference for clients?) received 29 responses from industry and 20 responses from academia. Industry responses included the potential for savings in embodied energy ("material use") through reduced conservatism, and all stages of a building life cycle from design, construction ("construction costs"), maintenance ("assessment of the performance of the structure, which leads to proactive...maintenance"), and retrofit ("demonstrating adequate performance of the building (hence delaying demolition)"). The importance of sensor design was highlighted, with benefits "only when designed with the end use in mind".

The potential for sensor data to reduce uncertainty was highlighted as a benefit to clients ("Obtaining...sensing...data to improve prediction methods can only be of help to clients"), but in contrast it was also noted that: "Clients are often concerned about using this sort of data and putting their particular project at risk if it is constructed". Convincing clients of a reduction in floor loading from the often used 4kN/m² + 1kN/m² for partitions was highlighted, with "very little appetite to change this (even though it is very conservative) as a lesser loading allowance is seen as a 'worse' product". This highlights the non-engineering challenges of data collection and interpretation.

One response saw little benefit to clients at all, "unless they build multiple similar buildings", which of course does happen, particularly for office and residential developers. Even more significantly, the potential for sensors in multiple different buildings to inform vertical and lateral loading requirements is very large – turning the detailed building-specific data into generalised design principles. This presents a huge challenge.

Responses from Academia to Q11 again focused on the potential for data collection to drive material efficiency. Concerns on client attitudes were again highlighted ("Few clients build sufficiently regularly that the data is useful to inform their own future project"). It is worth

noting that many University campuses are engaged in significant building projects, making University Estates Departments a key target for a sensing based design approach. The use of data to inform maintenance and building operation was highlighted ("Use of their own data can save energy use and refurb costs") and use of *others*' data was suggested as a further route to impact ("Use of OTHERS' sensing data can save material=cost during design.").

The free-text responses from both Industry and Academia highlight some of the challenges and opportunities of using real-building data as the basis for future designs. In the following section this is explored further in the context of using sensing to achieve our carbon targets.

3 Future use of sensing

The results of the survey show that the majority of industry does not currently utilise widespread measurement of performance to inform subsequent designs (Figure 6), but is indeed comfortable with the possibility of using measured data to justify design decisions (Figure 5).

Despite some good practice, particularly relating to bridges and infrastructure, the use of sensing to measure the structural performance of buildings and structures is still infrequent. There is a greater body of work in the measurement of internal quality (temperature, humidity, VOCs, CO₂, productivity, health) but very little of this work is correlated to the behaviour of the structure within which the people exist. Humans spend 90% of their time indoors, and yet we do very little to measure, learn from, and improve this environment [31, 32]. Sick building syndrome is a well known [33], but poorly understood, phenomenon. An increasing association of sick building syndrome with airtight buildings has the potential to inhibit moves towards greater energy efficiency [34, 35]. A large body of research is now required to link building physics, structural response, and human behaviour in buildings and structures to provide holistic drivers towards lightweighting. Understanding how humans react to buildings, and the effect of the built environment on our health, is essential [36]. These measurements must in future be made on both the materials and the occupants of

existing and new buildings. Building users are often not the same people as the clients, and instead of only talking to a client at the start of a project it is now required to engage with the real users of buildings throughout the lifetime of a building, placing them at the heart of the design process.

Performance-based design aims to create clear statistical relationships between design decisions and satisfaction levels demonstrated by the building system, using research evidence to predict this performance related to design decisions. The decision-making process is non-linear, since the building environment is a complex system. Choices cannot be based on cause-and-effect predictions; instead, they depend on variable components and mutual relationships. Technical systems, such as heating, ventilation and air-conditioning, have interrelated design choices and related performance requirements (such as energy use, comfort and use cycles) are variable components [23].

The performance-based design of buildings currently includes structural assessment regarding mainly structural ultimate limit states and in-service energy performance assessment. However, the performance simulation is carried out at the end of the design stage and therefore, is not included as a decision-making tool [37]. In addition, the environmental impact is rarely considered in whole-life cycle terms [38].

Ariyaratne and Moncaster [38] investigated how designers are looking to the importance of assessing the environmental impact of buildings, namely concerning embodied carbon. Undertaking an industry survey they studied the effectiveness of some of these methods. One of the key ideas identified through the survey was the preference for quantitative information about the environmental assessment of a design from early stages of a project.

Iddon and Firth [39] developed a BIM tool to simultaneously estimate embodied and operational carbon over a 60-year service life for a typical four bedroom detached house. Using the tool, four different construction scenarios are evaluated, representing a range of current construction methods used in present day UK house building. The results show that

cradle-to-gate embodied carbon represents 20-26% (initial embodied carbon) of the total 60year carbon emissions, with operational carbon representing 74-80% of total emissions. Construction scenarios that reduce operational carbon by improving the thermal envelope led to a 1-13% increase in embodied carbon but a 4-5% decrease in operational carbon compared to the original scenario construction method. Building Information Modelling (BIM) will support project stakeholders in the identification of opportunities to improve energy efficiency through the creation and use of intelligent databases. However, there are currently limited comprehensive data available, no coherent method for data capture and few incentives for project stakeholders to reduce initial embodied energy [4, 39, 40]. A reduction in operational carbon is likely to lead to an increase in embodied carbon, both in real and proportional terms, further strengthening the conclusion of previous studies that have demonstrated that embodied carbon increases as operational carbon decreases. Thus, performance based design should be developed towards the optimization of operational carbon and energy minimizing the necessary embodied carbon of construction solutions. Currently, the use of fully integrated whole life performance based design that accounts for structural- and human-related performance criteria is still at the exploratory stage. The combination of reliable data measured from buildings, with optimisation algorithms and tools for performance-based design will contribute to achieve not only design optimisation but also auto-optimisation of the buildings and structures. The installation of sensors in buildings is normally undertaken for project-specific objectives. In order to learn from designs across the built environment, widespread sensing of human, structural, and environmental data is required in all buildings and structures. The challenges of processing, interpreting, and analysing such data sets are not insignificant, but will provide the step change in design practice that is required if we are to reduce design uncertainty and enable lightweighting of all future designs.

430

431

432

433

434

435

436

437

438

439

440

441

442

443

444

445

446

447

448

449

450

451

452

453

454

4 Conclusions

Building design codes establish minimum requirements for safety through the specification of prescriptive criteria. Although these prescriptive criteria are intended to result in buildings capable of providing certain levels of performance, the actual performance of individual building designs is not assessed as part of the traditional code design process. A significant gap may exist between predicted and real behaviour, primarily because as-built behaviour is not yet well understood.

Whole life environmental, economic and social costs are infrequently considered in design, and are not yet explicitly taken into account in design regulations. The concept of minimising initial embodied energy is poorly advanced within industry, and most existing studies focus on improvements in operational energy efficiency. This is particularly important as buildings use larger quantities of materials and systems to achieve minimum energy consumption, particularly when air-tightness is a key design goal. Measuring what happens in real-life structures would enable alternative design approaches that can minimise and better manage design uncertainties.

A survey was designed to collect designer level experiences, focusing on suitability of current design codes and on measurements and data analysis in buildings and structures. The results from both quantitative and free form data support a general opinion that design codes do not yet adequately deal with certain serviceability level issues and few codes directly account for real-world performance of structures.

This justifies current research moves by the authors towards performance based design approaches that use measurements from real buildings and their occupants to justify future design decisions. The survey also demonstrated the need for frequent updating of design codes to take into account recent knowledge about climate change and new material developments. There are missed opportunities for resource effectiveness and economy due

to constraints of design codes. The strengthening of the link between waste reduction and resource efficiency could be enhanced if a better approach is implemented.

The majority of the survey participants do not utilise the information collected from post-construction performance of structures to inform subsequent designs. Where measurements are taken, a focus is on 'engineering' data such as vibration and cracking, rather than the much more difficult to measure interactions amongst structure, environment, and occupant health.

Current design does not regularly take into account the environmental impact of construction over the whole life cycle of a building or structure. The combination of reliable data measured from buildings, with optimisation algorithms and tools for performance-based design are required to achieve design optimisation and the minimisation of embodied energy. The use of ubiquitous sensing of human, structural, and environmental factors, combined with automated data fusion, data interpretation, and knowledge generation is now required to ensure that future generations of building designs are lightweight, lower-carbon, cheaper, and healthier. This paper provides the evidence base for the need for this transformative design approach.

5 Data access statement

All data created during this research are openly available from the University of Bath data archive at http://doi.org/10.15125/12345 (note: to be updated before publication).

6 References

- 503 1. Orr, J.J., Flexible formwork for concrete structures, in Architecture and Civil Engineering. 2012, University of Bath.
- 505 2. Moynihan, M. and J. Allwood, *Utilization of structural steel in buildings*. Proc. R. Soc. A, 2014. **470**(20140170).
- 507 3. Construction Intelligence Centre, *Global Construction Outlook 2020.* 2016, Construction Intelligence Centre,: Timetric.
- BIS, ESTIMATING THE AMOUNT OF CO2 EMISSIONS THAT THE
 CONSTRUCTION INDUSTRY CAN INFLUENCE: Supporting material for the Low
 Carbon Construction IGT Report. 2010, BIS (Department for Business Innovation and Skills): London.
- 5. Orr, J.J., et al., *Concrete structures using fabric formwork.* The Structural Engineer, 2011. **89**(8): p. 20-26.
- 515 6. EC, COMMUNICATION FROM THE COMMISSION TO THE EUROPEAN 516 PARLIAMENT, THE COUNCIL, THE EUROPEAN ECONOMIC AND SOCIAL 517 COMMITTEE AND THE COMMITTEE OF THE REGIONS: A Roadmap for moving to 518 a competitive low carbon economy in 2050. 2011, European Commission: Brussels.
- 519 7. DECC, Climate Change Act 2008. 2008, The Stationery Office: London.
- 520 8. Allwood, J., et al., *Material efficiency: A white paper.* Resources, Conservation and Recycling, 2011. **55**(2011): p. 362-381.
- 9. Mitchell, G.R. and R. Woodgate, *Floor loadings in office buildings the results of a survey*, in *Building Research Station Current paper 3/71* 1971, Building Research Station.
- 525 10. BSI, BS EN 1991, in Eurocode 1: Actions on structures. 2009, BSI: London, UK.
- 526 11. Andam, K.A., *Floor live loads for office buildings.* Building and Environment, 1986. **21**(3): p. 211–219.
- 528 12. Culver, C., *Live-load survey results for office building.* J. struct. Div. Am. Soc. cir. Engrs, 1976. **102**(ST12): p. 2269-2284.
- 530 13. Kumar, S., *Live loads in office buildings: point-in-time load intensity.* Building and Environment, 2002. **37**(1): p. 79-89.
- 532 14. Austin, J.A., *Over-design: fact or fiction?* The Structural Engineer, 1998. **76**(2): p. 17-533
- 534 15. WRAP, Achieving waste minimisation through design. 2007, WRAP.
- 535 16. International Energy Agency, *Energy Technology Perspectives 2016.* 2016, International Energy Agency,
- 537 17. Arup, National Measurement Network, Report: The Building Performance Gap closing it through better measurement. 2012, Arup: London.
- 539 18. HM Government, *Approved Document L1A: conservation of fuel and power in new dwellings.* 2016, The Stationary Office: London.
- 541 19. Ibn-Mohammed, T., et al., *Operational vs. embodied emissions in buildings—A review of current trends.* Energy and Buildings, 2013. **2013**: p. 232-245.
- 543 20. Sturgis, S. and G. Roberts, *Redefining Zero: Carbon profiling as a solution to whole life carbon emission measurement in buildings*. 2010, RICS: London.
- 545 Chang, X. and et al, *Review Paper: Health Monitoring of Civil Infrastructure.*546 Structural Health Monitoring, 2003. **2**(3).
- 547 22. Cabeza, L., et al., *Life cycle assessment (LCA) and life cycle energy analysis (LCEA)*548 of buildings and the building sector: A review. Renewable and Sustainable Energy
 549 Reviews, 2014. **29**: p. 394–416.
- De Wilde, P., *The gap between predicted and measured energy performance of buildings: a framework for investigation.* Autom Constr, 2014. **41**: p. 40–9.
- 552 24. Firth, S., et al., *Identifying trends in the use of domestic appliances from household electricity consumption measurements.* Energy and Buildings, 2008. **40**: p. 926–936.

- 554 25. Davies, P. and et al, *Delivering improved initial embodied energy efficiency during construction*. Sustainable Cities and Society, 2015. **14**: p. 267–279.
- 556 Gabe, Walker, and Verplanken, *Exploring Mental Representations of Home Energy Practices and Habitual Energy Consumption*. 2015, University of Bath: Bath, UK.
- 558 27. Dallard, P., et al., *The London Millennium Footbridge.* The Structural Engineer, 2001. **79**(22): p. 17-33.
- 560 28. Brocklehurst, S., *Faulty tower: Glasgow's £10m white elephant*, in *BBC*. 2013, BBC: Online.
- 562 29. Wood, J.G.M., *Implications of the collapse of the de la Concorde overpass.* The Structural Engineer, 2008. **86**(1).
- 564 30. Structural Safety. *Topic Papers*. 2013 [cited 2013 2 September]; Available from: http://www.structural-safety.org/topicpapers/.
- 566 31. WGBC, Health, Wellbeing & Productivity in Offices: The next chapter for green building. 2014.
- 568 32. Watson, J.D.M., et al., *Built for Living: understanding behaviour and the built* 569 *environment through engineering and design.* 2015, Royal Academy of Engineering: 570 London.
- 571 33. Raw, G., *Sick Building Syndrome: A review of the evidence on causes and solutions.* 1992, Building Research Establishment: Watford.
- 573 34. Wargocki, P. and et al, Satisfaction and self-estimated performance in relation to indoor environmental parameters and building features, in Proceedings of 10th International Conference on Healthy Buildings. 2012: UC Berkeley: Center for the Built Environment. p. 1-6.
- 577 35. Huizenga, C. and et al, *Air quality and thermal comfort in office buildings: Results of a large indoor environmental quality survey.* Proceeding of Healthy Buildings, 2006. **3**: p. 393 397.
- 580 36. Lamb, S., K.C.S. Kwok, and D. Walton, *A longitudinal field study of the effects of wind-induced building motion on occupant wellbeing and work performance.* Journal of Wind Engineering and Industrial Dynamics, 2014. **133**: p. 39-51.
- 583 Gui-jian, W. and et al, *Performance analysis and design platform based on Building Information Model*, in *Proceeding of the International Conference on Computing in Civil and Building Engineering*. 2010, Nottingham University Press.
- Ariyaratne, C. and A. Moncaster, *Stand-alone calculation tools are not the answer to embodied carbon assessment.* Energy Procedia, 2014. **62**: p. 150-159.
- 588 39. Iddon, C. and S. Firth, *Embodied and operational energy for new-build housing: A case study of construction methods in the UK.* Energy and Buildings, 2013. **67**: p. 479–488.
- 591 40. Davies, P., et al., *Addressing embodied energy from a contractor's perspective*, in *Sustainable building conference SB13*. 2013: Coventry.