

LJMU Research Online

Byrne, PA, Taylor, KG, Hudson-Edwards, KA and Barrett, JES

Speciation and potential long-term behaviour of chromium in urban sediment particulates

http://researchonline.ljmu.ac.uk/id/eprint/4228/

Article

Citation (please note it is advisable to refer to the publisher's version if you intend to cite from this work)

Byrne, PA, Taylor, KG, Hudson-Edwards, KA and Barrett, JES (2016) Speciation and potential long-term behaviour of chromium in urban sediment particulates. JOURNAL OF SOILS AND SEDIMENTS. ISSN 1439-0108

LJMU has developed LJMU Research Online for users to access the research output of the University more effectively. Copyright © and Moral Rights for the papers on this site are retained by the individual authors and/or other copyright owners. Users may download and/or print one copy of any article(s) in LJMU Research Online to facilitate their private study or for non-commercial research. You may not engage in further distribution of the material or use it for any profit-making activities or any commercial gain.

The version presented here may differ from the published version or from the version of the record. Please see the repository URL above for details on accessing the published version and note that access may require a subscription.

For more information please contact researchonline@ljmu.ac.uk

Journal of Soils and Sediments

Speciation and potential long-term behaviour of chromium in urban sediment particulates --Manuscript Draft--

Manuscript Number:	JSSS-D-16-00397
Full Title:	Speciation and potential long-term behaviour of chromium in urban sediment particulates
Article Type:	SI: Transfer of Sediments and Contaminants in Catchments and Rivers
Section/Category:	Sediments
Corresponding Author:	Patrick Byrne Liverpool John Moores University Lancaster, UNITED KINGDOM
Corresponding Author Secondary Information:	
Corresponding Author's Institution:	Liverpool John Moores University
Corresponding Author's Secondary Institution:	
First Author:	Patrick Byrne
First Author Secondary Information:	
Order of Authors:	Patrick Byrne
	Kevin G Taylor
	Karen Hudson-Edwards
	Judith E S Barrett
Order of Authors Secondary Information:	
Funding Information:	
Abstract:	Purpose: Chromium, a potentially harmful element, occurs commonly within the urban sediment cascade as a result of abundant industrial and transport-related sources. The risks that Cr-bearing particles pose to ecosystems and humans depend on the solid phase chemical speciation of Cr and its environmental mobility. In this study, we adopt an integrated geochemical approach to investigate and determine the long-term fate of Cr in the urban sediment cascade. Materials and methods: We use bulk chemical digests, sequential chemical extraction analysis, electron microscopy, electron microprobe and microfocus XANES analysis to describe the solid-phase speciation, geochemical characteristics and potential long-term behaviour of Cr in urban particulate matter from both aquatic sediment and road dust sediment (RDS) in Manchester, UK. Results and discussion: Cr-bearing grains within RDS and aquatic sediment are predominantly iron oxides and alumino-silicate glass grains. Electron microprobe analysis indicates Cr concentrations up to 3,300 µg g-1 and 133,400 µg g-1 in the RDS and aquatic grains, respectively. XANES analysis indicates that Cr(III) is the dominant
	oxidation state, with only trace amounts of Cr(VI). Importantly, Cr speciation does not appear to have changed between sedimentary environments and the dominance of Cr(III) suggests limited bioavailability or toxicity under predominant environmental (anoxic and neutral pH) conditions in the aquatic sediment sink. Furthermore, geochemical analyses suggest the environmental mobility of Cr in the aquatic sediment sink is low (compared to other toxic metals) due to its association mainly with aluminosilicate glass grains and its inclusion as an integral part of the glass structure. Conclusions: Industrial glass grains are a major component of urban sediment worldwide. The speciation and geochemical investigations performed in this study

	suggest most Cr within the urban sediment cascade may be resistant to environmental processes that could mobilise other toxic metals.
Suggested Reviewers:	Will Hartley Harper Adams University whartley@harper-adams.ac.uk Dr Hartley is an expert on environmental geochemistry and trace element cycling in urban environments.
	Graham Bird University of Wales, Bangor g.bird@bangor.ac.uk Dr Bird is an expert in environmental geochemistry and trace element cycling in sediments.
Opposed Reviewers:	

1	1	TRANSFER OF SEDIMENTS AND CONTAMINANTS IN CATCHMENTS AND
2	2	RIVERS
4	3	
5 6	4	Speciation and potential long-term behaviour of chromium in urban sediment
7 8	5	particulates
9	6	
11 12 13	7	Patrick Byrne ¹ • Kevin G. Taylor ² • Karen A. Hudson Edwards ³ • Judith E. S.
	8	Barrett ⁴
15 16	9	
17 18	10	¹ School of Natural Sciences and Psychology, Liverpool John Moores University,
19	11	Liverpool, L3 3AF, UK
20 21	12	² School of Earth, Atmospheric and Environmental Sciences, The University of
22 23	13	Manchester, Manchester, M13 9PL, UK
24 25	14	³ Department of Earth and Planetary Sciences, Birkbeck, University of London,
26	15	WC1E 7HX, UK
27 28	16	⁴ Centre for Earth and Ecosystem Responses to Environmental Change, School of
29 30	17	Science and Environment, Manchester Metropolitan University, Manchester M1
31 32	18	5GD, UK
33 34	19	
35 36	20	
37	21	⊠ Patrick Byrne
38 39	22	p.a.byrne@ljmu.ac.uk
40 41	23	
42 43		
44		
45 46		
47 48		
49		
50 51		
52		
53 54		
54 55		
56		
57 58		
58 59		
50		

Abstract

Purpose: Chromium, a potentially harmful element, occurs commonly within the urban sediment cascade as a result of abundant industrial and transport-related sources. The risks that Cr-bearing particles pose to ecosystems and humans depend on the solid phase chemical speciation of Cr and its environmental mobility. In this study, we adopt an integrated geochemical approach to investigate and determine the long-term fate of Cr in the urban sediment cascade.

Materials and methods: We use bulk chemical digests, sequential chemical extraction analysis, electron microscopy, electron microprobe and microfocus XANES analysis to describe the solid-phase speciation, geochemical characteristics and potential long-term behaviour of Cr in urban particulate matter from both aquatic sediment and road dust sediment (RDS) in Manchester, UK.

Results and discussion: Cr-bearing grains within RDS and aquatic sediment are predominantly iron oxides and alumino-silicate glass grains. Electron microprobe analysis indicates Cr concentrations up to 3,300 µg g⁻¹ and 133,400 µg g⁻¹ in the RDS and aquatic grains, respectively. XANES analysis indicates that Cr(III) is the dominant oxidation state, with only trace amounts of Cr(VI). Importantly, Cr speciation does not appear to have changed between sedimentary environments and the dominance of Cr(III) suggests limited bioavailability or toxicity under predominant environmental (anoxic and neutral pH) conditions in the aquatic sediment sink. Furthermore, geochemical analyses suggest the environmental mobility of Cr in the aquatic sediment sink is low (compared to other toxic metals) due to its association mainly with alumino-silicate glass grains and its inclusion as an integral part of the glass structure.

Conclusions: Industrial glass grains are a major component of urban sediment worldwide. The speciation and geochemical investigations performed in this study suggest most Cr within the urban sediment cascade may be resistant to environmental processes that could mobilise other toxic metals.

Keywords Chromium • Cr(III) • Cr(VI) • Glass grain • Urban sediment • XANES

1. Introduction

Chromium (Cr) has long been known to be a potentially harmful element within the environment (Nriagu and Nieboer 1988). Humans and ecosystems can be exposed to Cr through natural and anthropogenic pathways in water and particulate (soil, sediment and aerosol) matter (Werner et al. 2007). However, the risks that Crbearing particles pose to ecosystems and humans depend on the solid phase chemical speciation and environmental mobility of Cr in the particles (Kotas and Stasicka 2000). In the environment, Cr exists primarily in two oxidation states trivalent chromium [Cr(III)] and hexavalent chromium [Cr(VI)]. Under anoxic conditions, cationic Cr(III) is typically the dominant form and is relatively stable and non-toxic at circum-neutral pH (6.5 - 8.5) due to the formation of insoluble hydroxide and oxide compounds and strong complexation with minerals and organic matter (Martello et al. 2007). Chromium(III) is an essential element for organisms and in small quantities is required for sugar and lipid metabolism (Anderson 1989; Broadway et al. 2010). Under oxic conditions, anionic Cr(VI) tends to dominate; it is soluble and can be mobile across the full pH range. There is clear evidence of the toxicological risk and carcinogenic properties of Cr(VI) in humans and aquatic ecosystems (Broadway et al. 2010; Ohgami et al. 2015; Stern 2010). As such, Cr is widely recognized as a potentially harmful element and listed as a contaminant of serious concern in environmental legislation worldwide.

abundant industrial and transport-related sources (Owens et al. 1999). Important sources are vehicle tyres and brake linings, steel production, combined sewer overflows (CSOs), municipal discharges, and industrial effluents including chromite ore processing residue (COPR) and tannery effluent. Chromium contamination of urban freshwater sediments, road dust sediment and air-borne particulate matter has been widely reported (Valerio et al. 1988; Yu et al. 2008) and speciation studies have generally observed Cr(III) to dominate (Broadway et al. 2010; Landrot et al. 2012; Martello et al. 2007; Swietlik et al. 2011; Werner et al. 2007). This information

Chromium occurs within urban environments around the globe as a result of

has proved useful for assessing the potential toxicity of Cr in urban particulate matter

assuming stable environmental conditions. However, environmental change driven

by the dynamic urban environment and / or climatic forces has the potential to affect the long-term environmental mobility and toxicity of Cr in these sediments (Butler 2009; Calmano et al. 1993; Knott et al. 2009). In order to understand the potential long-term behaviour of Cr in complex substances such as urban particulate matter, a synergistic and grain-specific approach is required that incorporates bulk and grainspecific chemical analysis and spectroscopic techniques such as scanning electron microscopy (SEM), X-ray powder diffraction (XRD) and synchrotron-based X-ray absorption spectroscopy (XAS) techniques such as X-ray absorption near edge structure (XANES) (Barrett et al. 2010; Barrett et al. 2011; Berry and O'Neill 2004; Chen et al. 2010; Manceau et al. 2002; Wei et al. 2007; Xia et al. 1997). The major advantage of grain-specific analyses over bulk sediment analyses is that the major host species for contaminants can be identified and subjected to geochemical analyses to determine environmental mobility. A case in point are the metal-rich glass grains that are major constituents of both terrestrial (Lottermoser 2002) and freshwater (Taylor and Boult 2007) urban particulates as a consequence of furnacederived slag from steel production. These are known to contain high concentrations of trace elements (Pb, Cu, Cr, Zn, Ni) and have been identified in urban particulate matter worldwide (Kida and Sakai 2001; Lind et al. 2001; Reich 2003; Saffarzadeh et al. 2009; Taylor and Robertson 2009). Following deposition in urban water bodies, the ultimate sink for contaminated urban particulates, these glass grains have been observed to undergo dissolution and early diagenetic reactions potentially releasing Cr to interstitial and overlying waters (Taylor and Boult 2007).

In this paper, we adopt an integrated speciation and geochemical approach to describe the solid-phase speciation and environmental mobility of Cr in urban particulate matter from the Greater Manchester urban conurbation, UK. To the authors knowledge, this is the first time such an integrated approach has been adopted to study toxic element cycling through urban sediment systems. The specific objectives of this study were to: (1) investigate the association of Cr with terrestrial and aquatic urban particulates; (2) confirm the speciation of Cr in these particulates; (3) investigate the potential long-term geochemical mobility of Cr associated with urban particulates. This innovative approach could provide a strong evidence base for assessing the long-term risk of Cr to human health and ecosystems in urban environments.

139 35

2 3 4 5 6 7 8 9

12 127

20 ¹³¹ 21 132

43 144

54 150

151

58 152

45 145

23 133 25 134

14 128

2. Materials and methods

2.1 Study area and sampling procedures

The contaminated sediment described in this study are from the urban conurbation of Manchester, UK. The RDS samples were obtained from locations within Manchester city centre that comprised heavily urbanised environments with high traffic densities (Fig. 1a). Samples were collected by sweeping with a polyethylene dustpan and brush. High metal (Fe, Mn, Pb, Zn, Cu) concentrations have been reported in these sediments and sequential extraction analysis has shown some metals (Fe, Mn, Zn) are largely associated with the reducible fraction, suggesting changes in ambient pH and / or Eh could mobilise these metals (Robertson et al. 2003). Trace metals (Pb, Cu, Zn, Cr, Ni) in the RDS material are hosted mainly in iron oxides and iron-rich glass grains (Taylor and Robertson 2009). Speciation studies using X-ray absorption spectroscopy (XAS) have identified both Pb (Barrett et al. 2010) and Zn (Barrett et al. 2011) to exist in phases that are potentially harmful to human health. The aquatic sediment was sampled from the Salford Quays (Fig. 1b), a historically contaminated urban water body that received domestic and industrial sewage and road runoff prior to commencement of remediation activities in the late 1980s. Urban water bodies represent major sinks for contaminated sediment in urban centres worldwide (Taylor and Owens 2009). Sediment cores were retrieved from Basin 9 of the Salford Quays in 2000 and 2001 using a stainless steel corer and contain a mix of natural and anthropogenic detrital grains, the latter dominated by alumino-silicate glass grains (Taylor and Boult 2007). Petrographic analysis indicated these glass grains were undergoing chemical dissolution supplying Fe and Zn to porewaters while bacterial Fe(III) and Mn(IV) reduction was hypothesized to supply Fe²⁺ and Mn²⁺ to porewaters. Whilst these previous studies (and others) have greatly increased our understanding of trace metal geochemistry in urban environments, they have tended to focus on elements (e.g. Fe, Mn, Zn, Pb, Cu) that represent, by mass, the bulk of metal contaminants found in urban environments. Here, we focus specifically on the trace metal Cr, an element which may display different geochemical and mobility characteristics to those more typically studied metals.

14 161 16 162 18 163 41 175 50 180 52 181

2.2 Elemental analysis of RDS and aquatic sediment

Petrographic and quantitative chemical data were obtained through the use of scanning electron microscopy and electron microprobe analysis. Air-dried samples of RDS and aquatic sediment were impregnated with epoxy resin and polished surface blocks were produced. The petrography of the samples was analysed with JEOL 5600LV (for RDS) and JEOL JXA 8100 (for aquatic sediment) electron microprobes using backscattered electron imagery. Wavelength dispersive spectrometers (WDS) were used to obtain quantitative data on major and trace element composition of mineral grains. Analysis of SiO₂, Al₂O₃, TiO₂, CaO, Na₂O, K₂O, Fe₂O₃, MnO, MgO, P₂O₅, SO₃ (all in wt. %) and Cr (in ppm) were undertaken in WDS mode using an accelerating voltage of 15 kV, current of 2.5 nA, electron beam diameter of 1 μm, and counting time of 10 s. The analyses were calibrated against standards of natural silicates, oxides and Specpure® metals with the data corrected using a ZAF program.

2.3 Molecular-scale analysis of RDS and aquatic sediment

XANES is sensitive to the oxidation state, continuation and bonding environment around a central atom of transition elements such as Cr, both in single and mixed complexes, for example, amorphous material, silicate glasses and particulate matter (Farges 2009; Pantelouris et al. 2004). XANES data were collected at station I18 at the Diamond Light Source, UK, in September 2010. XAS spectra were collected at the Cr K-edge (5989 eV). Operating conditions for the storage ring were 3 GeV and 200 mA. On I18, which is an undulator beamline, the X-rays are focused by a pair of Kirkpatrick-Baez (KB) mirrors after being monochromated by a Si (111) double-crystal monochromator. Experiments were performed at ambient temperature. Standard spectra were collected for model compounds [Cr(OH)3, Cr foil, Cr(III), Cr(VI)], and these were analysed in transmission mode. The urban particulate samples were presented to the beam in resin-impregnated polished blocks. In these, the distribution of Cr in individual grains was mapped using μXRF and Cr XAS data were collected in fluorescence mode for qualitatively high-Cr areas (μXRF did not quantify the Cr concentrations). Data processing was carried out using *ATHENA* (to

56 216

58 217

⁵⁹ 60 218

 convert from monochromator position in millidegrees to energy in eV, and to average multiple spectra from individual standards and samples; Ravel and Newville (2005)) and *PySpline* (to carry out background subtraction and normalisation; Tenderholt et al. (2007)). The fluorescence signal is calculated as the total windowed fluorescence counts divided by I₀. The normalisation was done by fitting a 1st order polynomial to the pre-edge region and extrapolating this to the end of the spectrum, then subtracting. A 2nd order polynomial was fitted to the post-edge region and subtracted. The edge step was normalised to 1. No linear combination modelling was undertaken due to the uncertainties around the appropriate model compounds.

2.4 Geochemical analysis of alumino-silicate glass grains

Alumino-silicate glass grains were identified as a major constituent of terrestrial and aquatic sediments and were therefore subjected to further geochemical analysis to determine the environmental mobility of associated Cr. Glass grains were handpicked from the aquatic sediment under a binocular microscope. Samples of sediment were washed in distilled water and the <63 µm fraction was sieved away leaving behind silt- and sand-sized fractions. The glass grains were generally coarse sand in size and were also dark and shiny, allowing easy separation. Pseudo-total Cr concentrations of the glass grains were determined by agua-regia digestion in closed vessels using a microwave apparatus (MARS Xpress, CEM). A three-step sequential extraction procedure (SEP) recommended by the Standards, Measurements and Testing programme (SM&T) of the European Union (Rauret et al., 1999) was utilised to extract bioavailable Cr from the glass grains. The chemical procedure extracts metals bound to three specific geochemical phases: (1) acid-soluble, easily exchangeable and bound to carbonates; (2) reducible, bound to iron and manganese oxides; (3) oxidisable, bound to organic and sulphide compounds. The SM&T procedure is the only SEP with a certified reference material (CRM 701) (Quevauviller et al. 1997) for all three phases of extraction allowing validation of the procedure and comparison of results between studies. The SEP included two sample duplicates, one blank and the certified reference material. The Cr content in the residual fraction of the glass grains was estimated as the difference between pseudo-total content (microwave extraction) and the sum of the contents of the other fractions obtained by SEP. The supernatants produced after both extraction

37 238

46 243

48 244

55 247

 26 232 28 233 procedures were acidified to pH 2 and stored at 4°C prior to analysis. All solutions were analysed within a month using Inductively Coupled Plasma (ICP) Optical Emission Spectroscopy (OES) (Perkin-Elmer Optima 2100DV). Detection limits of the ICP-OES were 0.05 ppm Cr. High precision (±10%) of the control standards is reported and calibration curves had a coefficient value better than 0.99. The relative standard deviation was less than 2% above 0.05 ppm Cr. Recovery rates for Cr in the CRM 701 were 95% for step 1, 91% for step 2, and 101% for step 3.

3. Results

3.1 Elemental analysis of RDS and aquatic sediment

Cr-bearing grains within RDS and aquatic sediments are characterized primarily by iron oxides and alumino-silicate glass grains derived from industrial waste. Aquatic sediment is dominated by glass grains comprising Fe-rich and Fe-poor varieties with inclusions of metal-rich blebs and dark crystalline areas. Electron microprobe analysis indicates the Fe-rich glasses have high concentrations of Cr (mean 347 µg g^{-1}), Fe (mean 38.5% FeO) and Al (mean 7.93% Al₂O₃) (Table 1). The Fe-poor glasses contain lower concentrations of Fe (mean 9.15% FeO), Cr (mean 226 µg g⁻¹) and other metals (Table 1). Dark glass inclusions in the Fe-rich glasses contain Crrich areas up to 133,360 µg g⁻¹ (mean 69,800 µg g⁻¹). Cr-bearing grains within the RDS are predominantly iron oxide grains but Cr-bearing silicate glass grains are also present. Electron microprobe analysis indicates concentrations of Cr up to 3,300 µg g-1 (mean 425 μg g-1) in these grains (Table 1). Examples of Cr-bearing grains in the RDS samples are shown in Fig. 2. WDS analysis of these grains shows them to be Fe oxides ((a), (b), (e) and (f)), a mixed Fe-Al-silicate and Fe-Mg-silicate (c) and an Fe-silicate (d) (Table 1). All grains except (d) are texturally and chemically heterogeneous.

3.2 Molecular scale analysis of RDS and aquatic sediments

The influence of oxidation state on the XANES spectra is revealed in differences in the shape and the position of the edge, as well as the presences of pre-edge and multi-scattering resonances (MSR). As illustrated by the four model compounds in Fig. 3, a shift in the edge position of the Cr K-edge XANES to higher energies is generally discerned with increasing oxidation state. Such a shift may be used as a qualitative indicator of the presence of Cr(III), Cr(VI) or mixtures of different Cr oxidation states. Table 3 summarizes the energy values of pre-edge resonances, shoulder, absorption edge, edge crest and multi-resonance structures in XANES spectra at Cr K-edge for model compounds and environmental samples.

Consideration of the environmental samples finds that the aquatic grain XANES spectra display similar profiles. The lack of an intense peak in the pre-edge region coupled with two small pre-edge resonances indicates that Cr in such samples is present mainly in the octahedrally coordinated trivalent form, and that the contribution of tetrahedrally coordinated Cr(VI) is estimated to be ≤5% (Huggins et al. 1999). Comparison of the pre-edge and edge position energies of the two aquatic samples spectra show comparability to the XANES spectra of the Cr(III) model compounds. In particular, the equivalence noted between the energies of the preedge resonance, edge crest and second MSR reported for Aquatic 1- 51028 and those of Cr(OH)₃ suggests that Cr(OH)₃ is likely to be a main contributor to the Cr speciation of this sample. Differences in the energies of the pre-edge resonance and the second MSR reported for Aquatic 2- 51029 may imply that Cr₂O₃ may also influence the Cr speciation of the Aquatic 2- 51029.

60 284

Qualitative analysis of the XANES spectra of the RDS grains identifies a greater degree of variance between the individual spectra of the RDS. The edge position energies for the RDS grains, with the exception of RDS3-51050, appear to conform with values reported for the Cr(III) model compounds (6001.74 eV; 6002.43eV) suggesting that Cr speciation is dominated by trivalent Cr species in the RDS samples. As with the aquatic samples, the presence of two low intensity pre-edge resonances identified in all the RDS samples, except RDS3-51050 and the absence of any sharp high intensity peak in the pre-edge region implies that Cr(VI) species play a secondary role to Cr(III) in the Cr speciation of RDS. Visual comparison of the five RDS spectra (Fig. 3) identifies strong similarities between RDS2-51044 and RDS5-51082 and to an extent RDS1-51407. Consideration of the pre-edge resonance, edge and MSR energies determined for RDS2-51044 and RDS5-51082 finds agreement with those reported for Cr(OH)₃ (Table 3). Although, RDS1-51407 spectra shows some comparability with that of Cr(OH)3, similarities to the edge

position and MSR energies reported for Cr₂O₃ suggest that a combination of the two model compounds may be influential in this sample. The occurrence of shoulder structures in the XANES spectra of samples RDS3-51050 and RDS4-51059 infer that mixed oxidation states may exist in such samples (Berry and O'Neill 2004). The XANES spectrum of RDS3-51050 with the presence of a shoulder structure around 5990 eV and edge crest and MSR energies of 6007 and 6022 eV respectively, displays characteristics of Cr in metallic and trivalent forms. By contrast, XANES spectrum of RDS3-51059, is characterized by the prominence of an absorption edge shoulder, which is likely to result from a 1s→4s transition indicative of Cr(III) being present and a MSR at approximately 6021 eV.

18 295

299

38 305

296

31 301 32 302

34 303

304

45 309

47 310 49 311

3.3 Geochemical analysis of alumino-silicate glass grains

Pseudo-total metal concentration results for glass grains in the aquatic sediment are summarized in Table 2. All of the metals investigated have very high concentrations and can be classified as grossly contaminated when compared to Environment Agency (of England) guidelines for bulk sediments. Iron exhibits the highest mean metal concentration of 119,700 µg g⁻¹. Chromium shows the lowest mean metal concentration of 260 µg g-1 which is similar to values reported for electron microprobe analysis. Sequential extraction analysis results for the glass grains are summarized in Table 2 and are represented as percentages associated with each geochemical phase in Fig. 4. Metals are primarily associated with the residual phase, although there is considerable variation between metals in the percentage found in chemically-defined form. Over 60% of Zn is found in bioavailable forms, whereas less than 20% of Cr is found in these fractions. In terms of bioavailable fractions, all of the metals are primarily associated with the reducible fraction. The next most common association for metals is the oxidisable fraction. Lead and Cr show only weak associations with the exchangeable phase. Zinc exhibits the greatest percentage in the exchangeable phase and is the most widely distributed metal between phases - exchangeable (12%), reducible (29%), oxidisable (24%), and residual (35%). In comparison, Cr shows the least distribution between phases exchangeable (1%), reducible (7%), oxidisable (7%), and residual (85%).

4. Discussion

3 3184

11 322 13 323

1 2

20 327

50 51 344

328 23

35 335 36 326

44 340

31 333 33 334

4.1 Speciation of chromium

Chromium is present in high concentrations in urban particulate matter in Manchester and generally well above what is considered safe by soil and sediment quality guidelines. XANES analysis of Cr speciation suggests the dominance of relatively stable and non-toxic Cr(III) in both of the major grain types under study, with some trace amounts of Cr(VI) also detected. One of the key sources of Cr-rich grains in the Salford Quays sediment is historically deposited slag. The findings of the present study that Cr exists in such material in the Cr(III) form, concurs with research carried out (Chaurand et al. 2007; Chaurand et al. 2006) on the Cr speciation of Basic Oxygen Furnace steel slag, using XANES spectroscopy; Cr in BOF material was found to be present mainly in the octahedrally coordinated trivalent form. The dominance of Cr(III) species in RDS samples, may reflect the usage of by-products from industrial processes, in which Cr predominantly as exists in the trivalent form, in road construction (Chaurand et al. 2006). Experimental XANES spectra for the present study show strong similarities with those reported by Huggins et al. (2000) and Werner et al. (2007) for chromite and Cr-Fe spinel, respectively, in ambient air particulate matter (AAPM). Potential sources of Cr-Fe spinel to RDS include combustion by-products of Cr-Fe containing fuel, road aggregate as well as a soil component (Werner et al. 2007). Given the significant contribution Cr⁰, Cr₂O₃ and Cr(OH)₃ to the Cr speciation in urban PM_{2.5} (Huggins et al. 2000; Werner et al. 2007), this suggests that RDS may be a potential and key source of Cr in AAPM. The dominance of Cr(III) in both the Manchester RDS and aquatic sediment suggests there might be limited biogeochemical weathering and opportunity for speciation change as the grains are transferred through the urban sediment cascade. However, it is impossible to confirm this hypothesis without undertaking similar analyses on sediment collected from pathways linking RDS and aquatic sinks.

Electron microbeam analysis of the particulate matter has found Cr to exist predominantly in Fe-rich and Fe-poor glass grains in aquatic sediment and in both Fe oxides and Fe-rich glass grains in RDS. This supports earlier work on

Manchester sediment (Taylor and Boult 2007; Taylor and Robertson 2009) and urban sediment worldwide (Kida and Sakai 2001; Lind et al. 2001; Reich 2003; Saffarzadeh et al. 2009) that suggests Fe-oxides, derived from vehicular wear and tear, and Fe-rich glass grains, derived from metal smelting and concrete, are major hosts for contaminant metals in urban particulates. Iron oxides and Fe(III) oxyhydroxides are known to be important Cr scavengers and Cr(III) can readily substitute for Fe(III) in metal oxides (Frommer et al. 2009). Cr(III) can also coprecipitate with goethite (FeOOH) to form an (Fe,Cr)OOH phase, due to structural similarities between the host Fe(III) mineral and the pure Cr surface precipitate phase (CrOOH) (Charlet and Manceau 1992; Hansel et al. 2003). Cr(III) has also been found to dominate in hematite (Fe₂O₃)-bearing red mud from the Ajka (Hungary) tailings dam spill (Burke et al. 2012).

4.2 Control of Eh and pH on the long-term environmental mobility of chromium

Oxyanion-forming elements such as Cr have strong pH- and redox-dependent sorption behaviour. In anoxic conditions (e.g. in Salford Quays sediment), Cr(III) may be relatively stable as Cr(OH)₃ or adsorbed to Fe oxides and glass grains. Phosphorus has been reported to scavenge trace metals (Zn, Cu, Pb) in the Salford Quays by incorporating them into the mineral precipitate vivianite ($Fe^{3+}(PO_4)_2 \cdot 8H_20$) (Taylor and Boult 2007), although Cr was not considered in this previous study. Minor sulphate reduction has also been found in the Salford Quays which has been shown to be immobilizing Cu as an insoluble sulphide (Taylor and Boult 2007). However, Cr is not a divalent metal and will therefore not form an insoluble metal sulphide under reducing conditions. Chromium(III) solubility in anoxic sediments is further limited by complexation with solid-phase organic ligands which also facilitate the rapid reduction of Cr(VI) to Cr(III) (James 2002). The Salford Quays sediment is known to be rich in organic matter (up to 10% TOC in the upper, metal-rich layers) (Taylor and Boult 2007).

Several studies have noted the oxidation of Cr(III) to Cr(VI) by Mn oxides in anoxic conditions (Apte et al. 2006; Fendorf and Zasoski 1992; Kazakis et al. 2015; Tang et al. 2014). This natural oxidation is primarily related to the presence of Mn(III,IV)

 hydroxides which are considered as direct oxidising agents. Extensive experiments on the oxidation capacity of Cr(III) have shown that the Mn(IV) phase oxidizes the highest amount of Cr(III) (Landrot et al. 2012). Manceau and Charlet (1992) and Landrot et al. (2012), observed that Cr(III) was tightly sorbed as an inner-sphere complex to Mn(IV) in Cr(III)-reacted MnO₂ analysed by EXAFS. Manganese hydroxides were not found to be a major constituent of the urban particulate matter in the Salford Quays sediment (mean 0.75% MnO in Fe-rich glasses; mean 0.37% MnO in RDS). However, these relatively low quantities of Mn can still make a significant difference to sorption behaviour (Jenne 1968) and the oxidation of Cr(III) to Cr(VI) by Mn oxides cannot be ruled out in urban aquatic sediment sinks.

Oxic conditions are not usual in sedimentary basins such as the Salford Quays due to limited water column mixing and high organic matter loading that maintains a high sediment oxygen demand. However, oxidation of canal, reservoir and harbour sediments can occur in response to dredging, flooding and bioturbation, leading to the phase transfer of some metals to more bioavailable species (Calmano et al. 1993; Zoumis et al. 2001). In the Salford Quays, Helixor pumps have been employed to oxygenate water in an effort to improve water quality and promote immobilization of cationic metals as hydroxides. Chromium(III) is still thermodynamically favourable even under mildly oxidising conditions (Martello et al. 2007), but it is possible that the introduction of oxygen into the water column may promote oxidation of surface sediments leading to the oxidation of Cr(III) to Cr(VI). This could only occur, however, at Eh greater than 0.7 volts (Takeno 2005). Enhanced Cr(VI) production has been reported previously in surface sediments of seasonally anoxic lakes (Achterberg and van den Berg 1997). However, in field experiments, Bloomfield and Pruden (1980) found both oxic and anoxic soil conditions increased the reduction of Cr(VI). Importantly, these experiments considered a typical soil pH of between 4 and 7, with Cr(VI) reduction being most efficient at pH <5. While Eh is an important

The most favourable environment for the formation of Cr(VI) species is Eh >0.5 volts and pH >8 (Takeno 2005). The typical pH range for Salford Quays sediment is 6.6 – 7.6, and although Eh has not been measured, predominant anoxic conditions are

control on Cr speciation and mobility in sediment systems, Cr(VI) can only exist in

both an oxic and high pH environment.

inferred from the pore water chemistry (Taylor and Boult 2007). Therefore, future 415 1 large-scale oxidation of Cr(III) to Cr(VI) is unlikely to occur in the Salford Quays 416 2 417 sediment. However, this may not be the case in other Cr-contaminated urban water 4 5 418 bodies and careful investigation of the environmental processes that might drive Cr 7 transformation is needed in order to comprehensively evaluate environmental risk. 419 The formation of soluble Cr(III) species due to the dissolution of Cr(III) minerals and 9 420 10 11 421 adsorbed species is the most likely mechanism by which Cr may mobilise from the 12 sediments. The solubility of chromium hydroxide [Cr(OH)3] is low between pH 6 and 422 13 14 423 12 and under reducing and mildly oxic conditions (Takeno 2005). As long as anoxic 15 16 424 conditions remain, Cr-bearing Fe oxides may also exist as insoluble sulphide 17 18 425 minerals or, more likely, incorporated into the phosphate mineral vivianite. However, 19 most Cr in the aquatic sediment was found to be associated with glass grains. 20 426 21 22 427 Furnace-derived glasses in contaminated soils and sediments are known to be prone 23 428 to chemical dissolution at sub-neutral pH due to organic acid generation as part of 24 25 429 early sediment diagenesis (Lottermoser 2002; Parsons et al. 2001). Taylor and Boult 26 27 430 (2007) found evidence from petrographic observations of chemical dissolution 28 29 431 occurring in Fe-rich glass grains and associated contaminant metal (Zn) release. 30 31 432 However, Cr concentrations in pore waters were not measured so it remains 32 33 433 unknown as to whether chemical dissolution may affect the cycling of Cr in urban 34 434 aquatic sediment sinks. Evidence from the chemical extractions performed in the 35 36 present study suggests Cr(III) has limited mobility and is not easily leached 435 37 38 436 compared to other trace and toxic metals. However, the timeframe of exposure to 39 low pH may be an important factor. Aqueous Cr species (e.g. Cr²⁺, Cr³⁺) can 40 437 41 42 438 generally only exist at pH below 4 and while such low pH levels can occur in acidic 43 soils, they are rarely encountered in sediments. Therefore, the release of organic 439 44 45 440 acids during early diagenetic organic matter oxidation may not impact upon glass 46 47 solubility and Cr mobility. However, it must be acknowledged that the presence of 441 48 49 glass slag phases as major hosts of Cr is not reflected in grain-specific sequential 442 50 51 443 chemical extraction methodologies (including BCR). 52 53 444

5. Conclusions

545556 445

57

61 62

63 64 65

58 446 59 60 447 This study has provided important speciation and geochemical information that may have consequences for the long-term cycling of Cr in urban environments.

42 471

45 472

47 473 48 474

52 476

 urban environments.

Acknowledgements We thank Andy Beard for assistance with electron microprobe analysis, Tina Geraki for help with XANES data acquisition at Diamond and James Rothwell for help with ICP-MS analysis of digested glass grains. We thank Diamond Light Source for access to beamline I18 (proposal SP3312) that contributed to the results presented here.

Chromium has been found to exist primarily in two major grain types in urban

particulate matter from the major urban conurbation of Manchester, UK. Chromium is

mainly associated with Fe oxides and industrial glass grains in urban aquatic

sediment. XANES analysis suggests this Cr exists primarily as the relatively non-

toxic Cr(III) species. The predominant anoxic and neutral pH of the Salford Quays

sediments suggests that this Cr(III) may be stable as long as these environmental

conditions are maintained. While oxidation of the sediments may occur under a

variety of scenarios, it is unlikely that sediment pH can be maintained at a high

enough level, in conjunction with oxic conditions, to mobilise Cr(III) as more soluble

and toxic Cr(VI). Of course, this may not be the case in other urban aquatic sediment

sinks that exhibit different environmental conditions to the Salford Quays. Aside from

the issue of speciation, geochemical analyses have shown that most Cr is

incorporated within the crystalline structure of industrial glass grains in the aquatic

sediment and therefore exhibits limited environmental mobility in comparison to other

trace metals. These glass grains may be prone to chemical dissolution at low pH;

however, it is unlikely that sediment pH can reach a low enough level to mobilise

aqueous Cr species. Industrial glass grains are a major component of urban

sediment worldwide suggesting most Cr within the urban sediment cascade may be

resistant to environmental processes that could mobilise more bioavailable forms.

Future research should, through experiments and geochemical modelling, address

this potential mobility under a variety of environmental scenarios. These data would

facilitate the development of environmental risk models for Cr mobility and cycling in

477 56

1	478	References
2	479	Achterberg EP, van den Berg CMG (1997) Chemical speciation of chromium and
3 4	480	nickel in the western Mediterranean Deep-Sea Res Pt li 44:693-720. doi:
5 6	481	10.1016/S0967-0645(96)00086-0
7 8	482	Anderson RA (1989) Essentiality of Chromium in Humans. Sci Total Environ 86:75-
9	483	81. Doi 10.1016/0048-9697(89)90196-4
11	484	Apte AD, Tare V, Bose P (2006) Extent of oxidation of Cr(III) to Cr(VI) under various
	485	conditions pertaining to natural environment. J Hazard Mater 128:164-174
14 15	486	doi:10.1016/j.jhazmat.2005.07.057
16 17	487	Barrett JES, Taylor KG, Hudson-Edwards KA, Charnock JM (2010) Solid-Phase
18 19	488	Speciation of Pb in Urban Road Dust Sediment: A XANES and EXAFS Study.
20 21	489	Environ Sci Technol 44:2940-2946 doi:10.1021/es903737k
22	490	Barrett JES, Taylor KG, Hudson-Edwards KA, Charnock JM (2011) Solid-phase
	491	speciation of Zn in road dust sediment. Mineral Mag 75:2611-2629
25 26	492	doi:10.1180/minmag.2011.075.5.2611
27 28	493	Berry AJ, O'Neill HSC (2004) A XANES determination of the oxidation state of
29 30	494	chromium in silicate glasses. Am Mineral 89:790-798
	495	Bloomfield C, Pruden G (1980) The behaviour of Cr(VI) in soil under aerobic and
33	496	anaerobic conditions. Environ Pollut Series A, Ecological and Biological
	497	23:103-114
36 37	498	Broadway A et al (2010) Determination of the bioaccessibility of chromium in
38 39	499	Glasgow soil and the implications for human health risk assessment. Sci Total
40 41	500	Environ 409:267-277
42 43	501	Burke IT, Mayes WM, Peacock CL, Brown AP, Jarvis AP, Gruiz K (2012) Speciation
44	502	of Arsenic, Chromium, and Vanadium in Red Mud Samples from the Ajka Spill
	503	Site, Hungary. Environ Sci Technol 46:3085-3092 doi:10.1021/es3003475
47 48	504	Butler BA (2009) Effect of pH, ionic strength, dissolved organic carbon, time, and
49 50	505	particle size on metals release from mine drainage impacted streambed
51 52	506	sediments. Water Res 43:1392-1402
	507	Calmano W, Hong J, Forstner U (1993) Binding and mobilisation of heavy metals in
	508	contaminated sediments affected by pH and redox potential. Water Sci
57	509	Technol 28:223-235
58 59		
60 61		
62 63		16
64 65		

-	510	Charlet L, Manceau A (1992) Insitu Characterization of Heavy-Metal Surface-
1 2	511	Reactions - the Chromium Case. Int J Environ an Ch 46:97-108 Doi
3 4	512	10.1080/03067319208027001
5 6	513	Chaurand P et al (2007) Environmental impacts of steel slag reused in road
7	514	construction: A crystallographic and molecular (XANES) approach. J Hazard
9	515	Mater 139:537-542 doi:10.1016/j.jhazmat.2006.02.060
10 11		Chaurand P, Rose J, Domas J, Bottero JY (2006) Speciation of Cr and V within BOF
12 13	517	steel slag reused in road constructions. J Geochem Explor 88:10-14
14 15	518	doi:10.1016/j.gexplo.2005.08.006
16 17	519	Chen LX, Zhang XY, Lockard JV, Stickrath AB, Attenkofer K, Jennings G, Liu DJ
18 19	520	(2010) Excited-state molecular structures captured by X-ray transient
20	521	absorption spectroscopy: a decade and beyond. Acta Crystallogr A 66:240-
21 22	522	251 doi:10.1107/S0108767309051496
23 24	523	Farges F (2009) Chromium speciation in oxide-type compounds: application to
25 26	524	minerals, gems, aqueous solutions and silicate glasses. Phys Chem Miner
27 28	525	36:463-481 doi:10.1007/s00269-009-0293-3
29 30	526	Fendorf SE, Zasoski RJ (1992) Chromium(Iii) Oxidation by Delta-Mno2 .1.
31	527	Characterization. Environ Sci Technol 26:79-85. doi 10.1021/es00025a006
32 33	528	Frommer J, Nachtegaal M, Czekaj I, Weng TC, Kretzschmar R (2009) X-ray
34 35	529	Absorption and Emission Spectroscopy of Cr-III (Hydr)Oxides: Analysis of the
36 37	530	K-Pre-Edge Region. J Phys Chem A 113:12171-12178.
38 39	531	doi:10.1021/jp902604p
40 41	532	Hansel CM, Wielinga BW, Fendorf SR (2003) Structural and compositional evolution
42	533	of Cr/Fe solids after indirect chromate reduction by dissimilatory iron-reducing
43 44	534	bacteria. Geochimica Et Cosmochimica Acta 67:401-412. doi:Pii S0016-
45 46	535	7037(00)01081-5. Doi 10.1016/S0016-7037(02)01081-5
47 48	536	Huggins FE, Najih M, Huffman GP (1999) Direct speciation of chromium in coal
49 50	537	combustion by-products by X-ray absorption fine-structure spectroscopy. Fuel
	538	78:233-242. Doi 10.1016/S0016-2361(98)00142-2
53	539	Huggins FE, Shah N, Huffman GP, Kolker A, Crowley S, Palmer CA, Finkelman RB
54 55	540	(2000) Mode of occurrence of chromium in four US coals. Fuel Process
56 57	541	Technol 63:79-92. Doi 10.1016/S0378-3820(99)00090-9
58 59	542	James BR (2002) Chemical transformation of chromium in soils relevance to
60 61	543	mobility, bio-availability and remediation The Chromium File 8
62		17
63 64		
65		

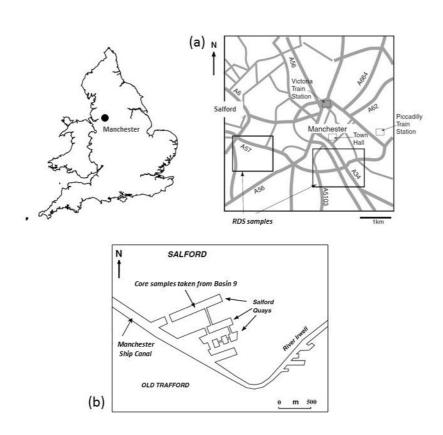
	544	Jenne EA (1968) Controls on Mn, Fe, Co, Ni, Cu, and Zn concentrations in soils and
	545	water: the significant role of hydrous Mn and Fe oxides. In: Baker RA (ed)
3 4	546	Trace Inorganics in Water. Advances in Chemistry Series. American Chemical
5 6	547	Society, Washington, pp 337-387
7	548	Kazakis N, Kantiranis N, Voudouris KS, Mitrakas M, Kaprara E, Pavlou A (2015)
9	549	Geogenic Cr oxidation on the surface of mafic minerals and the
	550	hydrogeological conditions influencing hexavalent chromium concentrations in
12 13	551	groundwater. Sci Total Environ 514:224-238.
14 15	552	doi:10.1016/j.scitotenv.2015.01.080
16 17	553	Kida A, Sakai S (2001) Metallic-phase lead in slag of municipal solid waste
18 19	554	incineration ash and leaching characteristics. Waste Manage 3:66-72
20	555	Knott NA, Aulbury JP, Brown TH, Johnston EL (2009) Contemporary ecological
	556	threats from historical pollution sources: impacts of large-scale resuspension
23 24	557	of contaminated sediments on sessile invertebrate recruitment. J Appl Eco
25 26	558	46:770-781
27 28	559	Kotas J, Stasicka Z (2000) Chromium occurrence in the environment and methods of
	560	its speciation. Environ Pollut 107:263-283 doi:Doi 10.1016/S0269-
31	561	7491(99)00168-2
	562	Landrot G, Tappero R, Webb SM, Sparks DL (2012) Arsenic and chromium
34 35	563	speciation in an urban contaminated soil. Chemosphere 88:1196-1201
36 37	564	doi:10.1016/j.chemosphere.2012.03.069
38 39	565	Lind BB, Fallman AM, Larsson LB (2001) Environmental impact of ferrochrome slag
	566	in road construction. Waste Manage 21:255-264 doi:Doi 10.1016/S0956-
42	567	053x(00)00098-2
	568	Lottermoser B (2002) Exposure assessment of naturally metal enriched topsoils,
45 46	569	Port Macquarie, Australia. Environ Geochem Health 24:183-190 doi:Do
47 48	570	10.1023/A:1016056615002
49 50	571	Manceau A, Charlet L (1992) X-Ray Absorption Spectroscopic Study of the Sorption
	572	of Cr(lii) at the Oxide Water Interface .1. Molecular Mechanism of Cr(lii)
53	573	Oxidation on Mn Oxides. J Colloid Interf Sci 148:425-442 doi:Do
54 55	574	10.1016/0021-9797(92)90181-K
56 57	575	Manceau A, Marcus MA, Tamura N (2002) Quantitative speciation of heavy metals in
58 59	576	soils and sediments by synchrotron X-ray techniques. Rev Mineral Geochem
60 61	577	49:341-428 doi:DOI 10.2138/gsrmg.49.1.341
62 63		18
64 65		
UD		

	578	Martello L, Fuchsman P, Sorensen M, Magar V, Wenning RJ (2007) Chromium
1	579	geochemistry and bioaccumulation in sediments from the Lower Hackensack
2	580	River, New Jersey. Arc Environ Contam Toxicol 53:337-350
4 5		doi:10.1007/s00244-006-0164-6
6 7	581	
8	582	Nriagu JO, Nieboer E (eds) (1988) Chromium in the natural and human
9 10	583	environments. John Wiley, New York
11 12	584	Ohgami N, Yamanoshita O, Dinh Thang N, Nakano C, Wenting W, Ohnuma S, Kato
13 14	585	M (2015) Carcinogenic risk of chromium, copper and arsenic in CCA-treated
15	586	wood. Environ Pollut 206:456-460 doi:10.1016/j.envpol.2015.07.041
16 17	587	Owens PN, Walling DE, Leeks GJL (1999) Use of floodplain sediment cores to
18 19	588	investigate recent historical changes in overbank sedimentation rates and
20	589	sediment sources in the catchment of the River Ouse, Yorkshire, UK. Catena
21 22	590	36:21-47
23 24	591	Pantelouris A, Modrow H, Pantelouris M, Hormes J, Reinen D (2004) The influence
25 26	592	of coordination geometry and valency on the K-edge absorption near edge
27 28	593	spectra of selected chromium compounds. Chem Phys 300:13-22
29	594	doi:10.1016/j.jchemphys.2003.12.017
30 31	595	Parsons MB, Bird DK, Einaudi MT, Alpers CN (2001) Geochemical and mineralogical
32 33	596	controls on trace element release from the Penn Mine base-metal slag dump,
34 35	597	California. Appl Geochem 16:1567-1593
36 37	598	Quevauviller P, Rauret G, LopezSanchez JF, Rubio R, Ure A, Muntau H (1997)
38	599	Certification of trace metal extractable contents in a sediment reference
39 40	600	material (CRM 601) following a three-step sequential extraction procedure.
41 42	601	Sci Total Environ 205:223-234 doi:Doi 10.1016/S0048-9697(97)00205-2
43 44	602	Ravel B, Newville M (2005) ATHENA, ARTEMIS, HEPHAESTUS: data analysis for
45	603	X-ray absorption spectroscopy using IFEFFIT. Journal of Synchrotron
46 47	604	Radiation 12:537-541 doi:10.1107/S0909049505012719
48 49	605	
50 51		Reich J (2003) Slag from hazardous waste incineration: Reduction of heavy metal
52	606	leaching. Waste Manage Res 21:110-118
53 54	607	Robertson DJ, Taylor KG, Hoon SR (2003) Geochemical and mineral magnetic
55 56	608	characterisation of urban sediment particulates, Manchester, UK. Appl
57 58	609	Geochem 18:269-282 Doi 10.1016/S0883-2927(02)00125-7
59		
60 61		

63 64 65

- Saffarzadeh A, Shimaoka T, Motomura Y, Watanabe K (2009) Characterization study of heavy metal-bearing phases in MSW slag. J Hazard Mater 164:829-834 doi:10.1016/j.jhazmat.2008.08.093
- Stern AH (2010) A quantitative assessment of the carcinogenicity of hexavalent chromium by the oral route and its relevance to human exposure. Environ Res 110:798-807 doi:10.1016/j.envres.2010.08.002
- Swietlik R, Molik A, Molenda M, Trojanowska M, Siwiec J (2011) Chromium(III/VI) speciation in urban aerosol. Atmos Environ 45:1364-1368 doi:10.1016/j.atmosenv.2010.12.001
- Takeno N (2005) Atlas of Eh-pH diagrams. Intercomparison of thermodynamic databases. National Institute of Advanced Industrial Science and Technology
- Tang YZ, Webb SM, Estes ER, Hansel CM (2014) Chromium(III) oxidation by biogenic manganese oxides with varying structural ripening. Environ Sci-Proc Imp 16:2127-2136 doi:10.1039/c4em00077c
- Taylor KG, Boult S (2007) The role of grain dissolution and diagenetic mineral precipitation in the cycling of metals and phosphorus: A study of a contaminated urban freshwater sediment. Appl Geochem 22:1344-1358 doi:10.1016/j.apgeochem.2007.01.008
- Taylor KG, Owens PN (2009) Sediments in urban river basins: a review of sediment-contaminant dynamics in an environmental system conditioned by human activities. J Soils Sediments 9:281-303 doi:10.1007/s11368-009-0103-z
- Taylor KG, Robertson DJ (2009) Electron microbeam analysis of urban roaddeposited sediment, Manchester, UK: Improved source discrimination and metal speciation assessment. Appl Geochem 24:1261-1269 doi:10.1016/j.apgeochem.2009.03.011
- Tenderholt A, Hedman B, Hodgson KO (2007) PySpline: A modern, cross-platform program for the processing of raw averaged XAS edge and EXAFS data X-Ray Absorption Fine Structure-XAFS13 882:105-107
- Valerio F, Brescianini C, Mazzucotelli A, Frache R (1988) Seasonal-Variation of Thallium, Lead, and Chromium Concentrations in Airborne Particulate Matter Collected in an Urban Area. Sci Total Environ 71:501-509 doi: 10.1016/0048-9697(88)90224-0

	642	Wei M et al. (2007) Interaction between uranium and humic acid (I): Adsorption
1 2	643	behaviors of U(VI) in soil humic acids. Nucl Sci Tech 18:287-293 doi:
3 4	644	10.1016/S1001-8042(07)60063-3
5 6	645	Werner ML, Nico PS, Marcus MA, Anastasio C (2007) Use of micro-XANES to
7 8	646	speciate chromium in airborne fine particles in the Sacramento Valley.
9	647	Environ Sci Technol 41:4919-4924 doi:10.1021/es070430q
11	648	Xia K, Mehadi A, Taylor RW, Bleam WF (1997) X-ray absorption and electron
12	649	paramagnetic resonance studies of Cu(II) sorbed to silica: Surface-induced
14 15	650	precipitation at low surface coverages. J Colloid Interf Sci 185:252-257
16 17	651	doi:DOI 10.1006/jcis.1996.4590
18 19	652	Yu XZ, Gu JD, Xing LQ (2008) Differences in uptake and translocation of hexavalent
20 21	653	and trivalent chromium by two species of willows. Ecotoxicology 17:747-755
22 23	654	doi:10.1007/s10646-008-0224-y
24 25	655	Zoumis T, Schmidt A, Grigorova L, Calmano W (2001) Contaminants in sediments:
26	656	remobilisation and demobilisation. Sci Total Environ 226:195-202
27 28	657	
29 30	658	
31 32		
33 34		
35 36		
37 38		
39 40		
41 42		
43		
45		
46 47		
48 49		
50 51		
52 53		
54 55		
56 57		
58 59		
60		
61 62		21
63 64		
65		



664

 42 665

Figure 1. Location of Manchester showing (a) RDS sampling sites in Manchester city centre and (b) aquatic sediment sampling site in the Salford Quays.


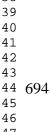


Figure 2. Scanning electron microscope photomicrographs of Cr-bearing grains from RDS sample. Scale bar in each photomicrograph is 100 µm. Grains (a), (b), (e) and (f) are Crbearing Fe oxides, grain (c) is a mixed Cr-bearing Fe-Al silicate and Cr-bearing Fe-Mgsilicate, and grain (d) is a Cr-bearing Fe silicate.







59 700

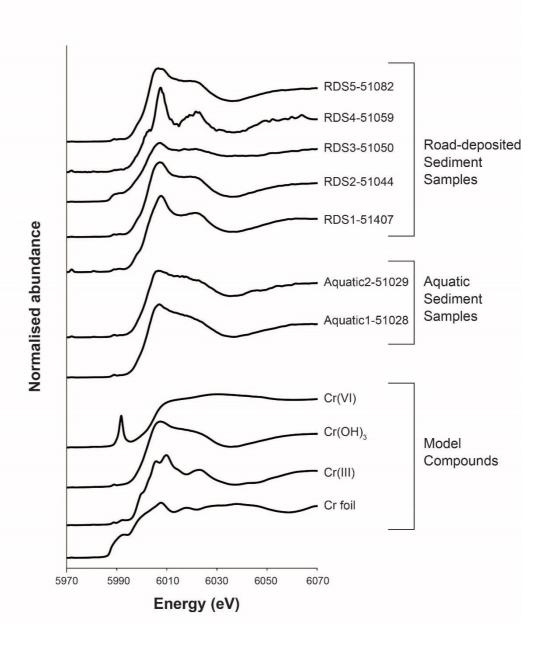
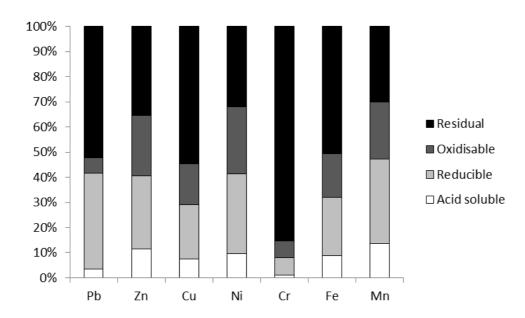


Figure 3. Representative Cr K-edge XANES spectra for sediment particulates and Cr K-edge XANES spectra for model compounds. Note the dominance of Cr(III) and only small amounts of Cr(VI) in aquatic sediment particulates.



б

26 705

21 702

Figure 4. Mean sequential extraction and residual Pb, Zn, Cu, Ni, Cr, Fe and Mn concentrations (n = 3) from glass grains. Results are shown as percentages associated with each phase.

Table 1. Mean elemental composition of glass grains in aquatic sediment and RDS determined by electron microprobe analysis.

	•	•	· ·	•			•	•	•	
	SiO ₂ (wt. %)	TiO ₂ (wt. %)	Al ₂ O ₃ (wt. %)	MgO (wt. %)	CaO (wt. %)	MnO (wt. %)	FeO^ or Fe ₂ O ₃ * (wt. %)	Na ₂ O (wt. %)	K ₂ O (wt. %)	Cr (ppm)
Salford Quays aquatic so	ediment									
Fe-rich glasses (n=15)	27.2 ± 2.8	0.32 ± 0.07	7.93 ± 0.90	5.09 ± 0.43	6.20 ± 1.9	0.75 ± 0.15	38.5^ ± 5.4	0.71 ± 0.17	0.37 ± 0.03	347 ± 340
Dark inclusions in Ferich glasses (n=6)	2.00 ± 2.3	0.18 ± 0.07	39.6 ± 5.2	5.37 ± 1.5	0.37 ±0.45	0.29 ± 0.08	23.1 [^] ± 2.5	0.54 ± 0.14	0.02 ± 0.02	69,800 ± 38,000
Fe-poor glasses (n=10)	46.0 ± 2.2	1.04 ± 0.14	26.7 ± 2.5	2.20 ± 0.38	7.37 ± 3.2	0.13 ± 0.03	9.15 [^] ± 2.6	0.98 ± 0.33	3.29 ±0.42	226 ± 100
Manchester road-deposi	ted sediment									
Grain 1 (n=5)	3.18 ± 1.7	0.00 ± 0.0	0.05 ± 0.04	0.02 ± 0.01	0.54 ± 0.29	0.39 ± 0.14	92.9* ± 1.9	0.58 ± 0.10	0.04 ± 0.03	119 ± 61
Grain 2 (n=5)	4.01 ± 4.8	0.00 ± 0.0	0.03 ± 0.03	0.11 ± 0.19	0.61 ± 0.55	0.75 ± 0.33	90.3* ± 7.2	1.00 ± 0.68	0.15 ± 0.20	1420 ± 1500
Grain 3 (n=5)	34.1 ± 1.1	0.24 ± 0.01	3.33 ± 0.02	0.76 ± 0.03	2.24 ± 0.02	0.04 ± 0.02	58.4* ± 0.61	0.87 ± 0.05	0.81 ± 0.03	312 ± 64
Grain 4 (n=5)	0.13 ± 0.08	0.00 ± 0.01	0.01 ± 0.02	0.01 ± 0.01	0.00 ± 0.00	0.10 ± 0.15	149" ± 2.8	0.06 ± 0.06	0.00 ± 0.00	500 ± 730

Grain 5 (n=5)	0.09 ± 0.10	0.01 ± 0.02	0.05 ± 0.03	0.01 ± 0.01	0.13 ± 0.04	0.15 ± 0.09	98.1* ± 0.79	0.09 ± 0.03	0.01 ± 0.01	54 ± 52
Grain 6 (n=5)	35.0	0.36	28.0	5.71	8.16	0.78	15.2*	0.29	3.90	146
	± 20	± 0.34	± 14	± 6.6	± 5.5	± 0.62	± 8.0	± 0.19	± 2.3	± 170

[&]quot;The total of 149 wt. % is too high for Fe₂O₃, so we assume that this is iron metal (Fe).

49 732

Table 2. Mean concentrations ($\mu g g^{-1}$) of metals in industrial glass particles from Salford Quays sediment (n = 3). Results are shown for pseudototal metals and each geochemical phase of the sequential extraction.

	Pb	Zn	Cu	Ni	Cr	Fe	Mn
Acid-soluble	71 ±18	1570 ±60	512 ±21	86 ±5	2.68 ±0.08	10500 ±340	275 ±14
Reducible	807 ±109	4000 ±80	1500 ±59	284 ± 9	18.1 ±0.51	27700 ±260	675 ±13
Oxidisable	130 ±41	3290 ±116	1130 ±43	241 ±8	17.57 ±1.72	20800 ±530	459 ±17
Residual	1100 ±77	4870 ±103	3800 ±112	285 ±51	221 ±15	60800 ±1200	609 ±67
Pseudo-total	2110 ±183	13700 ±214	6950 ±109	897 ±64	259 ±13	120000 ±1300	2020 ±99
EA TEL guidelines*	35	123	36.5	18	137.3	-	-

^{*} Environment Agency of England and Wales draft Threshold Effect Level (TEL) guidelines (µg g⁻¹) for total metals in freshwater sediments (Environment Agency, 2008).

Table 3: Energy values of pre-edge resonances, shoulder, absorption edge, edge crest and multi-resonance structures in XANES spectra at chromium *K*-edge for model compounds and environmental samples (values reported on eV).

734 25

²⁶ 735

Sample	5	Speciation	Pre-edge res	sonances(s)	Shoulder	Edge position	Edge	crest		Multi-scatt	ering resona	ince (MSR)	
	Z	Symmetry											
Cr Foil	0	Cubic				5989.24	5992.71		6007.64	6018.06	6030.56	6037.85	6070.14
Cr (III) (Cr ₂ O _{3 syn)}	III	Oh (distorted)	5988.54	5992.36		6002.43	6005.56	6009.72	6022.92	6042.71	6068.06		
Cr(OH) ₃	III	Oh (~regular)	5988.89			6001.74	6007.29		6021.88	6072.22			
$\begin{array}{c} Cr(VI) \\ (K_2Cr_2O_{7\;syn)} \end{array}$	VI	Td	5991.67			6005.56	6011.81		6029.51				
	ics 1-5 ics 2-5		5988.89 5988.54	5990.97 5991.32		6001.74 6001.39	6006.94 6006.50		6019.44 6018.06	6072.22 6070.86			
RDS RDS RDS	1 - 51 2 - 51 3 - 51 4 - 51 5 - 51	044 050 059	5988.54 5988.89 5989.24 5988.89	5991.32 5991.32 5991.67 5991.67	5998.61 5990.28 6003.13	6002.08 6001.04 6000.34	6007.64 6006.94 6007.29 6007.64 6006.60		6021.53 6020.49 6021.85 6021.53 6021.18	6060.70 6071.18 6076.39 6063.88 6072.22			