

LJMU Research Online

Abdel-Wahed, T and Al Nageim, H

Investigating the effects of cement and cement kiln dust as a filler on the mechanical properties of cold bituminous emulsion mixtures

http://researchonline.ljmu.ac.uk/id/eprint/12977/

Article

Citation (please note it is advisable to refer to the publisher's version if you intend to cite from this work)

Abdel-Wahed, T and Al Nageim, H (2016) Investigating the effects of cement and cement kiln dust as a filler on the mechanical properties of cold bituminous emulsion mixtures. International Journal of Civil Engineering and Technology. 7 (1). pp. 441-453. ISSN 0976-6308

LJMU has developed LJMU Research Online for users to access the research output of the University more effectively. Copyright © and Moral Rights for the papers on this site are retained by the individual authors and/or other copyright owners. Users may download and/or print one copy of any article(s) in LJMU Research Online to facilitate their private study or for non-commercial research. You may not engage in further distribution of the material or use it for any profit-making activities or any commercial gain.

The version presented here may differ from the published version or from the version of the record. Please see the repository URL above for details on accessing the published version and note that access may require a subscription.

For more information please contact researchonline@ljmu.ac.uk

http://researchonline.ljmu.ac.uk/

CEMENT AND CEMENT KILN DUST AS A FILLER ON THE MECHANICAL PROPERTIES OF COLD BITUMINOUS EMULSION MIXTURES Talaat Abdel-Wahed

Lecturer in the Civil Engineering Department, Faculty of Engineering, Sohag University, Egypt

Hassan Al Nageim Professor of Structural Engineering, School of the Built Environment, Liverpool John Moores University, Liverpool, UK

ABSTRACT

The application of cold mixes is lagging behind in the research field, which is quite obvious in a developing country. Furthermore, cold mixes have more economic and environmental advantages than hot mixes. This is the principal motivation for the present research, which aims to improve the mechanical properties of cold mix asphalt. Ordinary Portland cement (OPC) and cement kiln dust (CKD) were used as filler in cold bituminous emulsion mixtures (CBEMs) to compare the obtained results with those for CBEMs with conventional limestone. Indirect Tensile Stiffness Modulus (ITSM), fatigue, and resistance to rutting tests were used in the comparison. The experimental results showed that CBEMs with CKD and OPC had comparative mechanical properties to CBEMs with limestone and hot mix asphalt of the same grading and materials. Thus, this research introduces a new cold mix with CKD or OPC, which is able to meet more than the mechanical characteristics' requirements, reduce costs, and provide environmental benefits.

Key words: cold bituminous emulsion, cement kiln dust, SEM, ITSM, fatigue, resistance to rutting

1. INTRODUCTION

The maintenance and restoration of the country's roads is the most important challenge facing the countries governments especially developing countries. Worldwide, cold mix asphalt is used in pavement maintenance such as treatment of pavement surface and reinstatement work in roads with low traffic and in sidewalks (Read and White oak, 2003). It is produced at ambient temperatures from bituminous material. Its initial cohesion is low and builds up gradually (Serfass et al., 2004). Cold mix asphalt is considered the most well-known type of CBEM. However, use of this type for structural layers is very restricted (Al Nageim et al., 2012). This may be

because it takes a long time to reach its full strength after paving has been completed. It may take from two months to two years, depending on the curing times and weather conditions. Furthermore, cold mixes are sensitive to rain when they have first been laid (Chavez et al., 2007).CBEMs could be a vital alternative to Hot Mix Asphalt (HMA) if their inferior characteristics could be improved. The purpose of this paper is to investigate the effect of cement and CKD as filler on the mechanical properties of cold mix asphalt. Accordingly, it might offer a new CBEM for use not only in maintenance but also as a structural pavement layer.

2. LITERATURE REVIEW

Environment pollution from gas and other emissions from the production of hot mix asphalt has induced researchers to investigate cold mix asphalt using bitumen emulsion or cold bituminous emulsion mixtures (Thanaya, 2003). Since the 1970s, the USA and France have been widely applying the CBEM technology for road pavements, and so have a great deal of experience of its performance. In recent years, European countries have used bitumen emulsions in asphalt. CBEMs have proved to be extremely beneficial for maintenance and manufacturing of roads (Lesueur & Potti, 2004). On the other hand, there are a few countries that do not seem to want to use this process.

Many trial shave been conducted to improve the mechanical properties of cold mix asphalt, including on fatigue resistance, permanent deformation and stiffness modulus. All these properties are affected by many factors, such as: the curing time, the void content in the mixture, the grade and characteristics of the base binder, the characteristics of the aggregate, and finally the additives (Needham, 1996; Thanaya, 2003).

Several additives have been tried to modify the cold mix properties. Most of the research works recommend addition of cement as it improves the mix properties, showing highly satisfactory performances (Terrel and Wang, 1971; Schmidt et al., 1973). Head (1974) indicated that the stability of the mix was affected significantly by the addition of 1% cement; it became about three times more stable than the untreated samples. In Japan, Uemura and Nakamori (1993) recommended using OPC in

emulsion mixtures. Oruc et al. (2007) stated that adding a large amount of Portland cement to the emulsified asphalt mixture meant that this could be used as one of the pavement layers. Thanaya et al. (2009) used rapid-setting cement to improve the mechanical performance of the suggested cold mixes. The modified mix accelerated the early strength gain and improved the creep resistance and stiffness. However, using cement alone is considered costly, because it is an expensive material; in addition, it has a considerable CO2 impact. Thus, other researchers have tried to use waste materials in improving cold mix properties. Asi and Assaad (2005) investigated the effect of fly ash on asphalt mixes in Jordan. They reported that using that waste material improved properties of the modified mixes, the resilient modulus and the dynamic creep. Al-Busaltan et al. (2012a, b) replaced the conventional mineral filler in CBEMs with waste material fly ash. The results showed high stiffness modulus and creep stiffness in comparison with the soft and hard HMA. Furthermore, the pozzolanic fly ash proved its validity when activated by the hydraulic fly ash and consequently further improvement was achieved. Al Nageim et al. (2012) used boiler fly ash residue (FA) with different percentages (0 - 5.5%) to improve the mechanical properties of CBEMs. Those results were compared with cold mix with OPC and HMA. The results indicated that using a cold mix with a high percentage of fly ash showed comparative mechanical properties to CBEMs with and without the addition of OPC or HMA. Al-Hdabi et al. (2014) compared the results obtained from traditional hot-rolled asphalt with newly developed cold-rolled asphalt containing waste bottom ash. Improvement in resistance to water sensitivity was recorded and a substantial upgrading of material. Al-Busaltan (2014) selected different waste materials to use as filler instead of OPC. The waste or by-product materials were crushed aggregate mineral filler (CMF), pulverised fuel ash (PFA), paper sludge ash (PSA), air pollution control (APC), ground granulated blast furnace slag (GGBFS), and biomass fly ash (BFA). Generally, the selected fillers increased the stiffness and porosity. However, PSA only showed significant improvement in the ITSM of the CBEMs compared with both HMA and CBEM containing OPC.

All the researchers indicated that four main benefits can be realised when using

the by-product materials in CBEMs, as follows (Al Nageim et al., 2012):

- The cementitious properties of the added by-product or waste material significantly enhance the mechanical properties.
- The waste material or by-product material used as cementitious materials improves the economic benefits.
- The rapid reaction of these materials with water during the hydration process reduces the curing time, and
- The environmental gains.

3. MATERIAL AND METHODS

3.1. Materials

Crushed granite aggregates were used in this study. As shown in Figure 1, the (AC14) gradation was used according to UK specifications to meet the wearing surfaces' requirements (BS EN 13108-1). The aggregates' physical properties are given in Table 1. In this research, OPC, CKD and conventional limestone were used as a filler to prepare the CBEMs. Slow-setting cationic bitumen emulsion (C60B3) was used. The properties of bitumen binder 100-150 and bituminous emulsion are given in Table 2.A hot mix asphalt with conventional limestone filler with the same materials and gradation was used to compare the ITSM test results. Figure 2 shows the images from the scanning electron microscopy (SEM) for the different types of filler used in this study. Overall, the particles for all types are angular in shape, with a small portion of irregularly shaped particles.

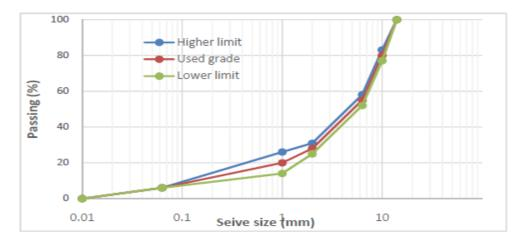



Figure 1 14C Close-graded surface course gradation

Table 1 The Physica	l Properties of the	he Aggregates
---------------------	---------------------	---------------

Properties	Bulk specific gravity	Apparent specific gravity	Water absorption
Coarse aggregate	2.77 gm/cm ³	2.80 gm/cm ³	0.61%
Fine aggregate	2.66 gm/cm ³	2.71 gm/cm ³	1.55 %

Table 2 The Properties of Bituminous Emulsion and Bitumen Binder

Bitumen emulsion (C60B3)		Bituminous binder 100-150	
Properties	Value	Properties	Value
Appearance	Black to dark brown liquid	Appearance	Black
Boiling Point °C	101	Penetration, 25 °C	142
Relative density at 15 °C g/ml	1.07	Softening point °C	43.1
Residue by distillation,%	60	Kinematic viscosity at 135°C	170
		Density at 25°C	1.00






Figure 2 Scan Electron Microscopy Photos of the Selected Fillers

4. EXPERIMENTAL SETUPS

At present, there is no universally accepted cold mix design procedure. Therefore, the method adopted by the Asphalt Institute was used to prepare the CBEM samples (the cold bituminous emulsion mixture was prepared using the Marshall Method (MS-14))(Asphalt Institute, 1989). Only one change was made during the test, by using the indirect tensile strength instead of the Marshall test. Hence, the initial residual

bitumen content according to the selected gradation was 10.5%, and the pre-wetting water content of the selected materials was 3% by visual judgement, as shown in Figure 3. Thus, the optimum bitumen emulsion was 13.5%. The optimum total liquid content at compaction that gave the highest density with the low porosity was 12.5% at residual bitumen content equal to6.2%, as shown in Figures 4 and 5 respectively.



Figure 3 Determination of Pre Wetting Content

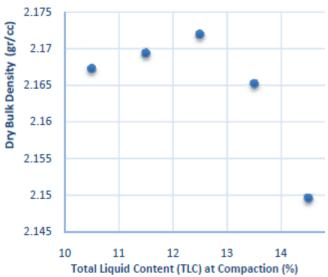


Figure 4 Determination of OTLC at Compaction on CBEMs

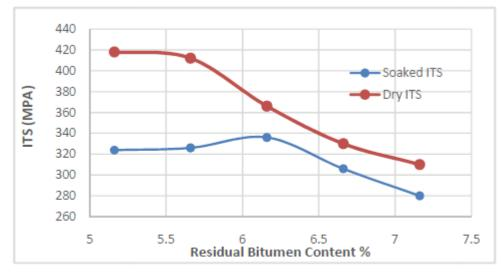


Figure 5. Determination of Optimum Residual Content

CBEM specimens were prepared using different filler types, i.e. CKD, OPC

conventional limestone mineral filler, mix specimens were mixed and compacted at lab temperature (20 -25 C^{0}). Two fundamental tests were used to identify the mechanical properties of the CBEMs, as

follows:

• Indirect Tensile Stiffness Modulus (ITSM): The test was conducted in accordance with BS EN 12697-26 (British Standard Institution, 2004).

• Fatigue resistance according to BS EN 12697 Standardization, 2012).

• Resistance to rutting in accordance with BS EN 12697-22 (European Committee for Standardization, 2003).

5. TESTING

5.1. Indirect Tensile Stiffness Modulus 13363

The Indirect Tensile Stiffness Modulus (ITSM) test is a non-destructive test used mainly to evaluate the stiffness modulus of hot mixes. ITSM at 20°C was used to evaluate the effects of the different fillers on stiffness modulus. The Cooper Research Technology HYD 25 testing apparatus was used, as shown in Figure6. The test conditions are shown in Table 3.




Figure 6 Cooper Research Technology HYD 25 Testing Apparatus

Item	Range
Test temperature	$20 \pm 0.5(^{\circ}C)$
Specimen thickness	$63 \pm 3(mm)$
Compaction Marshall	50 imes 2
Specimen diameter	100±3 mm
Specimen temp. conditioning	4h before testing
Rise time	$124 \pm 4 \text{ ms}$
Transient peak horizontal deformation	5 µm
Loading time	3–300 s
Poisson's ratio	0.35
No. of conditioning plus	10
No. of test plus	5

Table 3 Conditions of ITSM Test

5.2. Fatigue Resistance

Fatigue damage is caused by subjecting an asphalt layer to a high number of bending load repetitions. The four point bending test using Cooper technology is used to determine the fatigue life of materials under bending forces. The fatigue life is defined as the number of cycles where the stiffness is half the initial value (Pramesti et.al. 2013). The initial stiffness of the specimen will be determined automatically after the first 100 cycles of repeated loading. The specimen is a prismatic beam which is subjected to sinusoidal loading in either the controlled strain mode or stress mode. The tests were executed at a displacement-controlled temperature of 20 °C at a strain level designed to reach about 105 and 106 load repetitions (at 10 Hz) until the force required for the set displacement decreased to half its initial value. During testing, both graphical and tabular data were displayed on screen and test data were stored to disc in a Microsoft ExcelTM-compatible format, as shown in Figure 7. The test conditions are shown in Table 4.

Table 4 Four Point	Test conditions
--------------------	-----------------

Item	Range	
Force Transducer	±5kN	
Specimen Transducer Range	$\pm 1 \text{ mm}$	
Strain	150, 200 x106 m/m	
Frequency	10 Hz	
Test Frame Dimensions mm	440 x 190 x 570	
Specimen Dimensions mm	400 x 50 x 50	
Test temperature (°C)	20 ± 0.5	
Specimen temp. conditioning	14 day before testing	
Test end value	50%	



Figure 7 Cooper Four Point Apparatus.

5.3. Resistance to Rutting

To evaluate the rutting sensitivity of cold mixes with different additives, wheel-track tests are used. In this test, a rolling loaded wheel passes over a slab of material for several thousand cycles to induce material rutting under the loaded wheel. The relationship between number of cycles and corresponding rut depth is recorded (Bodinet al., 2009). At the same number of cycles, the rutting is noted, in order to make a comparative evaluation of different materials' resistance to rutting. An automatic wheel-tracking tester (HYCZ-5) is used to predict deformation in the asphaltic materials. Figure8 shows the wheel-tracking machine. The slabs were manufactured using a Cooper roller compactor, as shown in Figure 9. The slabs were 400x305x50 mm in dimension. The test conditions are shown in Table 4. The slab rut depth was measured at a temperature equal to 45 °C.



8(a) Before the test

8 (b) During the test

Figure 8 wheel tracking machine

6. RESULTS AND DISCUSSION

6.1. Indirect Tensile Stiffness Modulus

The 24specimens for each suggested filler were tested at different ages, 2, 7, 14 and 28 days, to evaluate the effect of OPC or CKD as alternatives to the limestone mineral filler (L.S) in CBEMs. The average value for each kind was represented as shown in Figure10. It is clearly shown that using OPC instead of the limestone filler in the CBEMs increased the stiffness modulus extensively. This improvement in stiffness modulus results is due to two reasons. Firstly, the hydration process of the hydraulic reaction of OPC generated a new binder besides the residue binder. Secondly, the OPC absorbed the trapped free water. Moreover, the stiffness modulus for different CBEMs increased significantly with increases to curing time. Furthermore, the replacement of limestone with CKD in the CBEMs considerably improves the stiffness modulus, especially within the early life of the mixtures, which equals five and six times the stiffness modulus for convention allimest one after 2 and 7 days respectively. The results are comparative with the HMA 142 penetration especially for CBEMs with OPC after 2 days and CKD after 7 days. These results prove that these mixes are suitable for heavy traffic. In contrast, the stiffness modulus of the

HMA was nearly constant with the curing time, which may be attributed to the hydration process.

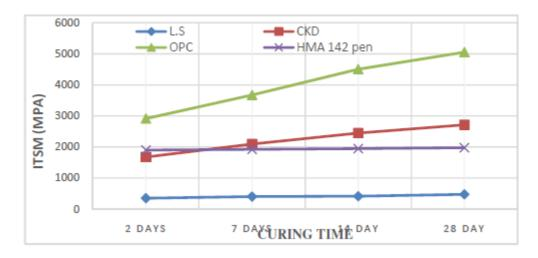


Figure 10 ITSM of HMA and CBEMs for L.S, CKD, and OPC

6.2. Fatigue Resistance

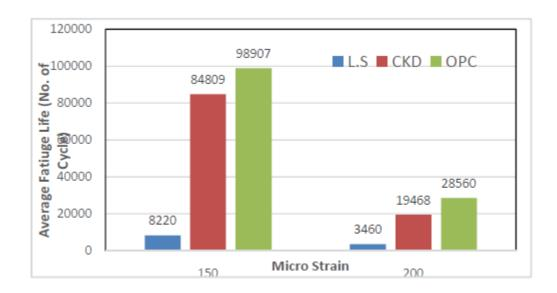
Fatigue tests were conducted according to BS EN 12697-24 at 10 Hz and at a temperature of 20 °C. Figure 11 shows the comparison between cold mix with the three types of filler for average fatigue life corresponding to 150 and 200 micro strains respectively. The results were well-matched with the stiffness results, which indicated a preference for the OPC and CKD over the limestone. Table 8 shows the fatigue relationships as developed for the different cold mix at strains ($150 - 200 \mu m/m$). The fatigue life relationship is defined as:

$$\log N_f = f_1 + \log \varepsilon E_1^{-f_2}$$

Where N_f is number of constant strain applications until the specimen reaches half its initial stiffness, ε is the applied strain (µm/m), f_1 , and f_2 are the regression constants, and E_1 is the elastic modulus of the asphalt layer.

In the formula shown in table 5, 'y' is log cycle and 'x' is the product of log micro strain by inverse of modulus of elasticity (log micro strain $\times E_1^{-1}$). The resulting coefficients of determination (R²) and significance of the F statistics reflect a

relatively high goodness-of-fit for the model and the significance of the model for use in prediction. This formula is compatible with most of the fatigue failure models which take the following form (Mathew et al., 2009):



$$N_f = f_1 \varepsilon^{-f_2} E_1^{-f_3}$$

Figure 11 Fatigue Life for Different Types of Filler at 150, and 200 Micro Strain

Filler Type	Micro	Formula	R ²	F	Sig.
	Strain				
Limestone	150-200	Y = 0.246 + 2.567	0.744	8140	0.000
		X			
CKD		Y = -0.325 + 3.301	0.80	11882	0.000
		x			
OPC		<i>Y</i> = -0.696+4.471	0.86	12453	0.000
		X			

Table 5 Fatigue Relationship for different filler types at 150 and 200 Micro Strain

6.3. Resistance to Rutting

The rut evolution at the central position of three CBEM slabs with different fillers as a function of the number of cycles is shown in Figure 12. This figure indicates that the rut depth under the wheel path evolves quickly with time for CBEMs with conventional limestone, which equalled 13.091 mm at the end of the test. However, the same trend of curves for CBEMs with OPC or CKD evolves very slowly. The rut depths at the end of the tests for CBEMs with OPC and CKD are 0.675 and 2.0 mm respectively. These results indicate that OPC and CKD obviously improve the mechanical properties in terms of resistance to rutting. Furthermore, the difference in

rut depth between OPC and CKD can be neglected comparing with rut depth of traditional limestone.

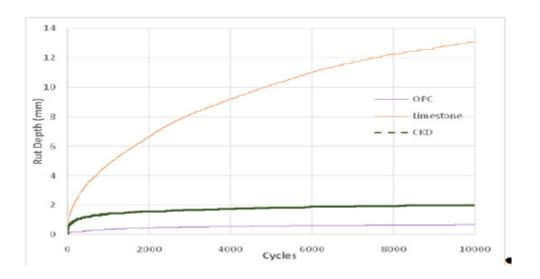


Figure 12 Slab Rut Depth Evolution for CBEMs with Different Filler Additives

7. CONCLUSION

This paper has made a comparison between different CBEMs with different fillers, conventional limestone, OPC, and CKD. The results echo the previous conclusions about OPC's positive effect on the mechanical properties of cold mixes. CKD is a by product material from the cement industry. Using CKD in the cold mix also improved the mechanical properties of the mix. Indirect tensile stiffness modulus and resistance to rutting were used in the comprison. The main conclusions from this study are:

- Cement kiln dust can be beneficial replacement for limestone mineral filler in CBEMs.
- New CBEMs with OPC or CKD have comparative mechanical properties to corresponding HMA made from the same materials and grading. This may be due to the shape of the OPC and CKD particles, as shown in the SEM images, which reduces the air voids and increases the level of inter locking among the particles. Furthermore, it may give more dense mixtures.
- The new CBEMs with OPC showed high strength early on in the process. Thus, it can be stated that the new paving mixtures are suitable for heavily trafficked roads in addition to low- and medium-trafficked roads.
- The new CBEMs with CKD also showed acceptable strength early on in the process. Therefore, it can be used to replace OPC or limestone in CBEMs, which will be cost effective, and environmentally friendly.
- The replacement of conventional mineral filler with OPC or CKD significantly improved the mechanical properties of CBEMs in terms of stiffness modulus and rut depth. However, more investigation is required concerning the best composition and percentage of the mix in relation to OPC and CKD or OPC and limestone. Therefore, the authors will further address the subject in order to publish another paper.

ACKNOWLEDGEMENTS

The authors wish to thank Science Technology and Development Fund (STDF) and the British Council in Egypt for providing funds for the completion of this research project. In addition, thanks are given to all members of Liverpool John Moores University for their help and support in this research project.

REFERENCE

[1] Al Nageim, H., Al-Busaltan, S., William, A., and George, S. (2012), "A comparative study for improving the mechanical properties of cold bituminous emulsion mixtures with cement and waste materials", *Construction and Building Materials*, Vol. 36, pp. 743–748.

[2] Al-Busaltan, S. (2014), "Investigating filler characteristics in upgrading cold bituminous emulsion mixtures", *The International Journal of Pavement Engineering and Asphalt Technology*, Vol. 15, Issue: 2, pp.54-71

[3] AL-Busaltan, S., AL Nageim, H., Atherton, W. and Sharples, G. (2012a.), "Green Bituminous Asphalt relevant for highway and airfield pavement", *Construction and Building Materials*, Vol. 31, pp. 243-250.

[4] AL-Busaltan, S., AL Nageim, H., Atherton, W. and Sharples, G. (2012b.), "Mechanical Properties of an Upgrading Cold-Mix Asphalt Using Waste Materials", *Journal of Materials in Civil Engineering*, Vol. 24, pp. 1484-1491.

[5] Al-Hdabi, A., Al Nageim, H., Ruddock, F., Secton, L., (2014), "Laboratory studies to investigate the properties of novel cold-rolled asphalt containing cement and waste bottom ash", *Journal of Road Materials and Pavement Design*, Vol 15, Issue 1, pp. 78-89.

[6] Asi, I., and Assaad, A. (2005), "Effect of Jordanian oil shale fly ash on asphalt mixes", *Journal of Materials in Civil Engineering (ASCE)*, Vol. 17, pp. 553 – 559.

[7] Asphalt Institute Manual Series No.14 (MS-14) (1989), "Asphalt cold mix manual (Third Edition)", Maryland, KY 40512-4052, USA.

[8] Bodin, D., Grenfell, J., Collop A., (2009), "Comparison of Small and Large Scale Wheel Tracking Devices", *Journal of Road Materials and Pavement Design*, Vol. 10, Supplement 1, pp. 295-325.

[9] British Standard Institution, (2003), "BS EN 1267-23 bituminous mixtures-test methods for hot mix asphalt-Part 23: determination of the indirect tensile strength of bituminous specimens", London, UK.

[10] British Standard Institution, (2015), "BS EN 13108-1 Bituminous mixtures – Material specifications", London, UK.

[11] Chavez-Valencia, L. E., Alonso, E., Manzano, A., Perez, J., Contreras, M. E. and Signoret, C. (2007), "Improving the Compressive Strengths of Cold-mix Asphalt

using Asphalt Emulsion Modified by Polyvinyl Acetate", *Construction and Building Materials*, Vol. 21, pp. 583–589.

[12] *European Committee for Standardization*, (2012), "BS EN 12697: part 24, Bituminous mixtures-Test methods for hot mix asphalt- Part 24: Resistance to fatigue", London, UK: British Standard Institution.

[13] European Committee for Standardization, (2003), "BS EN 12697: Part 22, Bituminous mixtures -Test methods for hot mix asphalt - Wheel tracking test methods for hot mix asphalt", London, UK: British Standard Institution.

[14] Head, R.W. (1974), "An Informal Report of Cold Mix Research Using Emulsified Asphalt as a Binder", *Association of Asphalt Paving Technologists Proceeding*.

[15] Lesueur, D., & Potti, J. (2004), "Cold mix design: a rational approach based on the current understanding of the breaking of bituminous emulsions", *Journal of Road Materials and Pavement Design*, Vol 5, Issue 1, pp. 65-87.

[16] Mathew, T., Krishna, R. (2009), "Introduction to transportation engineering. Press; *National Programme on Technology Enhanced Learning*, India, chapter 27, pp. 27.1–8

[17] Needham, D. (1996), "Developments in Bitumen Emulsion Mixtures for Roads", Ph. D thesis, University of Nottingham.

[18] Oruc, S., Celik, F. and Akpinar, M. (2007), "Effect of Cement on Emulsified Asphalt Mixtures", *Journal of Materials Engineering and Performance (ASM International)*, Vol. 16(5), pp. 578-583.

[19] Pramesti, F.P., Molenaar, A., van de Ven, M. (2013), "The Prediction of Fatigue Life Based on Four Point Bending Test", *Journal of Procedia Engineering*, Vol. 54, pp. 851–862.

[20] Read, J. and Whiteoak, D. (2003), the shell bitumen handbook. In: S.U.O. products, editor. Heron Quay. London: Thomas Telford Publishing.

[21] Schmidt, R., Santucci, L. and Coyne, L. (1973), "Performance Characteristics of Cement Modified Asphalt Emulsion Mixes", *Proceeding of Association of Asphalt Paving Technologists Proceeding*, pp. 300-319.

[22] Serfass, J., Poirier, J., Henrat, J., and Carbonneau, X. (2004), "Influence of curing on cold mix mechanical performance ", *Journal of Materials and Structures*, Vol. 37, pp 365-368.

[23] Terrel, R. and Wang, C. (1971), "Early curing behaviour of Portland cement modified asphalt emulsion mixtures", *Proceedings of the Association of Asphalt Paving Technologists Proceeding*, pp. 110-131.

[24] Thanaya, I. (2003), "Improving the performance of cold bituminous emulsion

mixtures incorporating waste materials", Ph. D thesis, The University of Leeds.

[25] Thanaya, I., Zoorob, S. and Forth, J. (2009), "A laboratory study on cold-mix, cold-lay emulsion mixtures", *Transport Journal*, Vol. 162, pp. 47-55.

[26] Uemura, T. and Nakamori, Y. (1993), "Stabilization Process of Cement Asphalt Emulsion in Japan", *Proceedings of First World Congress on Emulsions*, Paris.

[27] Dr. K.V.Krishna Reddy, Rutting Resistance of Filler Modified Bituminous Concrete Surfaces. *International Journal of Civil Engineering and Technology* (*IJCIET*), 4(2), 2013, pp.250–257.

[28] Dr. Talal H. Fadhil, Salah S. Jasim, Dr. Kahlil E. Aziz and Ahmed S. Ahmed, Influence of Using White Cement Kiln Dust as a Mineral Filler on Hot Asphalt Concrete Mixture Properties. *International Journal of Civil Engineering and Technology (IJCIET)*, 4(1), 2013, pp.87–96.