



Sperm investment in male meadow voles is affected by the condition of the nearby male conspecifics

Journal:	<i>Behavioral Ecology</i>
Manuscript ID:	BEHECO-2008-0168.R1
Manuscript Type:	Research Article
Keywords:	copulatory behavior, food deprivation, voles, scent marking, chemical signals, sperm competition

³ Corresponding author – aavaughn@memphis.edu

Abstract.

Sperm competition occurs when two or more males copulate with a particular female during the same reproductive cycle, and their sperm compete to fertilize the female's available eggs. One strategy that male voles use to assess the risk and intensity of sperm competition involves responding to the presence of scent marks of conspecific males found near a sexually receptive female. Previously, we have shown that if a male vole copulated with a female while he was in the presence of the odors of another male he increased his sperm investment relative to his investment if another male's odors were not present. The aim of the present study was to test the hypothesis that males assess differences in the relative quality of competing males and adjust their sperm investment accordingly. We did so by allowing males to copulate when they were exposed to the scent mark of a 24-h food-deprived male (low-quality male) or the scent mark of a male that was not food deprived (high-quality male). The data indicate that male meadow voles did not increase their sperm investment during copulation when exposed to the scent marks of a food-deprived male, but did so when they were exposed to the scent marks of males that were not food deprived. The results support the hypothesis that male voles are able to adjust sperm investment when they encounter the scent marks of males that differ in quality.

Key Words: copulatory behavior, food deprivation, voles, scent marking, chemical signals, sperm competition

1
2
3
4
5
6
7
8
9
10
11
12
13
14
15
16
17
18
19
20
21
22
23
24
25
26
27
28
29
30
31
32
33
34
35
36
37
38
39
40
41
42
43
44
45
46
47
48
49
50
51
52
53
54
55
56
57
58
59
60

45 Sperm competition occurs when two or more males copulate with a particular
46 female during the same reproductive cycle, and their sperm compete to fertilize the
47 female's available eggs (Smith 1984; Birkhead and Møller 1998; Birkhead 2000;
48 Simmons 2001). There are more than 95% of mammalian species that show some degree
49 of promiscuity (Kleiman 1977), and sperm competition has been found to be prevalent in
50 mammals (Ginsberg and Huck 1989; Gomendio et al. 1998). The frequent occurrence of
51 sperm competition may have forced males to develop different strategies to reduce the
52 risk of displacement of their own sperm by competing males, and to displace or
53 overcome the sperm of competing males (Huck et al. 1985). One strategy for
54 overcoming the sperm of other males is by adjusting the amount of sperm allocated to the
55 ejaculate (Parker et al. 1996; Williams et al. 2005). Males may increase their sperm
56 investment in response to the risk of sperm competition (Parker et al. 1996) as shown by
57 the bush cricket, *Kawanaphila nartee* (Simmons and Kvarnemo 1997), the house cricket
58 and the decorated cricket, *Acheta domesticus* and *Gryllodes supplicans* (Gage and
59 Barnard 1996), the white butterfly, *Pieris rapae* (Wedell and Cook 1999), the bitterling,
60 *Rhodeus sericeus* (Candolin and Reynolds 2002; Smith et al. 2003), the black goby and
61 sneaker males of the grass goby, *Gobius niger* and *Zosterisessor ophiocephalus* (Pilastro
62 et al. 2002), territorial gobies (Scaggiante et al. 2005), parental bluegill sunfish, *Lepomis*
63 *macrochirus* (Neff et al. 2003), Norway rats, *Rattus norvegicus* (Pound and Gage 2004),
64 and meadow voles, *Microtus pennsylvanicus* (delBarco-Trillo and Ferkin 2004, 2006a).
65 Alternatively, males may not adjust sperm investment as the risk of sperm competition
66 increases as described in a species of cricket, *Gryllus texensis* (Schaus and Sakaluk 2001)

and the quacking frog, *Crinia georgiana* (Byrne 2004). Finally, male house mice, *Mus musculus domesticus* may reduce their sperm investment if the risk of sperm competition increases (Ramm and Stockley 2007).

During the breeding season, male meadow voles occupy large home ranges that encompass the territories of one or more females. Females inhabit mutually exclusive territories (Madison 1980). Male and female meadow voles are promiscuous and most interactions between opposite-sex conspecifics are limited to mating attempts (Madison 1980; Boonstra et al. 1993). Despite the high frequency of encounters between males and females, encounters between same-sex conspecifics, particularly between males, are less frequent (Madison 1980). Male-male agonism is not common (Ferkin and Seamon 1987) and when it occurs males do not establish dominance hierarchies (Ferkin 2007). Thus, male voles do not directly restrict other males from having access to sexually receptive female voles, and therefore the incidence of sperm competition is likely to be high (Dewsbury 1981; Boonstra et al. 1993; Berteaux et al. 1999). Consequently, male voles are likely to have developed physiological, morphological and/or behavioral strategies to confront the normal occurrence of sperm competition (Dewsbury 1981; Boonstra et al. 1993).

One strategy that male voles use to allocate sperm during copulation is to assess the risk and intensity of sperm competition by the presence of scent marks of conspecific males found near a sexually receptive female, which may be a good estimate of the number of males that will copulate with that female (Salo and Dewsbury 1995). Our recent work has supported and expanded this hypothesis by showing that if a male

1
2
3
4
5
6
7
8
9
10
11
12
13
14
15
16
17
18
19
20
21
22
23
24
25
26
27
28
29
30
31
32
33
34
35
36
37
38
39
40
41
42
43
44
45
46
47
48
49
50
51
52
53
54
55
56
57
58
59
60

meadow vole is paired with a female vole and both are exposed to the odor of a male conspecific, the copulating male will increase his sperm investment by over 116% (delBarco-Trillo and Ferkin 2004). A male vole’s sperm investment, however, does not rise as high if he is exposed to the scent marks of several males (delBarco-Trillo and Ferkin 2006a), suggesting that male voles are able to assess differences in the number of potential mates near a receptive female. Interestingly, the male did not alter his sexual behavior (delBarco-Trillo and Ferkin 2004, 2006a-c, 2007) as has been shown in other animals (Stockley and Preston 2004). Given that male meadow voles adjust their sperm investment during mating when exposed to the scent marks of other males, it begs the question as to whether they adjust their sperm investment based on the information contained in the scent marks of competing males. For example, do males adjust their sperm investment if they encounter the scent marks of males that differ in some feature of their quality?

The aim of the present experiment was to determine whether males assess differences in the relative quality of competing males and adjust their sperm investment accordingly. We selected males that were not food deprived and males that were food deprived as odor donors to represent differences in their relative quality and resultant risk of sperm competition. Recent work has reported that food-deprived male voles may be of “lower quality” relative to males that were not food deprived (Pierce and Ferkin 2005). First, food-deprived males produced odors that were less attractive to sexually receptive females than those of males that were not food deprived. Next, food-deprived males spent less time than males that were not food deprived investigating the odors of

receptive females. Lastly, food-deprived males engaged in coitus fewer times than males that were not food deprived when paired with a sexually receptive female conspecific (Pierce and Ferkin 2005; Pierce et al. 2005). Thus, males that are food deprived may produce odors or scent marks that are associated with a decreased risk of sperm competition, whereas odors or scent marks from males that were not food deprived may represent a risk of sperm competition. If so, a prediction of the hypothesis is that a copulating male will increase his sperm investment if he encounters the scent mark of a male conspecific that was not food deprived for 24 h, but will not increase his sperm investment if he encounters the scent mark of a male that was food deprived for 24 h. Such a finding would suggest that males are able to adjust their sperm investment when they encounter males that represent different risks of sperm competition.

Methods

Animals

The meadow voles used in this study were offspring of field-caught animals, all of which were born and raised at The University of Memphis in a room that was controlled for temperature and on a 14:10 hour light-dark cycle to simulate day length during breeding season. Meadow voles are weaned at 19 days of age and kept with littermates until they are 34 days old. They are then housed singly in clear polycarbonate cages (27 x 16.5 x 12.5 cm). Cages contain hardwood shaving as bedding and cotton for nesting material. Food and water are provided *ad libitum* (except for odor donors in the food-deprived condition, as explained below).

1
2
3
4
5
6
7
8
9
10
11
12
13
14
15
16
17
18
19
20
21
22
23
24
25
26
27
28
29
30
31
32
33
34
35
36
37
38
39
40
41
42
43
44
45
46
47
48
49
50
51
52
53
54
55
56
57
58
59
60

Treatment Groups

Thirty-six male and 36 female meadow voles were used in this study, with 12 different males and 12 different females used in each sperm competition treatment group. This resulted in 36 pairs of voles being used in the experiment. Adult male meadow voles copulated with sexually receptive females in one of three groups that only differed in the type of scent mark the copulating male was exposed to during the trial. In one group (n = 12 male-female pairs), we paired a female and a male vole who mated in the presence of no scent marks from a conspecific male; this group represented the control condition (CONTROL). In the control condition water was used instead of a scent mark. In the second group (n = 12 male-female pairs), we paired a male and female in the presence of the scent mark of a male that was food deprived for 24 h (FD-M). As mentioned earlier, this group represents the scent marks of males considered to be of lower quality relative to the copulating male. In the third group (n = 12 male-female pairs), we paired a female and male vole in the presence of the scent mark of a male that was not food deprived for 24 h; this male scent donor had continuous access to food (1M). This group is similar to that described in delBarco-Trillo and Ferkin (2004, 2006a) in that it represents the scent marks of males considered to be of similar quality to the copulating male.

Testing Procedure

We used control (fresh water) and fresh male scent marks for each male-female pairing using methods detailed elsewhere (Ferkin et al. 1999; Pierce et al. 2005). Briefly,

1
2
3
4
5 155 in the control condition fresh distilled water was placed on a sterile cotton applicator and
6
7 156 rubbed for five seconds on the center portion of a clean glass microscope slide (7.5 cm x
8
9
10 157 2.5 cm). In the food-deprived (FD-M) and non-food-deprived conditions (1M), the
11
12 158 anogenital area of the male scent donor was rubbed against the center portion of a clean
13
14 159 glass slide for five seconds. The resulting scent marks from the male donors and the
15
16
17 160 water mark were roughly the same size, approximately 1.2 cm x 0.3 cm (l x w). We used
18
19 161 a single slide for each pairing. A different male's scent mark was used in each trial and
20
21 162 each donor was only used once (n = 12 FD-M donors and n = 12 1M donors). None of
22
23 163 the male scent donors were familiar or related to the copulating male. However, all male
24
25 164 scent donors and copulating males were similar in age (between 6-9 mo old), weight
26
27 165 (within 8 g), and sexual experience (having previously sired a litter).

28
29
30
31 166 Immediately after the scent mark slide was prepared, we placed a female vole
32
33 167 into the testing cage (37 x 21 x 15 cm). The female voles were injected with 0.05 mg of
34
35 168 estradiol 60 h prior to pairing to increase the chance that the females would be receptive
36
37 169 and mate (delBarco-Trillo and Ferkin 2004). Five minutes after the female was placed in
38
39 170 the cage, we placed a glass slide containing a scent mark of a male donor or the control
40
41 171 into the cage. The slide was suspended 2 cm above the substrate by a clean metal clip
42
43 172 and hook. Five minutes after the slide was placed into the cage, we placed the subject
44
45 173 male into the cage. We allowed these males to mate until sexual satiety, which is 30 min
46
47 174 without any intromission (Gray and Dewsbury 1975; delBarco-Trillo and Ferkin 2004).
48
49
50

51
52 175 We recorded copulatory behavior of voles using methods similar to those detailed
53
54 176 elsewhere (delBarco-Trillo and Ferkin 2004). Briefly, copulatory behavior of voles was
55
56
57
58
59
60

1
2
3
4
5
6
7
8
9
10
11
12
13
14
15
16
17
18
19
20
21
22
23
24
25
26
27
28
29
30
31
32
33
34
35
36
37
38
39
40
41
42
43
44
45
46
47
48
49
50
51
52
53
54
55
56
57
58
59
60

177 recorded using a video-camcorder connected to a VCR recorder. We later scored the
178 tapes to determine the total number of ejaculations, the latency to first ejaculation, and
179 the mean ejaculation interval. The latency to first ejaculation was the amount of time
180 (seconds) from the start of the trial to the first ejaculation. The mean ejaculation interval
181 was the average amount of time (seconds) between each ejaculation. The methods for
182 scoring these two variables are similar, but not exactly the same as was seen in an earlier
183 paper examining copulatory behavior in meadow voles (delBarco-Trillo and Ferkin
184 2007). The scorers of the videotapes were blind to the treatment group of the voles.

185 Immediately after the male reached sexual satiety, he was removed from the cage
186 and returned to his home cage, the glass slide was discarded, and the female was removed
187 from the cage and euthanized using an overdose of Isoflurane vapors. The female
188 reproductive tract was removed, opened and all the semen diluted in 25 ml of distilled
189 water as detailed in delBarco-Trillo and Ferkin (2004, 2006a). The solution was gently
190 homogenized. Four sperm counts were conducted using an improved Neubauer
191 hemocytometer. The average of the four sperm counts was used to estimate the total
192 number of sperm ejaculated by the male or his sperm investment (delBarco-Trillo and
193 Ferkin 2004, 2006a). The sperm counter was blind to the treatment group being tested.

194
195 *Statistical analyses*

196 The experimental design of this study is more similar to that of delBarco-Trillo
197 and Ferkin (2006a) than it is to the earlier delBarco-Trillo and Ferkin study (2004) in that
198 we do not use a “within-animal” design in the current study. This was due to difficulty of

199 obtaining three successful trials with the same male. Generally, not using a within-
200 animal design may be a problem in this type of study if there is much unexplained
201 variation among males (Pound and Gage 2004). However, previous work has shown that
202 much of the variation in sperm investment of male voles is explained by male body size
203 (delBarco-Trillo and Ferkin 2004) and therefore may be controlled by incorporating male
204 body size in the statistical analyses as a covariate.

205 It has been previously reported that sperm investment is significantly correlated
206 with male body weight (delBarco-Trillo and Ferkin 2004). Therefore, we used an
207 ANCOVA to control for the effect of male body weight on sperm investment (delBarco-
208 Trillo and Ferkin 2006a). The grouping variable was treatment group (CONTROL, 1M,
209 and FD-M), and the covariate was male body weight. Before running the ANCOVA, we
210 tested whether the assumption of homogeneity of regression was met using a
211 Kolmogorov-Smirnov test. Levene's homogeneity of variance test was used to test the
212 assumption of homoscedasticity. We used ANCOVA, the covariate being male body
213 weight, with a Fisher's least significant difference adjustment for the pairwise
214 comparison (delBarco-Trillo and Ferkin 2006a). Statistical analyses were performed
215 using SPSS 16 for Windows. Differences were considered significant at $p < 0.05$. We
216 also used one-way analysis of variance (ANOVAs) to determine whether males in the
217 different treatment groups had different numbers of ejaculations, latencies to first
218 ejaculation, and mean ejaculation intervals. The independent variable was treatment
219 group (CONTROL, 1M, and FD-M). The dependent variable was the number of
220 ejaculations, latency to first ejaculation, or the mean ejaculation interval.

221

222

Results

223

224

225

226

227

228

229

230

231

232

233

234

235

236

237

238

239

240

241

242

We found significant differences in sperm investment between the three groups (ANCOVA: $F_{2,32} = 6.213$, $p = 0.005$; Fig.1). Sperm investment was lowest in the CONTROL group, which was statistically similar to the FD-M group ($F_{1,32} = 0.028$, $p = 0.868$). The highest sperm investment was in the 1M group (Fig. 1). A significant difference was found between the CONTROL and 1M groups, with the 1M males having a significantly higher sperm investment ($F_{1,32} = 9.79$, $p = 0.005$). There was also a significant difference between the FD-M and 1M group, with the 1M males again investing more sperm ($F_{1,32} = 5.827$, $p = 0.025$). Although we controlled for body size of males, a subsequent analysis revealed that it did not affect sperm investment in male voles. The ANOVA results also showed a difference between the three groups $F_{2,33} = 5.984$, $p = 0.006$. The Tukey post-hocs also showed a similar result, there was a significant difference between the CONTROL and the 1M group and also between the 1M group and the FD-M group (both comparisons, $p < 0.05$).

We found that different risks of sperm competition did not affect aspects of the copulatory behavior of male voles. There was not a significant difference among the three different treatment groups in the number of ejaculations (6.03 ± 0.36 ejaculations; $F_{2,33} = 0.771$, $p = 0.471$; Fig. 2a), latency to first ejaculation (1704.7 ± 453.1 s; $F_{2,33} = 1.095$, $p = 0.347$; Fig. 2b), and mean ejaculation interval (979.6 ± 100.9 s; $F_{2,33} = 0.238$, $p = 0.790$; Fig. 2c). Typically, male and female voles completed their mating bouts within 40 min-3.5 h of being paired.

243

244

Discussion

245 Differences in male quality were established by selecting male voles that were not
246 food deprived or that were food deprived for 24 h prior to testing. Previous work has
247 shown that food-deprived male voles may be of “lower quality” relative to males that
248 were not food deprived. Briefly, male voles that were food deprived for 24 h produced
249 odors that were less attractive to females, spent less time investigating the odors of
250 receptive females, and were less likely to copulate than males that were not food deprived
251 (Pierce et al. 2005). Our results show that males are able to adjust their sperm investment
252 when they encounter the scent marks of males that were not food deprived for 24 h but do
253 not increase their sperm investment during copulation when they are exposed to the scent
254 mark of a male that was food deprived for 24 h. Indeed, sperm investment was similar in
255 the presence of the scent mark of a food-deprived male and in the absence of any scent
256 marks from male conspecifics. These findings suggest that food-deprived males may
257 represent a reduced risk of sperm competition relative to males that were not food
258 deprived. Our results are consistent with those of previous studies showing that sperm
259 investment of a copulating male mammal will increase if he encounters the scent marks
260 of a conspecific male of similar relative quality, which represents a stronger risk of
261 sperm competition (delBarco-Trillo and Ferkin 2004, 2006a; Pound and Gage 2004).
262 Males also increase their sperm investment when the risk of sperm competition is high as
263 seen in the white butterfly (Wedell and Cook 1999), the house cricket and the decorated
264 cricket (Gage and Barnard 1996), and the black goby and sneaker males of the grass goby

1
2
3
4
5
6
7
8
9
10
11
12
13
14
15
16
17
18
19
20
21
22
23
24
25
26
27
28
29
30
31
32
33
34
35
36
37
38
39
40
41
42
43
44
45
46
47
48
49
50
51
52
53
54
55
56
57
58
59
60

265 (Pilastro et al. 2002). More importantly, our study extends the hypothesis that male
266 mammals can assess the risk and intensity of sperm competition (delBarco-Trillo and
267 Ferkin 2004, 2006a; Pound and Gage 2004) by showing that male mammals can assess
268 the relative quality of nearby males and use the information found in their scent marks to
269 adjust their own sperm investment.

270 Our present findings and those from previous studies demonstrate that male voles
271 can allocate different amounts of sperm when they encounter males that represent
272 different relative risks of sperm competition (this study; delBarco-Trillo and Ferkin 2004,
273 2006a). The ability to adjust sperm investment depending on both the relative risk of
274 sperm competition and the intensity of sperm competition may be a strategy employed by
275 males to use sperm prudently (Parker 1970; Dewsbury 1982; Dewsbury and Sawrey
276 1984; Parker et al. 1996). If there are multiple competitors, then the likelihood of siring
277 the offspring of a particular female will decrease. The ability to adjust sperm investment
278 may be an advantage to individuals in species characterized by a promiscuous mating
279 system (Birkhead 2000), a social system where male mammals visit the territories of
280 females that likely contain the scent marks of males that are able to represent different
281 relative risks of sperm competition (Madison 1980; Boonstra et al. 1993; Ferkin and
282 Pierce 2007), a high incidence of sperm competition (Dewsbury and Sawrey 1984;
283 Gomendio et al. 1998; Berteaux et al. 1999), and an environment containing variable
284 food availability (Getz et al. 2001). It is worth mentioning that multiple mating may
285 occur in other species of voles, including those species that have mating systems
286 characterized by either polygyny or monogamy (Wolff and Dunlap 2002; Klemme et al.

2006). It would be interesting to know if males in these species make similar sperm allocation adjustments when they encounter the scent marks of conspecific males.

Male meadow voles did not adjust aspects of their copulatory behavior when they were exposed to males that represent different risks of sperm competition. This result is interesting because males in many other species do adjust copulatory behaviors according to risk of sperm competition. Much evidence suggests that when faced with a high risk of sperm competition males alter their copulatory behavior in such a way as to increase the likelihood that they will fertilize the female's eggs (Stockley and Preston 2004). In rats it has been found that increasing the intromission length leads to more vaginal stimulation of the female (Adler and Toner 1986). It may also cause a reduction in female receptivity, which may reduce the future risk of a male competitor mating with that particular female (Hardy and DeBold 1972; Stockley and Preston 2004). Roof rats, *Rattus rattus*, and montane voles, *Microtus montanus*, have been found to decrease the latency to copulate when there is a perceived risk of sperm competition (Shapiro and Dewsbury 1986; Estep 1988). In contrast, our results showed that for male meadow voles the number of ejaculations, the latency to first ejaculation, and the mean ejaculation interval did not differ significantly across treatment conditions. Similar results have also been reported in other experiments on meadow voles, showing that males exposed to different risks and intensities of sperm competition do not alter their copulatory behavior (delBarco-Trillo and Ferkin 2004, 2006a, 2007). For male meadow voles, it appears that the number of ejaculations and other aspects of copulatory behavior in a mating bout may be somewhat fixed. The lack of change in the copulatory behavior of male voles in the

1
2
3
4
5
6
7
8
9
10
11
12
13
14
15
16
17
18
19
20
21
22
23
24
25
26
27
28
29
30
31
32
33
34
35
36
37
38
39
40
41
42
43
44
45
46
47
48
49
50
51
52
53
54
55
56
57
58
59
60

309 face of different risks of sperm competition may provide males with benefits that
310 outweigh the costs. Male and female meadow voles are promiscuous and can mate with
311 multiple partners during a breeding event (Boonstra et al. 1993; Berteaux et al. 1999). To
312 increase the likelihood of reproductive success, males must provide females, which are
313 induced ovulators (Milligan 1982), with sufficient vaginal stimulation during coitus to
314 ensure she ovulates and he must provide sufficient sperm to increase his chances of
315 getting the female pregnant (Gray and Dewsbury 1975; Seabloom 1985; Bakker and
316 Baum 2000). If there are too few intromissions and ejaculations, the female may not
317 ovulate and become pregnant. If the number of intromissions and subsequent
318 ejaculations are sufficient to allow a female to become pregnant, males may not need to
319 increase the number of ejaculations they have with a particular female, especially if by
320 doing so, he reduces the likelihood that he can impregnate additional females. As seems
321 to be the case for meadow voles, a better strategy than modifying the number of
322 ejaculations that males have during a copulatory bout with a female may be to adjust the
323 number of sperm per ejaculation. This adjustment of sperm investment, especially during
324 the first ejaculations, may account for the uncertainty of whether a male meadow vole
325 will be able to complete a full mating bout with a given female (delBarco-Trillo and
326 Ferkin 2006a, c, 2007).

Acknowledgements

We thank Dr. Jeremy Field and the two anonymous reviewers for their comments.

This work was supported by National Science Foundation Grant IOB 04553 and National Institutes of Health Grant HDO 49525 to M.H.F. This research adhered to the Animal Behavior Society Guidelines for the Use of Animals in Research. All procedures involving voles were approved by the Institutional Animal Care and Use Committee of The University of Memphis.

1
2
3
4
5
6
7
8
9
10
11
12
13
14
15
16
17
18
19
20
21
22
23
24
25
26
27
28
29
30
31
32
33
34
35
36
37
38
39
40
41
42
43
44
45
46
47
48
49
50
51
52
53
54
55
56
57
58
59
60

REFERENCES

Adler NT, Toner JP., Jr. 1986. The effects of copulatory behavior on sperm transport and fertility in rats. *Ann NY Acad Sci.* 474:21–32.

Bakker J, Baum MJ. 2000. Neuroendocrine regulation of GnRH release in induced ovulators. *Front Neuroendocrinol.* 21:220-262.

Berteaux D, Bety J, Rengifo E, Bergeron J. 1999. Multiple paternity in meadow voles (*Microtus pennsylvanicus*): investigating the role of the female. *Behav Ecol Sociobiol.* 45:283-291.

Birkhead T. 2000. Promiscuity: an evolutionary history of sperm competition. Cambridge: Harvard University Press.

Birkhead TR, Møller AP. 1998. Sperm competition and sexual selection. San Diego, CA: Academic Press.

Boonstra R, Xia X, Pavone L. 1993. Mating system of the meadow vole, *Microtus pennsylvanicus*. *Behav Ecol.* 4:83-89.

Byrne PG. 2004. Male sperm expenditure under sperm competition risk and intensity in quacking frogs. *Behav Ecol.* 15:857-863.

Candolin U, Reynolds JD. 2002. Adjustments of ejaculation rates in response to risk of sperm competition in a fish, the bitterling (*Rhodeus sericeus*). *Proc R Soc Lond B.* 269:1549-1553.

delBarco-Trillo J, Ferkin MH. 2004. Male mammals respond to a risk of sperm competition conveyed by odours of conspecific males. *Nature.* 431:446-449.

- delBarco-Trillo J, Ferkin MH. 2006a. Male meadow voles respond differently to risk and intensity of sperm competition. *Behav Ecol.* 17:581-585.
- delBarco-Trillo J, Ferkin MH. 2006b. Similarities between female meadow voles mating during post-partum oestrus and raising two concurrent litters and females raising only one litter. *Reprod Fertil Dev.* 18:751-756.
- delBarco-Trillo J, Ferkin MH. 2006c. Female meadow voles, *Microtus pennsylvanicus*, cause their mates to ejaculate outside their reproductive tract. *Behaviour.* 143:1425-1437.
- delBarco-Trillo J, Ferkin MH. 2007. Risk of sperm competition does not influence copulatory behavior in the promiscuous meadow vole (*Microtus pennsylvanicus*). *J Ethol.* 25:139-145.
- Dewsbury DA. 1981. An exercise in the prediction of monogamy in the field from laboratory data on 42 species of muroid rodents. *The Biologist.* 63:138-162.
- Dewsbury DA. 1982. Ejaculate cost and male choice. *Am Nat* 119:601-610.
- Dewsbury DA, Sawrey DK. 1984. Male capacity as related to sperm production, pregnancy initiation, and sperm competition in deer mice (*Peromyscus maniculatus*). *Behav Ecol Sociobiol.* 16:37-47.
- Estep DQ. 1988. Copulations by other males shorten the post-ejaculatory intervals of pairs of roof rats, *Rattus rattus*. *Anim Behav.* 36: 299–300.
- Ferkin MH. 2007. Effects of previous interactions and sex on over-marking in meadow voles. *Behaviour.* 144:1297-1313.

1
2
3
4
5
6
7
8
9
10
11
12
13
14
15
16
17
18
19
20
21
22
23
24
25
26
27
28
29
30
31
32
33
34
35
36
37
38
39
40
41
42
43
44
45
46
47
48
49
50
51
52
53
54
55
56
57
58
59
60

391 Ferkin MH, Pierce AP. 2007. Perspectives on over-marking: is it good to be on top? J
392 Ethol. 25:107-116.

393 Ferkin MH, Seamon JO. 1987. Odor preference and social behavior in meadow voles,
394 *Microtus pennsylvanicus*: seasonal differences. Can J Zool. 65: 2931–2937.

395 Ferkin MH, Dunsavage J, Johnston RE. 1999. What kind of information do meadow
396 voles, *Microtus pennsylvanicus*, use to distinguish between the top and bottom
397 scent of an over-mark? J Comp Psychol. 113:43-51.

398 Gage AR, Barnard CJ. 1996. Male crickets increase sperm number in relation to
399 competition and female size. Behav Ecol and Sociobiol. 38:349-353.

400 Getz LL, Hofmann JE, McGuire B, Dolan TW., III. 2001. Twenty-five years of
401 population fluctuations of *Microtus ochrogaster* and *M. pennsylvanicus* in three
402 habitats in east-central Illinois. J Mammal. 82:22-34.

403 Ginsberg JR, Huck UW. 1989. Sperm competition in mammals. Trends Ecol Evol 4:74-
404 79.

405 Gomendio M, Harcourt AH, Roldan ERS. 1998. Sperm competition in mammals. In:
406 Birkhead TR, Møller AP, editors. Sperm competition and sexual selection.
407 London: Academic Press. p. 667-751.

408 Gray GD, Dewsbury DA. 1975. A quantitative description of the copulatory behaviour of
409 meadow voles (*Microtus pennsylvanicus*). Anim Behav. 23:261- 267.

410 Hardy DF, DeBold JF. 1972. Effects of coital stimulation upon behavior of the female
411 rat. J Comp Physiol Psychol. 78:400-408.

- 412 Huck UW, Quinn RP, Lisk RD. 1985. Determinants of mating success in the golden
413 hamster (*Mesocricetus auratus*) IV. Sperm competition. Behav Ecol Sociobiol.
414 17:239-252.
- 415 Kleiman DG. 1977. Monogamy in mammals. Q Rev Biol 52:39-69.
- 416 Klemme I, Eccard JA, Ylönen H. 2006. Do female bank voles (*Clethrionomys glareolus*)
417 mate multiply to improve on previous mates? Behav Ecol Sociobiol. 60:415-421.
- 418 Madison DM. 1980. An integrated view of the social biology of *Microtus*
419 *pennsylvanicus*. The Biologist. 62:20-33.
- 420 Milligan SR. 1982. Induced ovulation in mammals. In: Finn CA, editor. Oxford Reviews
421 of Reproductive Biology. Vol. 4. London: Clarendon Press. p. 1-46.
- 422 Neff BD, Peng F, Gross MR. 2003. Sperm investment and alternative mating tactics in
423 bluegill sunfish (*Lepomis macrochirus*). Behav Ecol. 14:634-641.
- 424 Parker GA. 1970. Sperm competition and its evolutionary consequences in insects. Biol
425 Rev. 45:525-567.
- 426 Parker GA, Ball MA, Stockley P, Gage MJG. 1996. Sperm competition games:
427 individual assessment of sperm competition intensity by group spawners. Proc R
428 Soc Lond B. 263:1291-1297.
- 429 Pierce AA, Ferkin MH. 2005. Re-feeding and restoration of odor attractivity, odor
430 preferences, and sexual receptivity in food-deprived female meadow voles.
431 Physiol Behav. 84:553-561.
- 432 Pierce AA, Ferkin MH, Williams TK. 2005. Food-deprivation-induced changes in sexual
433 behavior of meadow voles, *Microtus pennsylvanicus*. Anim Behav 70:339-348.

1
2
3
4
5
6
7
8
9
10
11
12
13
14
15
16
17
18
19
20
21
22
23
24
25
26
27
28
29
30
31
32
33
34
35
36
37
38
39
40
41
42
43
44
45
46
47
48
49
50
51
52
53
54
55
56
57
58
59
60

434 Pilastro A, Scaggiante M, Rasotto M. 2002. Individual adjustment of sperm expenditure
435 accords with sperm competition theory. PNAS. 99:9913-9915.

436 Pound N, Gage MJG. 2004. Prudent sperm allocation in Norway rats, *Rattus norvegicus*:
437 a mammalian model of adaptive ejaculate adjustment. Anim Behav. 68:819-823.

438 Ramm SA, Stockley P. 2007. Ejaculate allocation under varying sperm competition risk
439 in the house mouse, *Mus musculus domesticus*. Behav Ecol. 18:491-495.

440 Salo AL, Dewsbury DA. 1995. Three experiments on mate choice in meadow voles
441 (*Microtus pennsylvanicus*). J Comp Psychol. 109:42-46.

442 Scaggiante M, Raostto MB, Romualdi C & Pilastro A. 2005. Territorial male gobies
443 respond aggressively to sneakers but do not adjust their sperm expenditure. Behav
444 Ecol. 16:1001-1007.

445 Schaus JM, Sakaluk SK. 2001. Ejaculate expenditures of male crickets in response to
446 varying risk and intensity of sperm competition: not all species play games.
447 Behav Ecol. 12:740-745.

448 Seabloom RW. 1985. Endocrinology. In: Tamarin RH, editor. Biology of New World
449 *Microtus*. Special Publication No.8. Lawrence: The American Society of
450 Mammalogists. p. 685-724.

451 Shapiro LE, Dewsbury DA. 1986. Male dominance, female choice and male copulatory
452 behavior in two species of voles (*Microtus ochrogaster* and *Microtus montanus*).
453 Behav Ecol Sociobiol. 18:267-274.

454 Simmons LW. 2001. Sperm competition and its evolutionary consequences in the insects.
455 Princeton: Princeton University Press.

- 1
2
3
4
5 456 Simmons LW, Kvarnemo C. 1997. Ejaculate expenditure by male bushcrickets decreases
6
7 457 with sperm competition intensity. Proc R Soc Lond B. 264:1203-1208.
8
9
10 458 Smith RL. 1984. Sperm competition and the evolution of animal mating systems.
11
12 459 Orlando: Academic Press.
13
14 460 Smith C, Reichard M, Jurajda P. 2003. Assessment of sperm competition by European
15
16 461 bitterling, *Rhodeus sericeus*. Behav Ecol Sociobiol. 53:206-213.
17
18
19 462 Stockley P, Preston BT. 2004. Sperm competition and diversity in rodent copulatory
20
21 463 behaviour. J Evol Biol. 17:1048-1057.
22
23
24 464 Wedell N, Cook PA. 1999. Butterflies tailor their ejaculate in response to sperm
25
26 465 competition risk and intensity. Proc R Soc Lond B. 266:1033-1039.
27
28
29 466 Williams PD, Day T, Cameron E. 2005. The evolution of sperm-allocation strategies and
30
31 467 the degree of sperm competition. Evolution. 59:492-499.
32
33
34 468 Wolff JO, Dunlap AS. 2002. Multi-male mating, probability of conception, and litter size
35
36 469 in the prairie voles (*Microtus ochrogaster*). Behav Processes. 58:105-110.
37
38 470
39
40
41
42
43
44
45
46
47
48
49
50
51
52
53
54
55
56
57
58
59
60

1
2
3
4
5
6
7
8
9
10
11
12
13
14
15
16
17
18
19
20
21
22
23
24
25
26
27
28
29
30
31
32
33
34
35
36
37
38
39
40
41
42
43
44
45
46
47
48
49
50
51
52
53
54
55
56
57
58
59
60

For Review Only

For Review Only

1
2
3
4
5
6
7
8
9
10
11
12
13
14
15
16
17
18
19
20
21
22
23
24
25
26
27
28
29
30
31
32
33
34
35
36
37
38
39
40
41
42
43
44
45
46
47
48
49
50
51
52
53
54
55
56
57
58
59
60

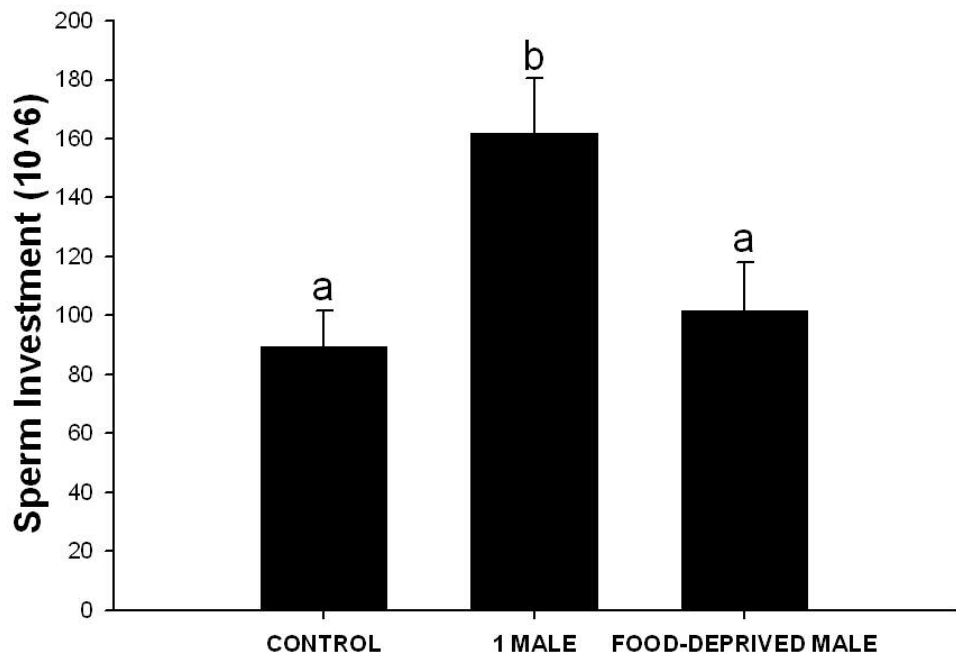
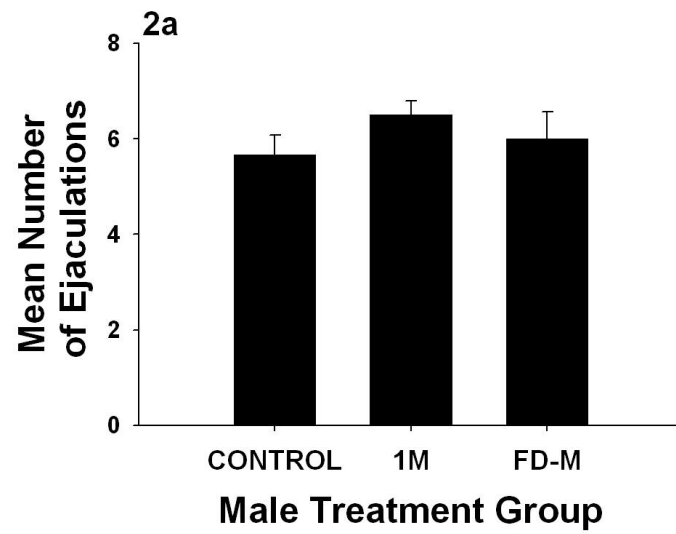
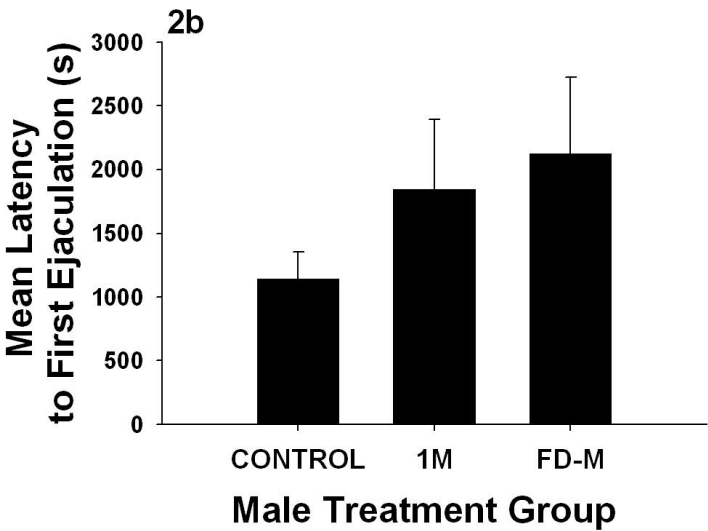


Figure 1. The mean + SEM sperm investment of copulating males exposed to a clean glass slide (control), a glass slide containing the scent mark of an unrelated, unfamiliar male conspecific (1M), and a glass slide containing the scent mark of an unrelated, unfamiliar male conspecific that was food deprived for 24 h (FD-M). Histograms capped with different letters are significantly different at $p < 0.05$.
151x112mm (150 x 150 DPI)



215x279mm (150 x 150 DPI)



215x279mm (150 x 150 DPI)

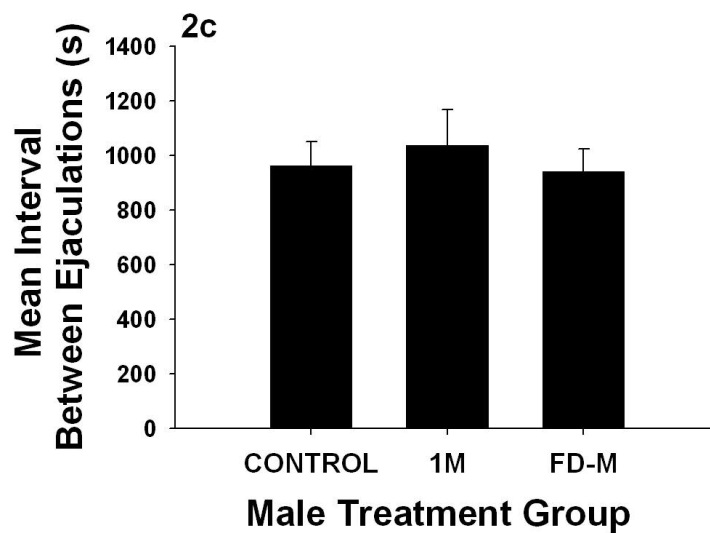


Figure 2. The mean + SEM number of (a) ejaculations by males, (b) latency (seconds) to first ejaculation, and (c) mean interval (seconds) between ejaculations by males exposed to a clean glass slide (control), a glass slide containing the scent mark of an unrelated, unfamiliar male conspecific (1M), and a glass slide containing the scent mark of an unrelated, unfamiliar male conspecific that was food deprived for 24 h (FD-M). There were no significant differences between the groups of males.

215x279mm (150 x 150 DPI)

Sperm investment in male meadow voles is affected by the condition of the nearby male conspecifics.

Ashlee A. Vaughn; Javier delBarco-Trillo; Michael H. Ferkin

Male mammals may use different tactics to increase the likelihood that their sperm fertilizes a female's eggs. Male meadow voles increase the amount of sperm in the ejaculate when they encounter the scent marks of other male voles near a receptive female. If they encounter no scent marks of other males, they do not increase the amount of sperm in their ejaculate. The aim of the present study was to test the hypothesis that males assess differences in the quality of males that deposit scent marks near receptive females and alter their sperm investment accordingly. That is, increase sperm investment if the other male is viewed as being of high quality and not to do so if the other male is viewed as being of low quality. We tested the hypothesis by measuring the amount of sperm in the ejaculate of males that mated with a female that was next to the scent marks of a male that was food deprived for 24 h (low quality male), next to the scent marks of a male that was not food deprived (high-quality male), or next to water marks. Male voles did not increase their sperm investment during copulation when exposed to the scent marks of a food-deprived male or water marks, but did so when they were exposed to the scent marks of males that were not food deprived. Male voles are able to adjust sperm investment when they encounter the scent marks of males that differ in quality.